

# Summary of fund objective

The Fund aims to achieve a positive total return over a market cycle with a moderate correlation to traditional emerging market debt indices. The fund seeks to achieve its objective through an unconstrained allocation, primarily to emerging market debt and currencies, with a risk management overlay. For the full objectives and investment policy please consult the current prospectus.

## **Key facts**







Wim Vandenhoeck Managed fund since September 2020

**Share class launch** 07 December 2016

Original fund launch 07 December 2016

Legal status

Luxembourg SICAV with UCITS status

Share class currency

EUR

Share class type Income

Fund size

USD 38.78 mn

Bloomberg code

IEMFAEH LX

ISIN code

LU1502201061
Settlement date

Trado Dato + 3 Dave

Trade Date + 3 Days

Morningstar Rating™ ★★★

Risk Indicator <sup>1</sup>

Lower risk Higher risk

1 2 3 4 5 6 7

# Invesco Emerging Market Flexible Bond Fund

A (EUR Hgd)-AD Shares

31 March 2024

This marketing communication is for Professional investors in Continental European countries as defined in the important information section, and Dubai. Investors should read the legal documents prior to investing. This document may also be used by financial intermediaries in the United States as defined in the important information section.

#### Investment risks

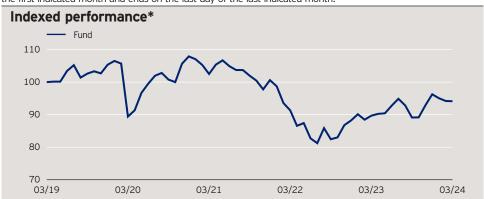
For complete information on risks, refer to the legal documents. The value of investments and any income will fluctuate (this may partly be the result of exchange rate fluctuations) and investors may not get back the full amount invested. The fund may invest directly in Russia, which can involve significant risks to capital. Debt instruments are exposed to credit risk which is the ability of the borrower to repay the interest and capital on the redemption date. Changes in interest rates will result in fluctuations in the value of the fund. The fund uses derivatives (complex instruments) for investment purposes, which may result in the fund being significantly leveraged and may result in large fluctuations in the value of the fund. The Fund may invest in a dynamic way across assets/asset classes, which may result in periodic changes in the risk profile, underperformance and/or higher transaction costs. The fund may invest in distressed securities which carry a significant risk of capital loss. As a large portion of the fund is invested in less developed countries, you should be prepared to accept significantly large fluctuations in the value of the fund. The fund may invest in certain securities listed in China which can involve significant regulatory constraints that may affect the liquidity and/or the investment performance of the fund. The fund invests in a limited number of holdings and is less diversified. This may result in large fluctuations in the value of the fund. Investments in debt instruments which are of lower credit quality may result in large fluctuations in the value of the fund.

## Fund Strategy

in %

The fund is a benchmark aware, blended total return emerging market debt strategy with a fully integrated ESG framework. The fund invests in a combination of hard currency and local currency emerging markets debt, including sovereign, quasi-sovereign and corporate debt instruments, with an opportunity set across interest rates, foreign exchange, and credit. The strategy's investment horizon is typically 9 to 18 months as the fund manager believes that, while the macroeconomic base case changes slowly, market pricing changes more rapidly, providing opportunities to take advantage of shifting risk premia and extract alpha.

Past performance does not predict future returns. The performance period shown here starts on the last day of the first indicated month and ends on the last day of the last indicated month.



Cumulative performance*						
in %	YTD	YTQ	1 month	1 year	3 years	5 years
Fund	-2.21	-2.21	-0.08	4.95	-8.17	-5.87
Calendar year	performance*					

in %			2019		2020	2	021	202	2	2023
Fund			8.61		2.42	-6	.75	-12.3	1	9.10
Standardised rolling 12 month performance*										
	03.14	03.15	03.16	03.17	03.18	03.19	03.20	03.21	03.22	03.23

03.19

03.20

03.21

03.22

03.23

03.24

Fund
- 0.00 -0.05 -8.03 -10.59 14.64 -10.91 -1.79 4.95
The performance data shown does not take account of the commissions and costs incurred on the issue and redemption of units. Returns may increase or decrease as a result of currency fluctuations. The investment concerns the acquisition of units in an actively managed fund and not in a given underlying asset.

03.18

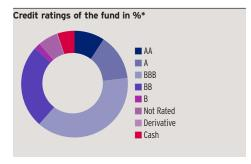
03.15

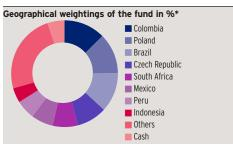
03.16

03.17

# Invesco Emerging Market Flexible Bond Fund

# A (EUR Hgd)-AD Shares 31 March 2024





# NAV and fees **Current NAV** EUR 6.06 12 month price high EUR 6.63 (28/12/2023) 12 month price low EUR 6.01 (09/10/2023) Minimum investment <sup>2</sup> EUR 1,000 **Entry charge** Up to 5.00% Annual management fee 1.25% Ongoing charges 3 1.60%

Credit ratings*	
(average rating: BBB)	
	in %
AA	9.2
A	14.0
BBB	38.3
BB	25.3
В	1.8
Not Rated	6.0
Derivative	0.2
Cash	5.2

<b>Duration distributio</b> (average duration: 4.0) in %	n*
0-1 year	-18.6
1-3 years	51.0
3-5 years	34.2
5-7 years	19.2
7-10 years	11.8
10-20 years	2.3

Sector weightings*			
-	in %		
Financials	3.8		
Consumer Discretionary	3.7		
Materials	3.7		
Consumer Staples	3.2		
Industrials	2.6		
Utilities	1.9		
Energy	1.0		
Information Technology	0.8		
Others	74.1		
Cash	5.2		

Geographical weightings*		
	in %	
Colombia	12.5	
Poland	12.3	
Brazil	12.0	
Czech Republic	9.2	
South Africa	7.6	
Mexico	6.7	
Peru	5.8	
Indonesia	4.5	
Others	24.2	
Cash	5.2	

Maturity distribution*		
in %		
0-1 years	22.9	
1-5 years	47.6	
5-10 years	16.2	
10-15 years	7.1	
15-20 years	2.9	
20-25 years	0.0	
25+ years	3.3	

# Invesco Emerging Market Flexible Bond Fund

A (EUR Hgd)-AD Shares

31 March 2024

### **Important Information**

<sup>1</sup>The Risk Indicator is subject to change and is correct based on the data available at the time of publication.

<sup>2</sup>The minimum investment amounts are: USD 1,500 / EUR 1,000 / GBP 1,000 / CHF 1,500 / SEK 10,000. Please contact us or refer to the most up to date Prospectus for details of minimum investment amounts in other currencies.

<sup>3</sup>The Ongoing Charges figure includes the annual management fee and other administrative or operating costs. It is a percentage of the value of your investment per year. This is an estimate based on actual costs over the last year. It excludes portfolio transaction costs except in the case of an entry or exit charge paid by the Fund when buying or selling shares/units in another fund.

This marketing communication is exclusively for use by Professional investors in Continental Europe and Dubai. This communication may also be used by financial intermediaries in the United States as defined below. It is not intended for and should not be distributed to the public. For the purpose of the distribution of this document, Continental Europe is defined as Austria, Belgium, Switzerland, Germany, Spain, Finland, France, Italy, Luxembourg, Netherlands. By accepting this material, you consent to communicate with us in English, unless you inform us otherwise. Data as at 31 March 2024, unless otherwise stated.

This is marketing material and not financial advice. It is not intended as a recommendation to buy or sell any particular asset class, security or strategy. Regulatory requirements that require impartiality of investment/investment strategy recommendations are therefore not applicable nor are any prohibitions to trade before publication. Views and opinions are based on current market conditions and are subject to change. The yield shown is expressed as a % per annum of the current NAV of the fund. It is an estimate for the next 12 months, assuming that the fund's portfolio remains unchanged and there are no defaults or deferrals of coupon payments or capital repayments. The yield is not guaranteed. Nor does it reflect any charges. Investors may be subject to tax on distributions. For information on our funds and the relevant risks, refer to the Key Information Documents/Key Investor Information Documents (local languages) and Prospectus (English, French, German, Spanish, Italian), and the financial reports, available from www.invesco.eu. A summary of investor rights is available in English from www.invescomanagementcompany.lu. The management company may terminate marketing arrangements. Not all share classes of this fund may be available for public sale in all jurisdictions and not all share classes are the same nor do they necessarily suit every investor.

© 2024 Morningstar. All rights reserved. The information contained herein: (1) is proprietary to Morningstar and/or its content providers; (2) may not be copied or distributed; and (3) is not warranted to be accurate, complete or timely. Neither Morningstar nor its content providers are responsible for any damages or losses arising from any use of this information.

Issued by Invesco Management S.A., President Building, 37A Avenue JF Kennedy, L-1855 Luxembourg, regulated by the Commission de Surveillance du Secteur Financier, Luxembourg. **Switzerland:** Issued in Switzerland by Invesco Asset Management (Schweiz) AG, who act as representative for the funds distributed in Switzerland. Paying agent in Switzerland: BNP PARIBAS, Paris, Zurich Branch, Selnaustrasse 16 8002 Zürich. The Prospectus, Key Information Document, and financial reports may be obtained free of charge from the Representative. The funds are domiciled in Luxembourg. **Dubai:** Issued for Professional Clients only by Invesco Asset Management Limited, Index Tower Level 6 - Unit 616, P.O. Box 506599, Al Mustaqbal Street, DIFC, Dubai, United Arab Emirates. Regulated by the Dubai Financial Services Authority. **Additional information for financial intermediaries in the United States:** This document is intended for distribution to US financial intermediaries for informational purposes and in relation to their activities with offshore clients only. The Funds are not registered under any US securities law, and may not be offered or sold directly or indirectly in the US, its territories or possessions, nor to any US persons, citizens or residents. The Fund must not be marketed on US soil. Issued in the US by Invesco Distributors, Inc., 11 Greenway Plaza, Suite 1000, Houston, Texas 77046, USA. Invesco Distributors, Inc. is the appointed US sub-distributor of the Invesco Funds SICAV. All entities are indirect, wholly owned subsidiaries of Invesco Ltd.

# Invesco Emerging Market Flexible Bond Fund

A (EUR Hgd)-AD Shares

31 March 2024

## SFDR (Sustainable Finance Disclosure Regulation)

The Fund complies with Article 8 with respect to the EU's Sustainable Finance Disclosure Regulation\*. As such, the fund promotes, among other characteristics, environmental or social characteristics or a combination of those characteristics. In addition, the companies in which the fund invests follow good governance practices. \*Regulation (EU) 2019/2088 on sustainability - related disclosures in the financial services sector.

#### **Exclusion Framework**

The Fund embeds an exclusionary framework to specific activities based on UN Global Compact, severe governmental sanctions, revenue thresholds for certain activities linked to environmental and/or social criteria, as well as ensuring that companies follow good governance practices. The list of activities and their thresholds are listed below. For further details on the exclusion framework and characteristics applied by the fund please refer to the website of the manager https://www.invescomanagementcompany.lu:

UN Global Compact	- Non-Compliant	
Country sanctions	- Sanctioned investments are prohibited*	
Controversial weapons	- 0% of revenue including companies involved in the manufacture of nuclear warheads or whole nuclear missiles outside of the Non-Proliferation Treaty (NPT)	
Coal	<ul><li>Thermal Coal extraction: &gt;=5% of revenue</li><li>Thermal Coal Power Generation: &gt;=10% of revenue</li></ul>	
Unconventional oil & gas	- >= 5% of revenue on each of the following: Artic oil & gas exploration; Oil sands extraction; Shale energy extraction;	
Tobacco	<ul> <li>Tobacco Products production: &gt;=5% of revenue</li> <li>Tobacco related products and services: &gt;=5% of revenue</li> </ul>	
Others	- Recreational cannabis: >=5% of revenue	
Good governance	- Ensure that companies follow good governance practices in the areas of sound management structures, employee relations, remuneration and tax compliance	
Sovereign Exclusions	- Sovereign issuers rated E (on a scale of A-E) by the investment manager's qualitative assessment	

\*At Invesco we continuously monitor any applicable sanctions, including those imposed by the UN/US/EU and UK. These sanctions may preclude investments in the securities of various governments/regimes/entities and as such will be included in our compliance guidelines and workflows (designed to ensure compliance with such sanctions). The wording of international sanctions is something that we pay particular attention to as there are occasions where sanctions can exist in limited form, for example allowing investments in the secondary market. In addition to sanctions targeting entire countries, there are other thematic regimes, which may focus for example on human rights, cyber attacks, terrorist financing and corruption, which may apply to both individuals and/or entities/corporations.

Any investment decision should take into account all the characteristics of the fund as described in the legal documents. For sustainability related aspects, please refer to: https://www.invescomanagementcompany.lu/lux-manco/literature.

#### Invesco's Commitment to ESG

Invesco has an investment-led ESG approach. We provide a comprehensive range of ESG-focused capabilities that enable clients to express their values through investing. We also integrate financially material ESG considerations across our investment platform, taking into account critical factors that help us deliver strong outcomes to clients.