Candriam Sustainable Money Market Euro

Class: Classic (EUR)

RISK AND REWARD PROFILE

Lower Risk						Higher Risk
$\longleftarrow \qquad \qquad$						
Potentially lower return Potentially higher return						
1	2	3	4	5	6	7
The risk	level sl	nown refl	lects the	fund's	historical	volatility,
completed where applicable by that of its reference						
framework. The volatility indicates the extent to which the						
value of the fund may fluctuate upwards or downwards.						

-The indicated category may vary over time.

-The historical data give no indication of a future risk profile

The lowest category does not mean "risk-free".

-There is no guarantee or mechanism to protect the capital

KEY STATISTICS*

	Fund	Index
Sharpe ratio	-2.46	-0.35
Volatility (%)	0.11	0.02
Tracking error (%)	0.10	-
Information ratio	-2.49	-
Beta	1.86	-
WAL** (d.)	114.00	-
WAM*** (d.)	61.00	-
Net YTW**** (%)	-0.69	-

* based on monthly data over 3 years (over 1 year if too little history) - risk free rate Ester

**The WAL is the weighted average of the residual maturity up until the date of settlement.
***The WAM is the weighted average of the residual maturity up until maturity date

review date. **** The yield to worst is the lowest yield of yield to maturity, yield to call, yield to put, and others.

PERFORMANCE IN EUR (%)

Annualised	Fund	Index	Δ
1 month	-1.17	-0.54	-0.64
3 months	-0.98	-0.58	-0.41
6 months	-0.93	-0.55	-0.37
YTD	-1.06	-0.57	-0.50
1 year	-0.86	-0.53	-0.33
2 years	-0.78	-0.50	-0.28
3 years	-0.73	-0.47	-0.26

Years	Fund	Index	Δ
2020	-0.67	-0.47	-0.21
2019	-0.60	-0.40	-0.21
2018	-0.70	-0.37	-0.33

Best monthly performance since 5 years	-0.02
Worst monthly performance since 5 years	-0.21

INVESTMENT STRATEGY

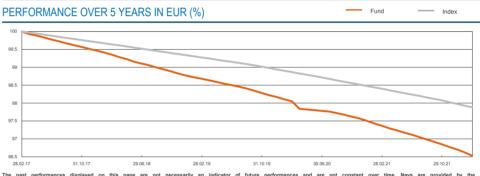
Candriam Sustainable Money Market Euro, a sub-fund of the Candriam Sustainable sicav, invests in money market instruments, cash and financial instruments and bonds with a residual maturity of under 24 months and a minimum rating of A2/P2 or equivalent by one of the 3 ratings agencies. Issues are denominated in EUR or currencies from OECD countries. The fund may use foreign exchange, interest rate and/or credit derivatives for hedging. The fund invests exclusively in companies and countries with the strongest sustainable development positioning. All issuers are compliant with the principles of the UN Global Compact (companies) and with major treaties and conventions (countries). The fund's sustainable investment objective is to reduce greenhouse gas emissions whilst also seeking to achieve a long term positive impact on social and environmental dimensions

CANDRIAN

A NEW YORK LIFE INVESTMENTS COMPANY

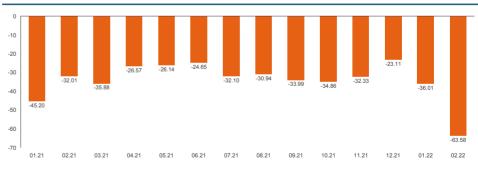
The fund is managed actively, with reference to the index mentionned on page 2. For further information about this index and its use, please consult the fund's key investor information document (KIID).

INVESTMENT HORIZON: 3 MONTHS

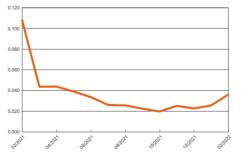


The past performances displayed on this page are not necessarily an indicator of future performances and are not constant over time. Navs are provided by the accounting department and benchmarks by official data providers.

ANNUALISED RETURN DEVIATION FROM REFERENCE INDEX (BP)



VOLATILITY OVER 1 YEAR (%)



ASSET ALLOCATION (%)



FOR PROFESSIONAL INVESTORS ONLY

In cases where performance is expressed in a currency other than that of the investor's country of residence, the returns mentioned may increase or decrease as a result of currency fluctuations. Candriam consistently recommends investors to consult via our website www.candriam.com the key information document, prospectus, and all other relevant information prior to investing in one of our funds, including the net asset value ("NAV) of the funds. This information is available either in English or in local languages for each country where the fund's marketing is approved.

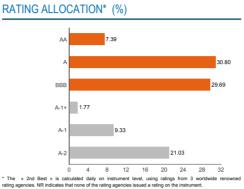
www.candriam.com

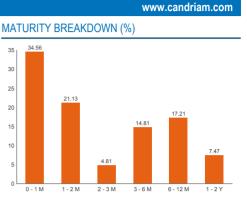
CANDRIAM A NEW YORK LIFE INVESTMENTS COMPANY

Candriam Sustainable Money Market Euro

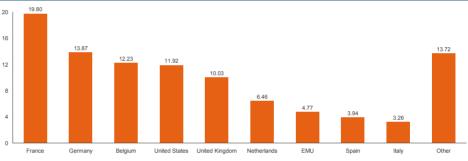
Class: Classic (EUR)

CHARACTERISTICS		
Creation date		28.02.2005
MMF Type	stand	ard VNAV MMF
Legal form	Sicav und	ler Luxembourg law with subfunds
Reference index		ESTR Capi
Management fees (m	0.30	
Share type(s)	Cap, Dis	
Total net assets (M E	1049.26	
NAV per share cap. (EUR)		1097.95
NAV per share dis. (EUR)		1048.20
Currency		EUR
NAV calculation		Daily (D)
Latest dividend distributed (EUR)		1.07
Date latest dividend distributed		06.05.2019
ISIN Code C LU1434529		529050
	D LU14345	529134
Ticker Bloomberg C CAMMECA LX Equity		CA LX Equity
	D CAMME	CD LX Equity

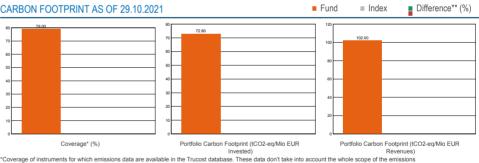








CARBON FOOTPRINT AS OF 29.10.2021



Coverage or instructions for which emissions bata are available in the Trub's batabase. These bata for on rake into account are whole scope or the emissions and in particular the Scope 3 of the emissions can be excluded from the analysis. For more information on the methodology, please see : https://www.candraim.com/environ/line-professional/lunds-solutions/our-expertise/SRI/carbon-footprint-method-used-by-candraim/

MANAGER'S COMMENT

The comments on this fund are available on the website www.candriam.com

PRACTICAL INFORMATION

Order reception deadline	D before 12h
Settlement date for subscription	D+2
Settlement date for redemption	D+2

FOR PROFESSIONAL INVESTORS ONLY

This document is provided for information purposes only, it does not constitute an offer to buy or sell financial instruments, nor does it represent an investment recommendation or confirm any kind of transaction, except where expressly agreed. Although Candriam selects carefully the data and sources within this document, errors or omissions cannot be excluded a priori. Candriam cannot be held liable for any direct or indirect losses as a result of the use of this document. The intellectual property rights of Candriam must be respected at all times, contents of this document may not be reproduced without prior written approval.