# PASSIVE

**IMBA** 

# iShares US Mortgage Backed Securities UCITS ETF U.S. Dollar (Accumulating)



Performance, Portfolio Breakdowns, Net Asset information as at: 31-Mar-2024. All other data as at: 05-Apr-2024. This document is marketing material. For the Investors in LatAm. Investors should read the KIID/PRIIPs document and prospectus prior to investing, and should refer to the prospectus for the funds full list of risks.

#### **FUND OVERVIEW**

**iShares IV plc** 

The Fund seeks to track the performance of an index composed of investment-grade mortgage-backed pass-through securities 1 issued by U.S. government agencies

 $^{1}\mbox{Pass-through securities deliver both the interest and principal repayments directly to the MBS owner.$ 

## **KEY BENEFITS**

- 1. Exposure to a broad range of U.S. mortgage-backed securities issued by government sponsored enterprises such as Ginnie Mae (GNMA), Fannie Mae (FNMA), and Freddie Mac (FHLMC).
- 2. Diversified access to mortgage-backed securities issued by U.S. government agencies in a single share class
- 3. Incorporate exposure to the income-generating characteristics of mortgage-backed securities

# **RISK INDICATOR**

## **Lower Risk**

**Higher Risk** Potentially Higher Rewards



**CAPITAL AT RISK:** The value of investments and the income from them can fall as well as rise and are not guaranteed. Investors may not get back the amount originally invested.

#### **KEY RISKS:**

- Credit risk, changes to interest rates and/or issuer defaults will have a significant impact
  on the performance of fixed income securities. Potential or actual credit rating
  downgrades may increase the level of risk.
- Asset backed securities and mortgage backed securities are subject to the same risks described for fixed income securities. These instruments may be subject to 'Liquidity Risk', have high levels of borrowing and may not fully reflect the value of underlying assets.
- Counterparty Risk: The insolvency of any institutions providing services such as safekeeping of assets or acting as counterparty to derivatives or other instruments, may expose the Share Class to financial loss.
- Credit Risk: The issuer of a financial asset held within the Fund may not pay income or repay capital to the Fund when due.
- Liquidity Risk: Lower liquidity means there are insufficient buyers or sellers to allow the Fund to sell or buy investments readily.

**PRODUCT INFORMATION** ISIN: IEOOBYXYYN70 Share Class Launch Date: 13-Apr-2017 Share Class Currency : USD Total Expense Ratio: 0.28% Use of Income : Accumulating Net Assets of Share Class (M): 1,347.65 USD **KEY FACTS** Asset Class : Fixed Income Benchmark : Bloomberg US Mortgage Backed Securities Index Fund Launch Date: 23-May-2016 Net Assets of Fund (M): 2,215.68 USD SFDR Classification : Other Domicile : Ireland Methodology: Sampled Issuing Company : iShares IV plc Product Structure : Physical **PORTFOLIO CHARACTERISTICS** 

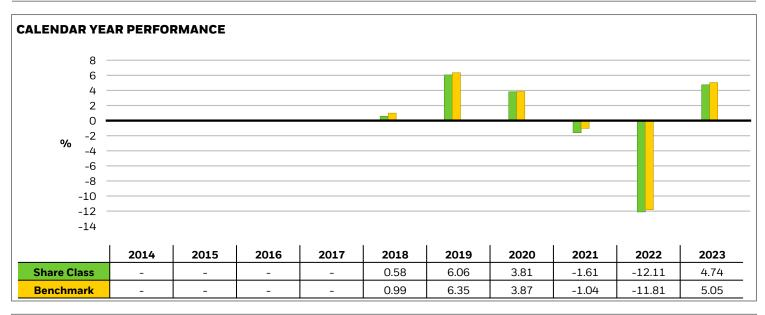
Effective Duration : 5.66 Years Standard Deviation (3y) : 7.79% Yield To Maturity : 5.03 Weighted Average Maturity : 7.92 3y Beta : 0.99 Number of Holdings : 464

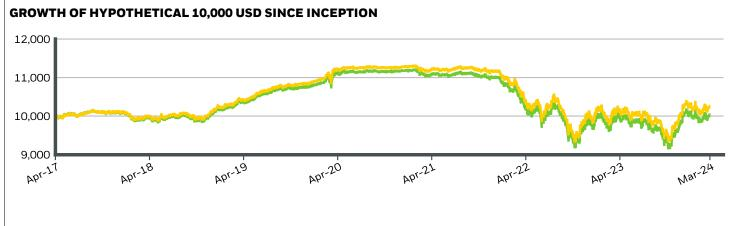


# iShares US Mortgage Backed Securities UCITS ETF U.S. Dollar (Accumulating)



iShares IV plc





CUMULATIVE & ANNUALISED PERFORMANCE											
		CUMULATIVE (%)					ANNUALISED (% p.a.)				
		1m	3m	6m	YTD	ly	Зу	5у	Since Inception		
	Share Class	1.02	-1.12	6.10	-1.12	0.99	-3.20	-0.71	0.03		
	Benchmark	1.06	-1.04	6.36	-1.04	1.39	-2.84	-0.39	0.34		

The figures shown relate to past performance. Past performance is not a reliable indicator of current or future performance and should not be the sole factor of consideration when selecting a product or strategy. Share Class and Benchmark performance displayed in USD, hedged share class benchmark performance is displayed in USD. Performance is shown on a Net Asset Value (NAV) basis, with gross income reinvested where applicable. The return of your investment may increase or decrease as a result of currency fluctuations if your investment is made in a currency other than that used in the past performance calculation. **Source:** BlackRock

Share Class Benchmark

ass iShares US Mortgage Backed Securities UCITS ETF U.S. Dollar (Accumulating)

Bloomberg US Mortgage Backed Securities Index

# **iShares US Mortgage Backed Securities UCITS ETF U.S. Dollar (Accumulating)**

**iShares IV plc** 

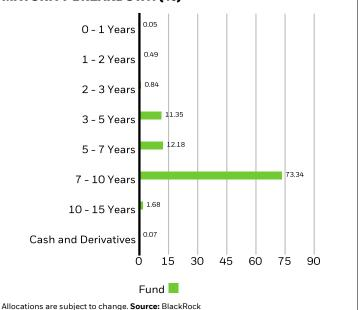
# TOP ISSUERS

I OF ISSUERS	
FEDERAL NATIONAL MORTGAGE ASSOCIATION	43.79%
FEDERAL HOME LOAN MORTGAGE CORPORATION	28.30%
GOVERNMENT NATIONAL MORTGAGE ASSOCIATION II	21.72%
UNIFORM MBS	3.85%
GOVERNMENT NATIONAL MORTGAGE ASSOCIATION I	1.19%
FEDERAL HOME LOAN MORTGAGE CORPORATION -	1.08%
GOLD	
Total of Portfolio	99.93%
Holdings subject to change	

**SECTOR BREAKDOWN (%)** 99.93 MBS Pass-Through 0.07 Cash and/or Derivatives 30 45 60 75 90 105 0 15 Fund Allocations are subject to change. Source: BlackRock

#### TRADING INFORMATION Evchange London

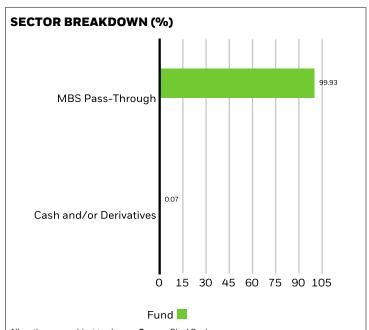
Exchange	London Stock Exchange	Bolsa De Valores De Colombia	Bolsa Mexicana De Valores			
Ticker	IMBA	IMBA	IMBA			
Bloomberg Ticker	IMBA LN	-	IMBAN MM			
RIC	IMBA.L	-	-			
SEDOL	BYXYYN7	-	<b>BDVJRZO</b>			
Listing Currency	USD	COP	MXN			
This product is also listed on: SIX Swiss Exchange						



# **CREDIT RATINGS (%)** 99.93 AA Rated 0.07 Cash and/or Derivatives Ō 15 30 45 60 75 90 105 Fund

Credit quality ratings on underlying securities of the fund are received from S&P, Moody's and Fitch and converted to the equivalent S&P major rating category. This breakdown is provided by BlackRock and takes the median rating of the three agencies when all three agencies rate a security the lower of the two ratings if only two agencies rate a security and one rating if that is all that is provided. Unrated securities do not necessarily indicate low quality. Below investment-grade is represented by a rating of BB and below. Ratings and portfolio credit quality may change over time.

**MATURITY BREAKDOWN (%)** 



# by BlackRock

## GLOSSARY

**SFDR Classification: Article 8:** Products that promote environmental or social characteristics and promote good governance practices. **Article 9:** Products that have sustainable investments as an objective and follow good governance practices. **Other:** Products that do not meet the criteria to be classified as Article 8 or 9.

**Yield to Maturity:** Yield to Maturity (YTM) is the discount rate that equates the present value of bond's cash flows with its market price (including accrued interest). The fund YTM is the weighted average of fund's individual bond holding YTMs based upon Net Asset Value ('NAV'). The measure does not include fees and expenses. For callable bonds, YTM is the Yield-to-Worst.

# IMPORTANT INFORMATION:

iShares plc, iShares II plc, iShares III plc, iShares IV plc, iShares V plc, iShares VI plc and iShares VII plc (together 'the Companies') are open-ended investment companies with variable capital having segregated liability between their funds organised under the laws of Ireland and authorised by the Central Bank of Ireland.

Further information about the Fund and the Share Class, such as details of the key underlying investments of the Share Class and share prices, is available on the iShares website at www.ishares.com or by calling +44 (0)845 357 7000 or from your broker or financial adviser. The indicative intra-day net asset value of the Share Class is available at http://deutsche-boerse.com and/or http://www.reuters.com. A UCITS ETF's units / shares that have been acquired on the secondary market cannot usually be sold directly back to the UCITS ETF itself. Investors who are not Authorised Participants must buy and sell shares on a secondary market with the assistance of an intermediary (e.g. a stockbroker) and may incur fees and additional taxes in doing so. In addition, as the market price at which the Shares are traded on the secondary market may differ from the Net Asset Value per Share, investors may pay more than the then current Net Asset Value per Share when buying shares and may receive less than the current Net Asset Value per Share when selling them.

The information contained herein is for informational purposes only and is not intended to be relied upon as a forecast, research, or investment advice, and is not a recommendation, offer or solicitation to buy or sell any securities or to adopt any investment strategy. An assessment should be made as to whether the information is appropriate for you having regard to your objectives, financial situation and needs. Reliance upon information in this material is at the sole discretion of the reader. Investment implies risk, including the possible loss of principal.

Carefully consider the iShares and Funds' investment objectives, risk factors, and charges and expenses before investing. This and other information can be found in the Funds' prospectuses or, if available, the summary prospectuses which may be obtained by visiting www.iShares.com or www.blackrock.com Read the prospectus carefully before investing.

In Latin America, for institutional investors and financial intermediaries only (not for public distribution). This material is for educational purposes only and does not constitute investment advice or an offer or solicitation to sell or a solicitation of an offer to buy any shares of any fund or security and it is your responsibility to inform yourself of, and to observe, all applicable laws and regulations of your relevant jurisdiction. If any funds are mentioned or inferred in this material, such funds may not been registered with the securities regulators of Argentina, Brazil, Chile, Colombia, Mexico, Panama, Peru, Uruguay or any other securities regulator in any Latin American country and thus, may not be publicly offered in any such countries. The securities regulators of any country within Latin America have not confirmed the accuracy of any information contained herein. No information discussed herein can be provided to the general public in Latin America. The contents of this material are strictly confidential and must not be passed to any third party

This material is restricted to distribution to Non-U.S. Persons outside the United States within the meaning of Regulation S under the U.S. Securities Act Of 1933, as amended (the "Securities Act"). Any securities described herein may not be registered under the Securities Act or with any securities regulatory authority of any state or other jurisdiction and may not be offered, sold, pledged or otherwise transferred except to persons outside the U.S. in accordance with Regulation S under the Securities Act pursuant to the terms of such securities. In particular, any UCITS funds mentioned herein are not available to investors in the U.S. and this material cannot be construed as an offer of any UCITS fund to any investor in the U.S.

Bloomberg Finance L.P. and its affiliates (collectively, "Bloomberg") are not affiliated with BlackRock and do not approve, endorse, review, or recommend iShares iBonds Dec 2025 Term \$ Corp UCITS ETF USD (Acc). Bloomberg and Bloomberg MSCI December 2025 Maturity USD Corporate ESG Screened Index are trademarks or service marks of Bloomberg Finance L.P. and have been licensed to BlackRock. Bloomberg does not guarantee the timeliness, accurateness, or completeness of any data or information relating to the Index.

Any research in this document has been procured and may have been acted on by BlackRock for its own purpose. The results of such research are being made available only incidentally. The views expressed do not constitute investment or any other advice and are subject to change. They do not necessarily reflect the views of any company in the BlackRock Group or any part thereof and no assurances are made as to their accuracy.

© 2024 BlackRock, Inc. All Rights reserved. BLACKROCK, BLACKROCK SOLUTIONS and iSHARES are trademarks of BlackRock, Inc. or its subsidiaries in the United States and elsewhere. All other trademarks are those of their respective owners.

**Effective Duration:** Effective duration is a measure of a fund's interestrate sensitivity. Put simply, the longer a fund's duration, the more sensitive the fund is to shifts in interest rates. So a fund with a duration of 10 years is twice as volatile as a fund with a five-year duration.

