

# **European Megatrends FI (UCITS, SRI)**

#### **FUND OBJECTIVE**

"Socially Responsible" fund that aims to invest in three current mega

- T1 The improvement of the quality of life.
- T2 Robotics and digitalization.
- T3 Carbonization of the economy.

These investments will be made through investment in key sectors such as health, leisure, sports, artificial intelligence, new technologies in the automotive sector or renewable energies.

#### **KEY DATA**

Manager Álvaro Llanza
Market Focus Europe

Benchmark SXXP Index & SX5E Index

NAV 10.41

AUM EUR 10.07 Mio
Inception 16 June 2017
Performance Fee 9% Over HWM
Admin & Custodian BNP Paribas
Management Fee 1.25%

ISIN ES0183793001

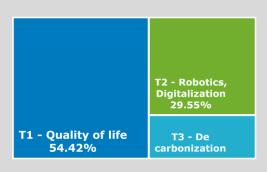
#### **FUND STATS**

Equity Exposure 97.2% Dividend Yield 2.13%

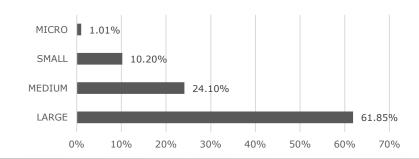
#### **RISK MEASURES**

Beta 0.75
Funds Volatility (22D Rolling) 8.17%
Vol SX5E 10.32%
Vol SXXP 6.89%
Av. Monthly Exposure 96.0%

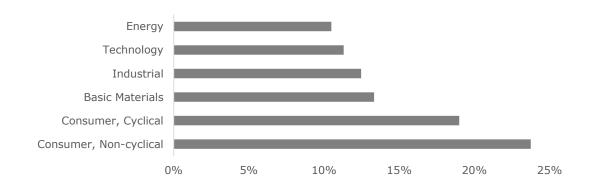
#### **EXPOSURE TO MEGATRENDS**



# PORTFOLIO MARKET CAP DISTRIBUTION



# SECTOR EXPOSURE



# 

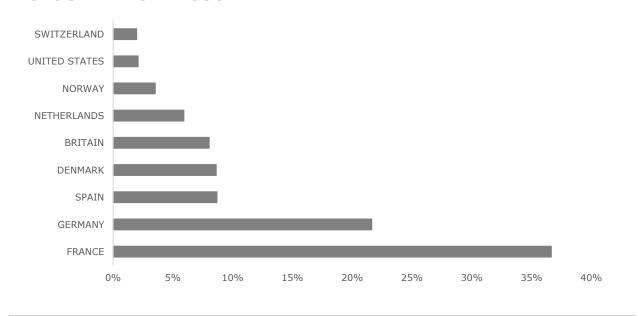


	MTD	3M	YTD	1Y	3Y	S.I.
Fund	-1.19%	1.52%	1.63%			4.08%
SX5E Index	-4.84%	-4.41%	-2.02%			-3.37%
SXXP Index	-4.12%	-2.31%	-2.59%			-2.64%

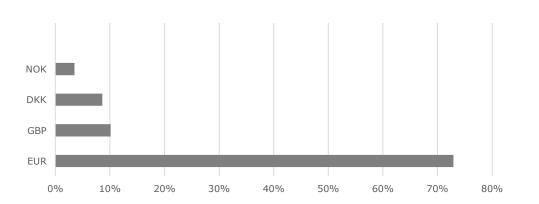
#### **FUND MONTHLY EXPOSURE**

	Exposure					
Equity	97%					
Liquidity	3%					

# **GEOGRAPHIC EXPOSURE**



# **CURRENCY EXPOSURE**



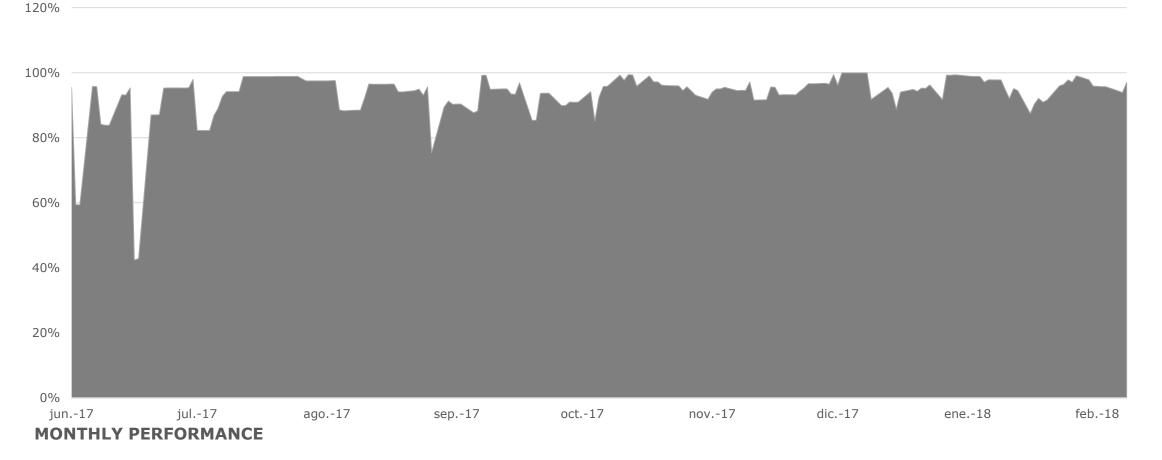
## **LARGEST POSITIONS**

	Weight %	P/E	SECTOR	COUNTRY	INDUSTRY	DPS
COVESTRO AG	6.50%	8.76	Materials	GE	Materials	1.35%
VESTAS WIND SYSTEMS A/S	5.93%	13.43	Industrials	DE	Capital Goods	1.24%
INFINEON TECHNOLOGIES AG	5.57%	29.23	Information Technology	GE	Semiconductor	0.25%
SIEMENS GAMESA RENEWABLE ENE	4.56%	106.31	Industrials	SP	Capital Goods	
RENAULT SA	4.45%	4.72	Consumer Discretionary	FR	Automobiles	3.55%



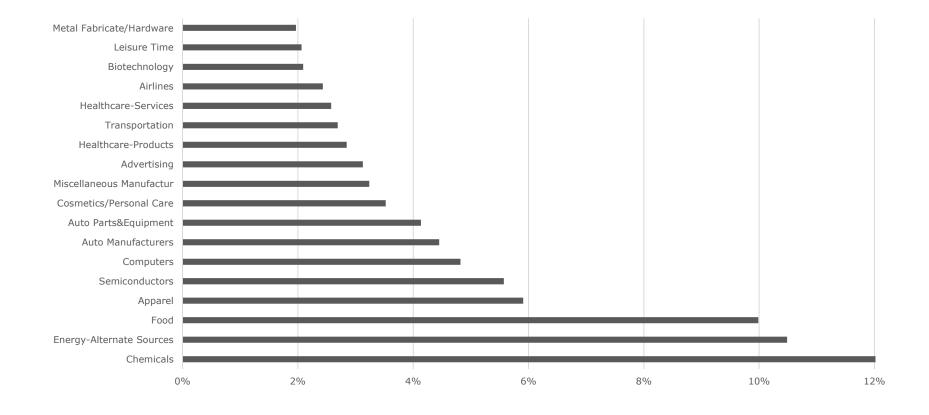
# **European Megatrends FI (UCITS, SRI)**

#### **HISTORIC EQUITY EXPOSURE & VOLATILITY**



		Jan	Feb	Mar	Apr	May	Jun	Jul	Aug	Sep	Oct	Nov	Dec	Year
2017	FUND						-3.78%	0.03%	0.96%	3.45%	3.64%	-1.52%	-0.19%	2.42%
	SX5E Index						-2.88%	0.22%	-0.81%	5.07%	2.20%	-2.83%	-1.85%	-1.12%
	SXXP Index						-2.38%	-0.40%	-1.05%	3.82%	1.82%	-2.16%	0.64%	0.40%
2018	FUND	2.85%	-1.19%											1.71%
	SX5E Index	2.96%	-4.43%											-1.56%
	SXXP Index	1.59%	-3.50%											-1.95%

#### **INDUSTRY EXPOSURE**



## DISCLAIMER

This document is being furnished on a confidential basis to a limited number of sophisticated prospective Investors for the purpose of providing information about an investment in any fund managed or advised by Fidentiis Gestión SGIIC SA – formerly Siitnedif SGIIC SA – (hereinafter, the "Funds"). The information contained herein may not be distributed, published or reproduced, in whole or in part, nor may the contents of this information be disclosed by recipients to any person other than their professional advisers without the prior written consent of Fidentiis Gestión SGIIC SA – formerly Siitnedif SGIIC SA -

In making an investment decision, prospective Investors must rely on their own examination of the legal, financial and other consequences o fan investment in the Fund, including the merits of investing and the risks involved. Prospective investors should not treat the contents of this documentation as advice relating to legal, taxation or investment matters and should consult their own professional advisers concerning the acquisition, holding or disposal of interests.

Certain economic and market information contained in this documentation has been obtained from published sources prepared by other parties. While such sources are believed to be reliable, none of the Funds, Fidentiis Gestión SGIIC SA or any of its affiliates, assumes any responsibility for the accuracy or completeness of such information.

All statements of opinion and/or belief contained in this documentation and all views expressed and all projections, forecasts or statements relating to expectations regarding future events or the possible future performance of the Funds, represent Fidentiis Gestión SGIIC SA – formerly Sithedif SGIIC SA – own assessment and interpretation of information available to it as of the date of this documentation. No representation is made or assurance given that such statements, views, projections or forecasts are correct or that the objectives of the Funds will be achieved. Prospective Investors must determine for themselves what reliance (if any) they should place on such statements, views, projections or forecasts and no responsibility is accepted by the Funds, Siitnedif SGIIC or any of its affiliates.

This document has not been submitted for approval to either the Autorité des Marches Financiers ("AMF") of France or the Financial Services Authority ("FSA") of the United Kingdom ("U.K.") or the Comissão do Mercado de Valores Mobiliários ("CMVM") or the Commission de Surveillance du Secteur Financier ("CSSF") of Luxembourg or the Comisión Nacional del Mercado de Valores ("CNMV") of Spain. This document does not constitute, and may not be used for the purposes of, an offer of interests or an invitation to participate in the Fund to any person in any jurisdiction in which such offer or invitation is not authorized, in which the person endeavoring to make such offer or invitation is not qualified to do so, or to any person to whom it is unlawful to make such an offer or invitation. It is the responsibility of the prospective Investors to satisfy themselves as to full compliance with the relevant laws and regulations of any territory in connection with any application to participate in the Fund, including obtaining any requisite governmental or other consent and adhering to any other formality prescribed in such territory.