

Summary of fund objective

The Fund aims to generate income together with long-term capital growth, through investing primarily in European equities. The Fund will seek to deliver an above average gross dividend yield. For the full objectives and investment policy please consult the current prospectus.

Key facts







Tim Marshall Managed fund since June 2020

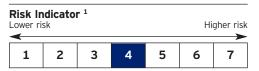
December 2019 Share class launch 28 June 2017 Original fund launch 31 October 2006 Legal status Luxembourg SICAV with UCITS status Share class currency **EUR** Share class type Accumulation

Fund size EUR 54.36 mn

Reference Benchmark MSCI Europe Index (Net Total Return)

Bloomberg code INPEEZA LX ISIN code LU1625225401

Settlement date Trade Date + 3 Days Morningstar Rating™ ***



Invesco Pan European Equity Income Fund

Z-Acc Shares

31 March 2024

This marketing communication is for Professional investors in Continental European countries as defined in the important information section, and Dubai. Investors should read the legal documents prior to investing. This document may also be used by financial intermediaries in the United States as defined in the important information section.

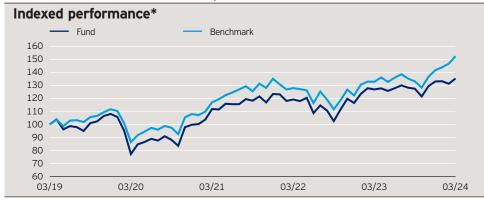
Investment risks

For complete information on risks, refer to the legal documents. The value of investments and any income will fluctuate (this may partly be the result of exchange rate fluctuations) and investors may not get back the full amount invested.

Fund Strategy

At the core of the team's investment philosophy is a belief in valuation-driven, active management. The European equities team firmly believes that investors are best served by a focus on long-term investing, avoiding an over-emphasis on current trends and consensus. Companies operate in longterm cycles and so does the focus of the investment team's research. The team's approach is to take advantage of inefficiencies in the market and buy stocks at below what they believe to be their intrinsic value. The investment process is driven by fundamental stock-picking, combining both topdown and bottom-up analysis, and with a focus on valuation.

Past performance does not predict future returns. The performance period shown here starts on the last day of the first indicated month and ends on the last day of the last indicated month.



Cumulative performance*							
in %	YTD	YTQ	1 month	1 year	3 years	5 years	
Fund	1.72	1.72	3.09	6.63	20.98	35.31	
Benchmark	7.63	7.63	3.94	14.79	30.30	52.47	
Quartile ranking	4	4	3	4	3	3	
Absolute ranking	38/41	38/41	27/41	34/40	23/37	18/33	
MStar Category: EAA F		ty Income					

Calendar year per	formance*				
in %	2019	2020	2021	2022	2023
Fund	19.38	-7.68	23.62	-5.56	14.17
Ronchmark	26.05	-3 33	25 12	-0.40	15.93

Fund			19.38		-7.68	23	.62	-5.5	6	14.17
Benchmark			26.05		-3.32	25	.13	-9.4	9	15.83
Standardised rolling 12 month performance*										
	03.14	03.15	03.16	03.17	03.18	03.19	03.20	03.21	03.22	03.23

in % 03.15 03.16 03.17 03.18 03.19 03.20 03.21 03.22 03.23 03.24 Fund 21.40 -11.22 13.86 -0.76 -0.92 -22.74 44.76 6.59 6.45 6.63 Benchmark 21.99 -13.71 16.95 -0.43 5.45 -13.53 35.32 9.34 3.82 14.79

redemption of units. Returns may increase or decrease as a result of currency fluctuations. The investment concerns the acquisition of units in an actively managed fund and not in a given underlying asset. As at 2 August 2021, this is now the Primary share class for this fund. As this share class was launched on 28 June 2017, for the periods prior to that, performance figures are that of the A share class, without any adjustment for fees.

The performance data shown does not take account of the commissions and costs incurred on the issue and

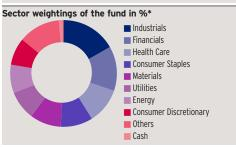
Invesco Pan European Equity Income Fund

Z-Acc Shares

31 March 2024

Holdings and active weights*				(total holdings: 62)		
Top 10 holdings	%	Top 10 overweight	+	Top 10 underweight	-	
Sanofi	3.1	UPM-Kymmene	2.2	Novo Nordisk 'B'	3.8	
Deutsche Telekom	2.8	Deutsche Telekom	2.1	ASML	3.5	
AstraZeneca	2.7	Sanofi	2.1	Nestle	2.6	
RELX	2.7	RELX	2.0	LVMH Moet Hennessy Louis Vuitton	2.3	
Allianz	2.6	BAE Systems	2.0	Shell	2.0	
BAE Systems	2.4	EDP - Energias de Portugal	1.9	Novartis	1.8	
Roche NES	2.4	Intesa Sanpaolo	1.9	HSBC	1.4	
Intesa Sanpaolo	2.4	Ashtead	1.8	Unilever	1.1	
UPM-Kymmene	2.3	Acerinox	1.8	Schneider Electric	1.1	
AXA	2.3	Veolia Environnement	1.8	LOreal	1.0	





NAV and fees	
Current NAV EUR 13.03	
12 month price high EUR 13.03 (28/03/2024)	
12 month price low EUR 11.64 (23/10/2023)	
Minimum investment ² EUR 1,000	
Entry charge Up to 5.00%	
Annual management fee 0.75%	
Ongoing charges ³	

1.01%

Geographical weigh	tings*		Sector weightings*			
in %	Fund	Bench mark	in %	Fund	Bench mark	
United Kingdom	21.5	16.5	Industrials	16.8	16.4	
Germany	17.9	13.2	Financials	13.5	18.4	
France	16.0	17.3	Health Care	10.8	15.4	
Netherlands	9.4	9.6	Consumer Staples	9.8	10.7	
Spain	6.3	3.9	Materials	9.5	7.0	
Italy	6.0	3.7	Utilities	8.7	3.8	
United States	5.5	6.1	Energy	8.6	5.4	
Finland	4.6	1.5	Consumer Discretionary	8.3	11.1	
Others	11.5	28.1	Others	12.7	11.9	
Cash	1.4	0.0	Cash	1.4	0.0	
Financial character	istics*					
Average weighted market	capitalisation			EUR 5	7.32 bn	

Source: *Invesco. Costs may increase or decrease as result of currency and exchange rate fluctuations. Consult the legal documents for further information on costs. Portfolio weightings and allocations are subject to change. The weightings for each breakdown are rounded to the nearest tenth or hundredth of a percent; therefore, the aggregate weights for each breakdown may not equal 100%. The top 10 overweight and underweight positions represent the largest weighting differences between the fund and the benchmark.

Median market capitalisation

EUR 27.97 bn

Invesco Pan European Equity Income Fund

Z-Acc Shares
31 March 2024

Important Information

¹The Risk Indicator is subject to change and is correct based on the data available at the time of publication.

²The minimum investment amounts are: USD 1,500 / EUR 1,000 / GBP 1,000 / CHF 1,500 / SEK 10,000. Please contact us or refer to the most up to date Prospectus for details of minimum investment amounts in other currencies.

³The Ongoing Charges figure includes the annual management fee and other administrative or operating costs. It is a percentage of the value of your investment per year. This is an estimate based on actual costs over the last year. It excludes portfolio transaction costs except in the case of an entry or exit charge paid by the Fund when buying or selling shares/units in another fund.

This marketing communication is exclusively for use by Professional investors in Continental Europe and Dubai. This communication may also be used by financial intermediaries in the United States as defined below. It is not intended for and should not be distributed to the public. For the purpose of the distribution of this document, Continental Europe is defined as Austria, Belgium, Switzerland, Germany, Spain, Finland, France, Greece, Italy, Luxembourg, Netherlands, Norway, Portugal, Sweden. By accepting this material, you consent to communicate with us in English, unless you inform us otherwise. Data as at 31 March 2024, unless otherwise stated.

This is marketing material and not financial advice. It is not intended as a recommendation to buy or sell any particular asset class, security or strategy. Regulatory requirements that require impartiality of investment/investment strategy recommendations are therefore not applicable nor are any prohibitions to trade before publication. Views and opinions are based on current market conditions and are subject to change. For information on our funds and the relevant risks, refer to the Key Information Documents/Key Investor Information Documents (local languages) and Prospectus (English, French, German, Spanish, Italian), and the financial reports, available from www.invesco.eu. A summary of investor rights is available in English from www.invescomanagementcompany.lu. The management company may terminate marketing arrangements. Not all share classes of this fund may be available for public sale in all jurisdictions and not all share classes are the same nor do they necessarily suit every investor.

© 2024 Morningstar. All rights reserved. The information contained herein: (1) is proprietary to Morningstar and/or its content providers; (2) may not be copied or distributed; and (3) is not warranted to be accurate, complete or timely. Neither Morningstar nor its content providers are responsible for any damages or losses arising from any use of this information.

Issued by Invesco Management S.A., President Building, 37A Avenue JF Kennedy, L-1855 Luxembourg, regulated by the Commission de Surveillance du Secteur Financier, Luxembourg. **Portugal:** The issuer is authorized to provide financial services in Portugal and is regulated by the Commission de Surveillance du Secteur Financier, Luxembourg. **Switzerland:** Issued in Switzerland by Invesco Asset Management (Schweiz) AG, who act as representative for the funds distributed in Switzerland. Paying agent in Switzerland: BNP PARIBAS, Paris, Zurich Branch, Selnaustrasse 16 8002 Zürich. The Prospectus, Key Information Document, and financial reports may be obtained free of charge from the Representative. The funds are domiciled in Luxembourg. **Dubai:** Issued for Professional Clients only by Invesco Asset Management Limited, Index Tower Level 6 - Unit 616, P.O. Box 506599, Al Mustaqbal Street, DIFC, Dubai, United Arab Emirates. Regulated by the Dubai Financial Services Authority. **Additional information for financial intermediaries in the United States:** This document is intended for distribution to US financial intermediaries for informational purposes and in relation to their activities with offshore clients only. The Funds are not registered under any US securities law, and may not be offered or sold directly or indirectly in the US, its territories or possessions, nor to any US persons, citizens or residents. The Fund must not be marketed on US soil. Issued in the US by Invesco Distributors, Inc., 11 Greenway Plaza, Suite 1000, Houston, Texas 77046, USA. Invesco Distributors, Inc. is the appointed US subdistributor of the Invesco Funds SICAV. All entities are indirect, wholly owned subsidiaries of Invesco Ltd.

Invesco Pan European Equity Income Fund

Z-Acc Shares

31 March 2024

SFDR (Sustainable Finance Disclosure Regulation)

The Fund complies with Article 8 with respect to the EU's Sustainable Finance Disclosure Regulation*. As such, the fund promotes, among other characteristics, environmental or social characteristics or a combination of those characteristics. In addition, the companies in which the fund invests follow good governance practices. *Regulation (EU) 2019/2088 on sustainability - related disclosures in the financial services sector.

Exclusion Framework

The Fund embeds an exclusionary framework to specific activities based on UN Global Compact, severe governmental sanctions, revenue thresholds for certain activities linked to environmental and/or social criteria, as well as ensuring that companies follow good governance practices. The list of activities and their thresholds are listed below. For further details on the exclusion framework and characteristics applied by the fund please refer to the website of the manager https://www.invescomanagementcompany.lu:

UN Global Compact	- Non-Compliant		
Country sanctions	- Sanctioned investments are prohibited*		
Controversial weapons	- 0% of revenue including companies involved in the manufacture of nuclear warheads or whole nuclear missiles outside of the Non-Proliferation Treaty (NPT)		
Coal	- Thermal Coal extraction: >=5% of revenue - Thermal Coal Power Generation: >=10% of revenue		
Unconventional oil & gas	- >= 5% of revenue on each of the following: Artic oil & gas exploration; Oil sands extraction; Shale energy extraction;		
Tobacco	- Tobacco Products production: >=5% of revenue - Tobacco related products and services: >=5% of revenue		
Others	- Recreational cannabis: >=5% of revenue		
Good governance	 Ensure that companies follow good governance practices in the areas of sound management structures, employee relations, remuneration and tax compliance 		

*At Invesco we continuously monitor any applicable sanctions, including those imposed by the UN/US/EU and UK. These sanctions may preclude investments in the securities of various governments/regimes/entities and as such will be included in our compliance guidelines and workflows (designed to ensure compliance with such sanctions). The wording of international sanctions is something that we pay particular attention to as there are occasions where sanctions can exist in limited form, for example allowing investments in the secondary market. In addition to sanctions targeting entire countries, there are other thematic regimes, which may focus for example on human rights, cyber attacks, terrorist financing and corruption, which may apply to both individuals and/or entities/corporations.

Any investment decision should take into account all the characteristics of the fund as described in the legal documents. For sustainability related aspects, please refer to: https://www.invescomanagementcompany.lu/lux-manco/literature.

Invesco's Commitment to ESG

Invesco has an investment-led ESG approach. We provide a comprehensive range of ESG-focused capabilities that enable clients to express their values through investing. We also integrate financially material ESG considerations across our investment platform, taking into account critical factors that help us deliver strong outcomes to clients.