

Summary of fund objective

The Fund is actively managed. The Fund aims to achieve a high level of income together with long-term capital growth. The Fund seeks to achieve its objective by investing primarily in European securities (debt and equity). At least 50% of the NAV will be invested in debt securities. For the full objectives and investment policy please consult the current prospectus.

Key facts



Stephanie Butcher Henley-on-Thames Managed fund since February 2012



Thomas Moore Henley-on-Thames Managed fund since August 2020



Alexandra Ivanova Henley-on-Thames Managed fund since August 2021

Share class launch 28 June 2017

Original fund launch 31 March 2006

Legal status

Luxembourg SICAV with UCITS status

Share class currency **EUR**

Share class type Accumulation

Fund size

EUR 7.66 bn

Reference Benchmark

45% ICE BofA Euro High Yield Index (Total Return), 35% Bloomberg Pan European Aggregate Corp EUR Hedged Index (Total Return) & 20% MSCI Europe ex UK Index (Net Total Return)

Bloomberg code INPEHZA LX

ISIN code LU1625225666

Settlement date Trade Date + 3 Days

Morningstar Rating™ ****

Invesco Pan European High Income Fund

Z-Acc Shares

28 February 2022

This marketing communication is for Professional investors in Continental European countries as defined in the important information section. Investors should read the legal documents prior to investing. This document may also be used by financial intermediaries in the United States as defined in the important information section.

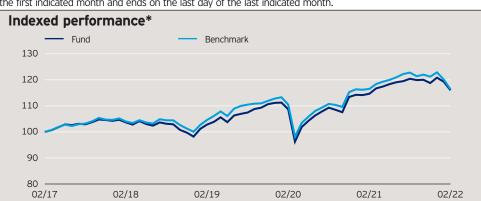
Risk Warnings

For complete information on risks, refer to the legal documents. The value of investments and any income will fluctuate (this may partly be the result of exchange rate fluctuations) and investors may not get back the full amount invested. Debt instruments are exposed to credit risk which is the ability of the borrower to repay the interest and capital on the redemption date. Changes in interest rates will result in fluctuations in the value of the fund. The fund uses derivatives (complex instruments) for investment purposes, which may result in the fund being significantly leveraged and may result in large fluctuations in the value of the fund. The Fund may invest in a dynamic way across assets/asset classes, which may result in periodic changes in the risk profile, underperformance and/or higher transaction costs. The fund may invest in distressed securities which carry a significant risk of capital loss. The fund may invest in contingent convertible bonds which may result in significant risk of capital loss based on certain trigger events. Investments in debt instruments which are of lower credit quality may result in large fluctuations in the value of the

Fund Strategy

A flexible fund that is focused on generating high level of income together with long-term capital growth from bonds and equities. Within the bond portion, the bias is towards investing in higheryielding bonds across a broad range of sectors, particularly financials. To increase the opportunities for dividend income and potential capital growth, the fund also holds an allocation to European equities. The fund managers also use cash and government bonds to manage downside risk.

Past performance does not predict future returns. The performance period shown here starts on the last day of the first indicated month and ends on the last day of the last indicated month.



Cumulative performance*					
in %	YTD	1 month	1 year	3 years	5 years
Fund	-4.00	-2.76	1.17	12.80	15.98
Benchmark	-5.31	-3.16	-0.14	11.23	16.36
Quartile ranking	2	4	1	1	1
Absolute ranking	39/89	70/89	19/83	6/76	4/66
MStar Category: EAA Fund	d EUR Cautious Allo				

Calendar year perfe	ormance*				
in %	2017	2018	2019	2020	2021
Fund	6.33	-5.82	13.19	2.78	5.76
Benchmark	6.25	-4.34	12.71	3.15	5.60

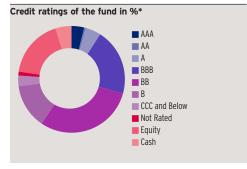
Standardised rolling 12 month performance*										
	02.12	02.13	02.14	02.15	02.16	02.17	02.18	02.19	02.20	02.21
in %	02.13	02.14	02.15	02.16	02.17	02.18	02.19	02.20	02.21	02.22
Fund	15.33	14.54	9.84	-7.32	12.32	3.64	-0.79	5.70	5.49	1.17
Benchmark	12.95	10.74	9.65	-4.74	11.05	3.99	0.59	5.60	5.47	-0.14

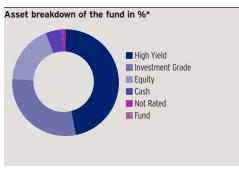
The performance data shown does not take account of the commissions and costs incurred on the issue and redemption of units. Returns may increase or decrease as a result of currency fluctuations. The investment concerns the acquisition of units in a fund and not in a given underlying asset. As at 2 August 2021, this is now the Primary share class for this fund. As this share class was launched on 28 June 2017, for the periods prior to that, performance figures are that of the A share class, without any adjustment for fees.

Invesco Pan European High Income Fund

Z-Acc Shares

28 February 2022





NAV and fees
Current NAV EUR 11.28
12 month price high EUR 11.80 (05/01/2022)
12 month price low EUR 11.17 (01/03/2021)
Minimum investment ¹ EUR 1,000
Entry charge Up to 5.00%
Annual management fee 0.62%
Ongoing charges ² 0.89%

Top 10 Equity Holdings (%)	, -
	Fund
Sanofi	0.74
Total	0.69
Muenchener Rueckversicherungs-Gesellschaft	0.64
Roche NES	0.60
Deutsche Telekom	0.57
AstraZeneca	0.54
UPM-Kymmene	0.52
CaixaBank	0.51
Capgemini	0.48
Nestle	0.46
Credit ratings*	
(average rating: BB)	:- 0/
ΑΑΑ	in %
AA	0.5
A	4.7
BBB	20.2
BB	30.2
В	13.5
CCC and Below	3.2
Not Rated	1.2
Equity	17.8
Cash	4.9
Yield %*	
rieiu 70°	

3.40

Gross Redemption Yield

Top 10 Bond Issuers (9	6)*
	Fund
Unicredit	2 50
Intesa	2 16
HSBC	1.90
Enel	1 79
Santander	1 66
United States	1.47
KFW	1.35
Lloyds	1.34
Telecom Italia	1.31
VW	1.27
Asset breakdown.	
Asset breakdown*	in %
High Vield	46.0
High Yield	46.9
High Yield Investment Grade	46.9 29.3
High Yield Investment Grade Equity Cash	46.9 29.3 17.8
High Yield Investment Grade Equity Cash Not Rated	46.9 29.3 17.8 4.9
High Yield Investment Grade Equity Cash	46.9 29.3 17.8 4.9
High Yield Investment Grade Equity Cash Not Rated	46.9 29.3 17.8 4.9
High Yield Investment Grade Equity Cash Not Rated Fund	46.9 29.3 17.8 4.9

Invesco Pan European High Income Fund

Z-Acc Shares 28 February 2022

Important Information

¹The minimum investment amounts are: USD 1,500 / EUR 1,000 / GBP 1,000 / CHF 1,500 / SEK 10,000. Please contact us or refer to the most up to date Prospectus for details of minimum investment amounts in other currencies.

²The ongoing charges figure is based on annualised expenses for the period ending August 2021. This figure may vary from year to year. It excludes portfolio transaction costs except in the case of an entry or exit charge paid by the Fund when buying or selling shares/units in another fund.

This marketing communication is for discussion purposes only and is exclusively for use by Professional investors in Continental Europe. For the purpose of the distribution of this document, Continental Europe is defined as Austria, Belgium, Switzerland, Germany, Spain, Finland, France, Greece, Italy, Luxembourg, Netherlands, Norway, Portugal, Sweden. It is not intended for and should not be distributed to, or relied upon, by the public. This is marketing material and not intended as a recommendation to buy or sell any particular asset class, security or strategy. Regulatory requirements that require impartiality of investment/investment strategy recommendations are therefore not applicable nor are any prohibitions to trade before publication. By accepting this document, you consent to communicate with us in English, unless you inform us otherwise. Data as at 28 February 2022, unless otherwise stated.

Previous Benchmarks: Mstar GIF OS EUR Cautious Allocation up to 29 February 2020 and 20% MSCI Europe ex UK | 35% Barclays Pan European Agg (Eur Hedged) | 45% ICE BoA EUR HY up to 13 October 2021. Where individuals or the business have expressed opinions, they are based on current market conditions, they may differ from those of other investment professionals and are subject to change without notice. This marketing communication is not an invitation to subscribe for shares in the fund and is by way of information only, it should not be considered financial advice. Persons interested in acquiring the fund should inform themselves as to (i) the legal requirements in the countries of their nationality, residence, ordinary residence or domicile; (ii) any foreign exchange controls and (iii) any relevant tax consequences. This does not constitute an offer or solicitation by anyone in any jurisdiction in which such an offer is not authorised or to any person to whom it is unlawful to make such an offer or solicitation. As with all investments, there are associated risks. This document is by way of information only. Asset management services are provided by Invesco in accordance with appropriate local legislation and regulations. The fund is available only in jurisdictions where its promotion and sale is permitted. Not all share classes of this fund may be available for public sale in all jurisdictions and not all share classes are the same nor do they necessarily suit every investor. Fee structure and minimum investment levels may vary dependent on share class chosen. Please check the most recent version of the fund prospectus in relation to the criteria for the individual share classes and contact your local Invesco office for full details of the fund registration status in your jurisdiction. Forecasts are not reliable indicators of future performance. The yields shown are expressed as a % per annum of the current NAV of the fund. They are an estimate for the next 12 months, assuming that the fund's portfolio remains unchanged and there are no defaults or deferrals of coupon payments or capital repayments. Cash income is estimated coupons from bonds. The gross current yield is an indication of the expected cash income over the next 12 months. The estimated gross redemption yield is a longer-term picture indicating expected annual total return. This means that in addition to expected cash income, it includes the amortised annual value of unrealised capital gains or losses of bond holdings currently held by the fund, calculated with reference to their current market price and expected redemption value made upon maturity of the bonds. Neither of the yields is guaranteed. Nor do they reflect the fund charges or the entry charge of the fund. Investors may be subject to tax on distributions. For more information on our funds and the relevant risks, please refer to the share class-specific Key Investor Information Documents (available in local language), the Annual or Interim Reports, the Prospectus, and constituent documents, available from www.invesco.eu. A summary of investor rights is available in English from www.invescomanagementcompany.lu. The management company may terminate marketing arrangements. Please be advised that the information provided in this document is referring to this share class exclusively. The fund is domiciled in Luxembourg.

© 2022 Morningstar. All rights reserved. The information contained herein: (1) is proprietary to Morningstar and/or its content providers; (2) may not be copied or distributed; and (3) is not warranted to be accurate, complete or timely. Neither Morningstar nor its content providers are responsible for any damages or losses arising from any use of this information.

Additional information for Continental Europe: Issued by Invesco Management S.A., President Building, 37A Avenue JF Kennedy, L-1855 Luxembourg, regulated by the Commission de Surveillance du Secteur Financier, Luxembourg. Italy: The fund's share class is registered in Italy for Professional Investors only and not for public distribution. The marketing of the fund to Retail Clients is therefore currently forbidden. Switzerland: Issued in Switzerland by Invesco Asset Management (Schweiz) AG, Talacker 34, 8001 Zurich, Switzerland, who acts as representative for the funds distributed in Switzerland. Paying agent for the funds distributed in Switzerland: BNP PARIBAS SECURITIES SERVICES, Paris, succursale de Zurich, Selnaustrasse 16, CH-8002 Zürich.

Additional information for Financial Intermediaries in the United States: This document is intended for distribution to US financial intermediaries for informational purposes and in relation to their activities with offshore clients only. The Funds are not registered under any US securities law, and may not be offered or sold directly or indirectly in the US, its territories or possessions, nor to any US persons, citizens or residents. The Fund must not be marketed on US soil. This does not constitute a recommendation of any investment strategy or product for a particular investor. Investors should consult a financial professional before making any investment decisions. Issued in the US by Invesco Distributors, Inc., 11 Greenway Plaza, Suite 1000, Houston, Texas 77046, USA. Invesco Distributors, Inc. is the appointed US sub-distributor of the Invesco Funds, SICAV. All entities are indirect, wholly owned subsidiaries of Invesco Ltd.

Invesco Pan European High Income Fund

Z-Acc Shares

28 February 2022

Invesco's Commitment to ESG Investing

At Invesco, we've been implementing ESG strategies for more than 30 years, with an approach that is both investor-led and investor-driven. We integrate ESG risk and opportunity factors directly into our investment decisions across asset classes. We believe that incorporating environmental, social and governance (ESG) practices into our investment activities can positively impact the value we provide clients – and help ensure a sustainable environment for future generations.

SFDR (Sustainable Finance Disclosure Regulation)

The Fund complies with Article 8 with respect to the EU's Sustainable Finance Disclosure Regulation*. As such, the fund promotes, among other characteristics, environmental or social characteristics or a combination of those characteristics. In addition, the companies in which the fund invests follow good governance practices. *Regulation (EU) 2019/2088 on sustainability - related disclosures in the financial services sector.

Exclusion Framework

The Fund embeds an exclusionary framework to specific activities based on UN Global Compact, severe governmental sanctions, revenue thresholds for certain activities linked to environmental and/or social criteria, as well as ensuring that companies follow good governance practices. The list of activities and their thresholds are listed below:

UN Global Compact	- Non-Compliant		
Country sanctions	- Severe violations		
Controversial weapons	- 0% of revenue including companies involved in the manufacture of nuclear warheads or whole nuclear missiles outside of the Non-Proliferation Treaty (NPT)		
Coal	- Thermal Coal extraction: >=5% of revenue - Thermal Coal Power Generation: >=10% of revenue		
Unconventional oil & gas	- >= 5% of revenue on each of the following: Artic oil & gas exploration; Oil sands extraction; Shale energy extraction;		
Tobacco	- Tobacco Products production: >=5% of revenue - Tobacco related products and services: >=5% of revenue		
Others	- Recreational cannabis: >=5% of revenue		
Good governance	 Ensure that companies follow good governance practices in the areas of sound management structures, employee relations, remuneration and tax compliance 		

Any investment decision should take into account all the characteristics of the fund as described in the legal documents. For sustainability related aspects, please refer to: https://www.invescomanagementcompany.lu.

At Invesco we have looked to put in place minimum safeguards across multiple sub-funds of Invesco Funds (as listed above) to allow them to meet Article 8 requirements of the SFDR Regulation as of 2 November 2021. To be classified as a so-called Article 8 product, the sub-funds need to promote, among other things, environmental and/or social characteristics while also ensuring that investee companies follow good governance practices. In order to meet such requirements, it was determined that we would look to exclude certain activities based on certain thresholds, which may be updated from time to time. For further details please refer to the website of the management company at https://www.invescomanagementcompany.lu.

As noted above this is a proprietary framework developed by Invesco in line with Article 8 requirements of the Regulation (EU) 2019/2088 on sustainability. The framework is developed, maintained and monitored by Invesco. In order to assess companies against the noted criteria, Invesco uses a combination of Sustainalytics and ISS (Institutional Shareholder Services) to assess compliance, however, this can be supplemented with other service providers where appropriate. While there is a broad coverage across the various systems, there is no one system that has complete coverage of the entire investment universe. As a result, investment teams will be responsible for conducting an assessment of companies for which data is not available, under the appropriate supervision and oversight of our investment compliance and ESG teams.