


# T. ROWE PRICE FUNDS SICAV

# European High Yield Bond Fund — Class Ax

Figures shown in Euros As at 31 March 2024



Portfolio Manager: Michael Della Vedova Managed Fund Since: 2011







### INVESTMENT OBJECTIVE

To maximise the value of its shares through both growth in the value of, and income from, its investments.

# **INVESTMENT PROCESS**

The fund is actively managed and invests mainly in a diversified portfolio of high yield corporate bonds that are denominated in European currencies Although the fund does not have sustainable investment as an objective, the promotion of environmental and/or social characteristics is achieved through the fund's commitment to maintain at least 10% of the value of its portfolio invested in Sustainable Investments, as defined by the SFDR. In addition to the E/S characteristics promoted, the fund also applies the investment manager's proprietary responsible screen (the T. Rowe Price Responsible Exclusion List). The fund may use derivatives for hedging, efficient portfolio management and investment purposes. The fund may also use derivatives to create synthetic short positions in debt securities and credit indices. For full investment objective and policy details refer to the prospectus. The manager is not constrained by the fund's benchmark.

# Past performance is not a reliable indicator of future performance.

2009

PERFORMANCE						Annualised		
(NAV, total return)	Inception Date	One Month	Three Months	Year-to-Date	One Year	Three Years	Five Years	Since Inception
Class Ax	23 Aug 2017	-1.19%	-0.02%	-0.02%	9.33%	-0.96%	1.46%	0.72%
ICE BofA European Curr. HY Constr. Excl. Subord.		0.42%	1.73%	1.73%	11.10%	0.93%	2.50%	2.33%

# ANNUAL PERFORMANCE

	Mar 14 -	Mar 15 -	Mar 16 -	Mar 17 -	Mar 18 -	Mar 19 -	Mar 20 -	Mar 21 -	Mar 22 -	Mar 23 -
(NAV, total return)	Mar 15	Mar 16	Mar 17	Mar 18	Mar 19	Mar 20	Mar 21	Mar 22	Mar 23	Mar 24
Class Ax	-	-	-	-	-1.60%	-11.31%	24.81%	-2.83%	-8.56%	9.33%
ICE BofA European Curr. HY Constr. Excl. Subord.	-	-	-	-	2.25%	-9.87%	22.10%	-3.06%	-4.53%	11.10%

Source for performance: T. Rowe Price, Fund performance is calculated using the official NAV with distributions reinvested, if any, Sales charges, taxes and other locally applied costs have not been deducted and if applicable, they will reduce the performance figures.

Index returns are shown with gross income reinvested.

The manager is not constrained by the fund's benchmark(s), which is (are) used for performance comparison purposes only.

The investment policy of the fund changed as at 1 October 2022, with the addition of a minimum commitment to sustainable investments. The performance prior to this date was achieved without this consideration.

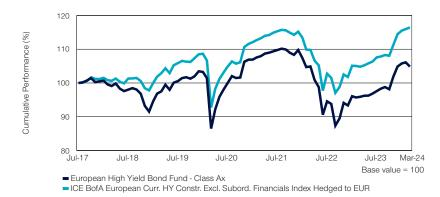
KEY FUND RISKS
Credit - Credit risk arises when an issuer's financial health deteriorates and/or it fails to fulfill its financial obligations to the fund. Default - Default risk may occur if the issuers of certain bonds become unable or unwilling to make payments on their bonds. Derivatives - derivatives may result in losses that are significantly greater than the cost of the derivative. Distressed or defaulted debt - Distressed or defaulted debt securities may bear substantially higher degree of risks linked to recovery, liquidity and valuation. High yield bond - High yield debt securities are generally subject to greater risk of issuer debt restructuring or default, higher liquidity risk and greater sensitivity to market conditions. Interest rate - Interest rate risk is the potential for losses in fixed-income investments as a result of unexpected changes in interest rates. Liquidity - Liquidity risk may result in securities becoming hard to value or trade within a desired timeframe at a fair price. Total return swap - Total return swap contracts may expose the fund to additional risks, including market, counterparty and operational risks as well as risks linked to the use of collateral arrangements.

# **FUND OVERVIEW**

Inception Date of Fund	20 Sep 2011
Inception Date - Class Ax	23 Aug 2017
Base Currency of Fund	EUR
Share Class Currency	EUR
Categories of Shares	Distributing
Total Fund Assets	€79.5 million
Number of Issues	110
Percent in Cash	0.1%
Ongoing Charges - based on financial year ending 31 Mar 2024	1.32%
Maximum Initial Charge	5.00%
Minimum Investment	€1000
Morningstar Category™	EAA Fund EUR High Yield Bond
Class Ax - ISIN Code	LU1670771028
Class Ax - Bloomberg Code	TREHAXE LX

Past performance is not a reliable indicator of future performance.

# **HISTORICAL PERFORMANCE**



Past performance is not a reliable indicator of future performance. Source for performance: T. Rowe Price. Fund performance is calculated using the official NAV with distributions reinvested, if any. Sales charges, taxes and other locally applied costs have not been deducted and if applicable, they will reduce the performance figures. The manager is not constrained by the fund's benchmark(s), which is (are) used for performance comparison purposes only.

### **TOP 10 ISSUERS**

Issuer	Industry	% of Fund
Iliad Holding SASU	Telecom - Wireline Integrated & Services	3.7
ALTICE FINCO SA	Telecom - Wireline Integrated & Services	2.6
Bracken MidCo1	Financial Services	2.3
Kane Bidco	Financial Services	2.2
Forvia	Automotive	2.1
BMC Software	Technology & Electronics	2.1
ProGroup	Forest Products	2.0
Schaeffler	Automotive	1.9
Verde Bidco	Services	1.9
Telefonica	Telecom - Wireline Integrated & Services	1.9

# **GEOGRAPHIC DIVERSIFICATION (TOP 15)**

5.20 S				
Country	% of Fund	Fund vs. Comparator Benchmark		
United Kingdom	28.2	12.2		
Italy	12.5	1.2		
United States	12.4	2.6		
France	10.2	-6.0		
Germany	9.2	-0.9		
Netherlands	8.6	5.1		
Luxembourg	5.2	1.4		
Spain	3.7	-5.0		
Sweden	1.8	-1.7		
Israel	1.6	0.1		
Austria	1.3	1.0		
Romania	1.3	0.8		
Poland	1.2	-0.1		
Serbia	1.2	0.6		
Australia	0.6	0.5		

# **DISTRIBUTION INFORMATION**

Intended frequency	Monthly
Last Distribution Date(ex-dividend)	19 March 2024
Amount Per Share	0.033114
Annualised Dividend Yield	5.35%

Annualised Dividend Yield (%) = (Distribution Rate / Ex-Date NAV) x Intended Frequency in a Year x 100.

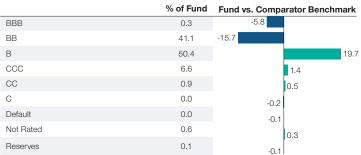
The Annualised Dividend Yield is calculated using the latest dividend distribution and may be different to the actual annual dividend yield. Distribution amounts of less than USD 250 will be reinvested in additional share classes of the fund. A positive Annualised Dividend Yield does not imply a positive return.

# **INDUSTRY DIVERSIFICATION (TOP 15)**

Industry	% of Fund	Fund vs. Comparator Benchmark
Telecom - Wireline Integrated & Services	15.1	3.3
Services	14.3	6.0
Automotive	11.5	2.5
Financial Services	10.1	6.0
Leisure	7.3	5.2
Healthcare	5.1	-2.5
Retail	4.8	-1.5
Cable & Satellite TV	4.2	2.9
Technology & Electronics	3.8	0.7
Media	3.0	1.6
Basic Industry	3.0	2.3
Building & Construction	2.7	1.6
Chemicals	2.3	-0.5
Capital Goods	2.3	0.3
Forestry/Paper	2.0	1.4

Source: ICE BofAML. T. Rowe Price uses a blend of the benchmark's Sector Level 3 and Sector Level 4 classifications with T. Rowe Price nomenclature.

# **CREDIT QUALITY DIVERSIFICATION**



Credit ratings for the securities held in the fund are provided by Moody's, Standard & Poor's and Fitch and are converted to the Standard & Poor's nomenclature. A rating of "AAA" represents the highest-rated securities, and a rating of "D" represents the lowest-rated securities. When a rating is available from all three agencies, the median rating is used. If there are two ratings, the lower rating is used and if only one rating is available, that rating is used. If a rating is not available, the security is classified as Not Rated (NR). The rating of the underlying investment vehicle is used to determine the creditworthiness of credit default swaps and sovereign securities. The fund is not rated by any agency. U.S. Government Agency securities, if any, may include conventional pass-through securities and collateralized mortgage obligations. This category may include rated and unrated securities.

INVEST WITH CONFIDENCE®

### **GENERAL FUND RISKS**

General fund risks - to be read in conjunction with the fund specific risks above. Counterparty - Counterparty risk may materialise if an entity with which the fund does business becomes unwilling or unable to meet its obligations to the fund. ESG and sustainability - ESG and Sustainability risk may result in a material negative impact on the value of an investment and performance of the fund. Geographic concentration - Geographic concentration is may result in performance being more strongly affected by any social, political, economic, environmental or market conditions affecting those countries or regions in which the Fund's assets are concentrated. Hedging - Hedging measures involve costs and may work imperfectly, may not be feasible at times, or may fail completely. Investment fund - Investing in funds involves certain risks an investor would not face if investing in markets directly. Management - Management risk may result in potential conflicts of interest relating to the obligations of the investment manager. Market - Market risk may subject the fund to experience losses caused by unexpected changes in a wide variety of factors. Operational risk may cause losses as a result of incidents caused by people, systems, and/or processes.

### IMPORTANT INFORMATION

The Funds are sub-funds of the T. Rowe Price Funds SICAV, a Luxembourg investment company with variable capital which is registered with Commission de Surveillance du Secteur Financier and which qualifies as an undertaking for collective investment in transferable securities ("UCITS"). Full details of the objectives, investment policies, risks and sustainability information are located in the prospectus which is available with the key investor information documents (KIID) and/or key information document (KID) in English and in an official language of the jurisdictions in which the Funds are registered for public sale, together with the articles of incorporation and annual and semi-annual reports (together "Fund Documents"). Any decision to invest should be made on the basis of the Fund Documents which are available free of charge from the local representative, local information/paying agent or from authorised distributors. They can also be found along with a summary of investor rights in English at www.funds.troweprice.com. The Management Company reserves the right to terminate marketing arrangements. The latest fund prices are available online from Morninostar.

This material, including any statements, information, data and content contained within it and any materials, information, images, links, graphics or recording provided in conjunction with this material are being furnished by T. Rowe Price for general informational and/or marketing purposes only. The material is not intended for use by persons in jurisdictions which prohibit or restrict the distribution of the material and in certain countries the material is provided upon specific request. Under no circumstances should the material, in whole or in part, be copied or redistributed without consent from T. Rowe Price. The material does not constitute a distribution, an offer, an invitation, recommendation or solicitation to sell or buy any securities in any jurisdiction.

not constitute a distribution, an offer, an invitation, recommendation or solicitation to sell or buy any securities in any jurisdiction.

Please contact an investment adviser for information and advice on the legal, regulatory and tax consequences of an investment in the Fund. If you invest through a third party provider you should consult them directly, as charges performance and terms and terms and conditions may differ materially.

charges, performance and terms and conditions may differ materially.

Additional information for: Investors in the UK: Investors are advised that all, or most of, the protections offered by the UK regulatory system are not available and that compensation will not be available to them under the UK Financial Services Compensation Scheme. Investors in Austria: Paying agent. Raiffeisen Bank International AG, Am Stadtpark 9, A-1030 Wien. Fund Documents are available free of charge from the paying agent. EEA - Unless indicated otherwise this material is issued and approved by T. Rowe Price (Luxembourg) Management S.à r.l. 35 Boulevard du Prince Henri L-1724 Luxembourg which is authorised and regulated by the Luxembourg Commission de Surveillance du Secteur Financier. Issued to retail investors by financial intermediaries only.

UK - This material is issued and approved by T. Rowe Price International Ltd, Warwick Court, 5 Paternoster Square, London, EC4M 7DX which is authorised and regulated by the UK Financial Conduct Authority. Issued to retail investors by financial intermediaries only.

Switzerland - Issued in Switzerland by T. Rowe Price (Switzerland) GmbH, Talstrasse 65, 6th Floor, 8001 Zurich, Switzerland. First Independent Fund Services Ltd, Klausstrasse 33, CH-8008 Zurich is Representative in Switzerland. Helvetische Bank AG, Seefeldstrasse 215, CH-8008 Zurich is the Paying Agent in Switzerland.

The sub-funds of the T. Rowe Price SICAV are not available to US persons, as defined under Rule 902(k) of the United States Securities Act of 1933, as amended ("Securities Act"). The shares of the funds have not been

The sub-funds of the T. Howe Price SICAV are not available to US persons, as defined under Rule 902(k) of the United States Securities Act of 1933, as amended ("Securities Act"). The shares of the funds have not been nor will they be registered under the Securities Act or under any State securities law. In addition the funds will not be registered under the United States Investment Company Act of 1940 (the "1940 Act"), as amended and the investors will not be entitled to the benefits of the 1940 Act. Provided to global firms in the US by T. Rowe Price Investment Services, Inc.

© 2024 T. Rowe Price. All Rights Reserved. T. ROWE PRICE, INVEST WITH CONFIDENCE and the Bighorn Sheep design are, collectively and/or apart, trademarks of T. Rowe Price Group, Inc.

### ADDITIONAL INFORMATION

© 2024 Morningstar. All Rights Reserved. The information contained herein: (1) is proprietary to Morningstar and/or its content providers; (2) may not be copied or distributed; and (3) is not warranted to be accurate, complete or timely. Neither Morningstar nor its content providers are responsible for any damages or losses arising from any use of this information. Past performance is no guarantee of future results. For further information on ratings methodology please visit www.morningstar.com

ICE Data Indices, LLC ("ICE DATA"), is used with permission. ICE DATA, ITS AFFILIATES AND THEIR RESPECTIVE THIRD-PARTY SUPPLIERS DISCLAIM ANY AND ALL WARRANTIES AND REPRESENTATIONS, EXPRESS AND/OR IMPLIED, INCLUDING ANY WARRANTIES OF MERCHANTABILITY OR FITNESS FOR A PARTICULAR PURPOSE OR USE, INCLUDING THE INDICES, INDEX DATA AND ANY DATA INCLUDED IN, RELATED TO, OR DERIVED THEREFROM. NEITHER ICE DATA, ITS AFFILIATES NOR THEIR RESPECTIVE THIRD-PARTY SUPPLIERS SHALL BE SUBJECT TO ANY DAMAGES OR LIABILITY WITH RESPECT TO THE ADEQUACY, ACCURACY, TIMELINESS OR COMPLETENESS OF THE INDICES OR THE INDEX DATA OR ANY COMPONENT THEREOF, AND THE INDICES AND INDEX DATA AND ALL COMPONENTS THEREOF ARE PROVIDED ON AN "AS IS" BASIS AND YOUR USE IS AT YOUR OWN RISK. ICE DATA, ITS AFFILIATES AND THEIR RESPECTIVE THIRD-PARTY SUPPLIERS DO NOT SPONSOR, ENDORSE, OR RECOMMEND T. ROWE PRICE OR ANY OF ITS PRODUCTS OR SERVICES.

Source & Copyright: Citywire. The Fund manager is rated by Citywire based on the manager's 3 year risk adjusted performance. For further information on ratings methodology please visit www.aboutcitywire.com Certain numbers in this report may not add due to rounding and/or the exclusion of cash.

Fund Assets, holdings-based analytics (excluding portfolio turnover), and portfolio attribution are calculated using T. Rowe Price's internal Investment Book of Records (IBOR). Due to timing and accounting methodology

differences, IBOR data may differ from the Accounting Book of Records (ABOR) data provided by the Fund's accountant.

202109-1854972 3/4

# **GLOSSARY**

**Accumulating shares** – A class of common stock given to shareholders of a company instead of, or in addition to, a dividend. They are usually given to gain a tax advantage.

**Asset Backed Security (ABS)** – A security whose income payments and capital value are derived from and secured against a specified pool of underlying assets.

**Comparator Benchmark** – A stock market index that can be used to analyze the allocation, risk and return of a fund, also known in the industry as a performance benchmark.

Custom Benchmark - Any benchmark customised to meet a client's investment goals.

Controversial weapons – What constitutes a controversial weapon varies by region, country and institution. However, some categories are included in international conventions such as the Mine Ban Treaty and the Convention on Cluster Munitions. The categories currently covered include antipersonnel mines, biological weapons, chemical weapons, cluster munitions, depleted uranium ammunition and armor, incendiary weapons, nuclear weapons and white phosphorus weapons.

**Coupon** – A document that shows proof of legal ownership of a share certificate or a bearer bond certificate and is presented to claim the owner's entitlement to dividends or interest paid out on a security.

Credit Quality – A measure of a bond issuer's ability to repay its debt interest and principal in a timely manner, and as such is an indicator of credit risk. Credit rating agencies issue credit quality ratings that indicate the riskiness of firms in the credit market.

**Derivatives** – A contract whose value is most commonly based on the price movement of an underlying financial asset, such as a bond, stock, commodity, currency, interest rate or market index. Derivatives can be used to speculate on a movement in the underlying assets, hedge a position, or give leverage to a holding. The most common types are futures, forwards, swaps and onlines

**Diversification** – A risk management strategy that mixes a variety of investments in a portfolio. A diversified fund holds different asset types and investment instruments in order to limit exposure to any single asset or risk.

**Distributing shares** – This type of stock entitles the shareholder to a dividend agreed at the company's annual general meeting.

**Environmental Sustainability Characteristics** – Features of a product, company activity or regulations that indicate a responsibility to conserve natural resources and protect global ecosystems for current and future generations.

**ESG** – The acronym for environmental, social and governance. ESG standards are applied to a company's operations so that socially conscious investors can screen potential investments. A company's performance as a steward of nature is assessed under E; a company's treatment of employees, suppliers, customers and the community it operates in are assessed under S; and G covers a company's leadership, executive pay, audits, internal controls and shareholder rights.

**Exclusion List** – A list of companies, industries or countries that are excluded from a fund based on ESG factors or risks. Screens based on ESG criteria can be applied to portfolios as a standalone approach, or in combination with other styles, such as thematic investing or integrating ESG into the investment process.

**Hedging** – An investment technique whereby an investor or trader takes on a new risk that offsets an existing one, such as a possible adverse change in an exchange rate, interest rate, stock, bond or commodity price.

Impact Investing – An investment strategy that aims to produce a financial return while also creating a positive social or environmental impact.

Maturity - The agreed date on which the life of a transaction, financial instrument or investment ends. Maturity is often used in conjunction with deposits, foreign exchange trades, forward transactions, interest rate and commodity swaps, options, loans and fixed instruments.

Maximum Initial Charges – The maximum level of permitted sales charges paid to an intermediary when an investment is made in a fund. The charges cover administration, marketing and other costs.

**Mortgage-Backed Security (MBS)** – A type of asset backed security that is secured against a mortgage or collection of mortgages.

Morningstar Category – A classification of a fund based on its investment style as measured by underlying holdings in the portfolio over three years. If the fund is new and has no portfolio, Morningstar will estimate where it will fall before assigning a more permanent category.

**NAV (net asset value per share)** – The closing market value of the securities owned in the portfolio plus all other assets such as cash, minus liabilities, divided by the total number of shares outstanding.

Ongoing Charges – The ongoing charges is a figure published annually by an investment company, covering the annual cost of investing in a fund. They include payments for investment management, administration, custody of assets and the costs of independent oversight functions.

Spread Duration – This measures the sensitivity of the price of a security to changes in its credit spread. The spread is the difference between the yield of a security and the yield of a benchmark rate, such as a cash interest rate or government bond yield.

Sustainability Indicators – They are summary measures used in monitoring and reporting on environmental and social conditions, helping with the assessment of progress towards sustainability.

**Total Return** – The return on an investment of a specified period, including price appreciation or depreciation plus any reinvested income, expressed as an average annual compound rate of return.

Cumulative Return: The actual return of an investment for a specified period. A cumulative return does not indicate how much the value of the investment may have fluctuated during the period. For example, a fund could have a 10-year positive cumulative return despite experiencing some negative years during that time.

Average Annual: This is always hypothetical and should not be confused with actual year-by-year results. It smoothes out the variations in annual performance to tell you what constant year-by-year return would have produced the investment's actual cumulative return. This gives one an idea of an investment's annual contribution to your portfolio, provided you held it for the entire period.

**Volatility** – This measures swings in the price of an asset. The more volatile the price, the riskier the security.

Yield to Maturity – Yield to maturity (YTM) is the total return anticipated on a bond held to maturity. YTM is considered a long-term bond yield but is expressed as an annual rate.

Yield to Worst – Yield to worst (YTW) is a measure of the lowest possible yield on a bond whose contract includes provisions that would allow the issuer to close it out before it matures. YTW helps investors manage risks and ensure that specific income requirements will still be met even in the worst scenarios.