### This is a marketing communication

### **Aegon Emerging Markets Debt Fund I EUR**



### Factsheet as of 31 May 2022

### **Fund objective**

The fund seeks a competitive total return through investment in the fixed income securities of sovereign, government-related, and corporate issuers located in emerging countries. The product is team-managed and utilizes an investment process centered around top-down evaluation of sovereign countries supplemented by bottom-up, fundamental research. The fund seeks to add value over the course of credit, economic, and political cycles by effectively pricing risk, and managing country, sector, issuer, and credit-quality allocations, particularly to higherrisk countries, in anticipation of market inflection points.



### **Key facts**

#### **Fund launch** 26 September 2017 Performance<sup>4</sup> Share class launch Sector Fixed Income Investor type Institutional **Dividend** Open End **Structure** Listed No **Fund structure UCITS** IE00BZCNV198 Fund base currency USD

399,052,816 **Total Fund size Share class EUR** 

currency

637 Share class size Price<sup>1</sup> 10.61 **Participations** Securities lending<sup>2</sup>

> Revenue 0.00 bps 4.44 % **Assets lent**

### Costs<sup>3</sup>

Management fee	0.62 %
Service fee	0.08 %
OCF	0.58 %
Entry fee	0.35 %
Exit fee	0.35 %

The service fee is inversely scaled related to the fund size. The maximum applicable service fee is presented.

Aegon Asset Management applies partial ADL (Anti-Dilution Levy) which implies that the NAV of a fund is adjusted with the exit or entry fee only if the net cash flow exceeds a pre-determined limit.

The cost of investing will impact your investment. The return will be reduced by the fees and expenses that may be incurred in managing the investment. Fees may have a compounding effect

### **Performance**

22 September 2017 Past performance does not predict future returns.

	1m	3m	Ytd	Зу	5y	SI
Fund Gross return (%)	-1.41	-2.31	-9.32	-0.12	-	1.91
Fund Net return (%)	-1.46	-2.46	-9.55	-0.74	-	1.28
Benchmark (%)	-1.50	-1.88	-9.80	-0.80	-	1.54
Tracking error ex post (%)	-	-	-	1.97	-	1.66
Information ratio	-	-	-	0.03	-	-0.15

#### **Benchmark**

JP Morgan Emerging Markets Bond Index Global Diversified

### **Cumulative performance**



The cumulative performance is based on total return data excluding management, service and entry or exit fees.

Look for information on the current price at www.aegonam.com

<sup>&</sup>lt;sup>2</sup> Securities lending contributes to the performance of the Fund. The Fund receives 72% of the total proceeds from securities lending. The costs for providing and conducting the securities lending program are charged by Aegon Asset Management and partners and are already deducted from these proceeds. These proceeds are an estimation. The exact amount is known three weeks after month end.

Source: Aegon Asset Management. Ongoing charges based on actual expenses over the year 2021.

<sup>&</sup>lt;sup>4</sup> Annualized (for periods longer than one year).

### Discrete annual performance

Past performance does not predict future returns.

12 months to	May 22	May 21	May 20	May 19	May 18	May 17	May 16	May 15	May 14	May 13
Fund Gross return (%)	-2.51	3.40	-1.17	11.98	-	-	-	-	-	-
Fund Net return (%)	-3.11	2.76	-1.77	11.28	-	-	-	-	-	-
Benchmark (%)	-3.78	0.90	0.56	12.56	-	-	-	-	-	-
Tracking error ex post (%)	1.47	0.96	2.90	1.26	-	-	-	-	-	-
Information ratio	0.47	1.91	-0.80	-0.90	-	-	-	-	-	-

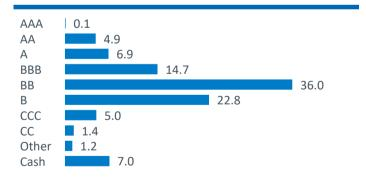
### **Sector allocation (%)**

Government Related		68.8
Financials	6.9	
Energy	6.1	
Communication Services	3.0	
Consumer Discretionary	2.6	
Industrials	2.6	
Treasuries	2.2	
Utilities	0.7	
Other	0.0	
Cash	7.0	

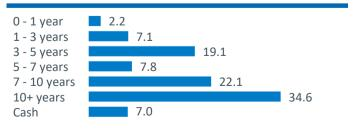
### **Currency allocation (%)**

	Pre hedge	Post hedge
USD	98.5	98.5
EUR	-1.9	-1.9
Other	3.4	3.4
Total	100.0	100.0

### Rating allocation (%)



### **Maturity breakdown (%)**



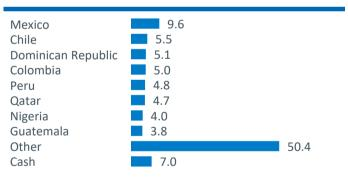
### Top 10 holdings (%)

State Of Qatar 5.103% 23/04/2048	4.7
Republic Of Peru 2.783% 23/01/2031	3.6
Republic Of Colombia 3.125% 15/04/2031	2.9
Republic Of Angola 8.250% 09/05/2028	2.5
Republic Of Chile 3.100% 22/01/2061	2.5
Dominican Republic 4.875% 23/09/2032	2.4
Republic Of Ecuador 1.000% 02/03/2033	2.1
Fed Republic Of Brazil 3.875% 12/06/2030	1.7
Uzbek Industrial And Con 5.750% 02/12/2024	1.7
Mongolia Intl Bond 8.750% 09/03/2024	1.7

# **Asset allocation (%)**

Fixed Income Bonds			93.0
Derivatives	-0.0		
Cash		7.0	

## **Country allocation (%)**



#### Disclaime

For Professional Investors only and not to be distributed to or relied upon by retail clients.

This is a marketing communication. Please refer to the Prospectus of the Fund and to the Key Investor Information Document before making any final investment decisions. The relevant documents can be found at aegonam.com. The principal risk of this product is the loss of capital.

Past performance does not predict future returns. Outcomes, including the payment of income, are not guaranteed.

Costs may increase or decrease as a result of currency and exchange rate fluctuations.

All data is sourced to Aegon Asset Management unless otherwise stated. The document is accurate at the time of writing but is subject to change without notice. Data attributed to a third party ("3rd Party Data") is proprietary to that third party and/or other suppliers (the "Data Owner") and is used by Aegon Investment Management B.V. under license. 3rd Party Data: (i) may not be copied or distributed; and (ii) is not warranted to be accurate, complete or timely. None of the Data Owner, Aegon Investment Management B.V. or any other person connected to, or from whom Aegon Investment Management B.V. sources, 3rd Party Data is liable for any losses or liabilities arising from use of 3rd Party Data.

Aegon Asset Management Europe ICAV is an umbrella type open-ended investment company with variable capital, registered in the Republic of Ireland (Company No. C153036) at 25-28 North Wall Quay, International Financial Services Centre, Dublin 1. Board of Directors: M. Kirby, S.Donald and B. Wright. Aegon Asset Management Europe ICAV is regulated by the Central Bank of Ireland. Aegon Investment Management B.V. is the investment manager and promoter for Aegon Asset management Europe ICAV. Aegon Asset Management UK plc is an appointed sub-promoter for Aegon Asset management Europe ICAV.

Aegon Asset Management UK plc is authorized and regulated by the Financial Conduct Authority. Aegon Investment Management B.V. is registered with the Netherlands Authority for the Financial Markets as a licensed fund management company. On the basis of its fund management license Aegon Investment Management B.V. is also authorized to provide individual portfolio management and advisory services.