July 29, 2022

Spain



CREDIT SUIS ESG Integration ESG aware

Credit Suisse (Lux) Floating Rate Credit Fund

a subfund of CS Investment Funds 1 - Class UA USD

Investment policy

The fund invests predominantly in fixed income securities, with strategies rotating between various areas of the fixed income market, including developed and emerging markets, securitized bonds and sub-investment grade, to exploit changing opportunities, while seeking to minimize duration risk. It may apply derivative instruments to reduce the interest rate risk of debt instruments with extended maturity, targeting a duration between zero and one and a half years. The fund seeks to achieve a target return of SOFR plus 250 basis points p.a. on average over the full credit cvcle.

Repositioning as per 01.11.2017. (Old Fund name: CS (Lux) Global Securitized Bond Fund)

Fund facts

Fund manager	Harald K	loos, Romeo Sakac
Fund manager since	a 11.11	.2016, 01.08.2017
Location		Zurich, Zurich
Management	Credit Suisse	Fund Management
company		S.A.
Fund domicile		Luxembourg
Fund currency		USD
Close of financial ye	ar	31. Oct
Total net assets (in I	millions)	553,12
Inception date		30.11.2017
Management fee p.a	a. ²⁾	0,60%
Ongoing charge ²⁾		0,85%
Performance fee (U	S Pool) in %	None
Hurdle Rate		-
Benchmark (BM)		No Benchmark
Swinging single price	ing (SSP) 4)	Yes
Unit class		Category UA
		(distribution)
Unit class currency		USD
ISIN number		LU1699966872
Bloomberg ticker		CSFRUAU LX
Net Asset Value		95,72
Distribution Frequer	псу	Quarterly
Last distribution		07.06.2022
Distribution value		0,51
Redemptions		Daily
4) For more details	, please ref	er to the relevant

chapter "Net Asset Value" of the Fund's prospectus.

Duration and yield

	Fund
Yield to maturity in % ³⁾	5,14
Average remaining term to maturity in years	3,89
Modified duration in years	0,29
*The shown yield to maturity is calculated	as of

29.07.2022 and does not take into account costs, changes in the portfolio, market fluctuations and po-tential defaults. The yield to maturity is an indication only and is subject to change.

Fund statistics 1 year

Annualized volatility in % Maximum drawdown in % 5) Maximum drawdow		tility in %			4,60	6,51
Ma	ximum drawo	down in % ⁵⁾		-	7,43	-8,56
5)	Maximum	drawdown	is	the	most	negative

3 years

cumulative return over a given time period.

Net performance in USD (rebased to 100) and yearly performance

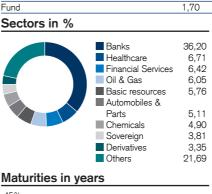
Past performance does not predict future returns. Neither simulated nor historical performance is a reliable indicator for current or future performance.

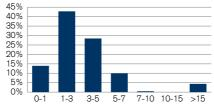


1 month 3 months

1,16

Net performance in USD





Currencies in %

	before hedging	after hedging
USD	68,06	100,00
EUR	31,13	-
GBP	0,81	-
CHF	0,00	-
NOK	0,00	-
AUD	0,00	-

Asset Allocation in % 6)

14,12
3,81
4,72
6,96
31,40
38,99

6) This is an indicative asset allocation which may change over time.

3,4 AAA BBB 33,3 BB 32,6 В 3,5 AA 7,4 A 16,4 Others 3,4 Default Probability Weighted Average Credit Rating = Ba1/BB+

1 year

-5,22

3 years

2.50

5 years

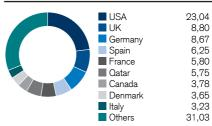
Linear Weighted Average Credit Rating = BBB-

Countries in %

YTD

-5,85

Credit ratings in %



Number of holdings

Fund	166

Top 10 holdings in %

Position	as % of assets
US Treasury	3,81
Jyske Bank	1,80
La Banque Postale	1,80
Toronto Dominion	1,80
Qatar National Bank	1,79
Export Development	1,26
Euroclear Bank	1,00
Stillwater Mining	0,94
Societe Generale	0,91
Synchrony Financial	0,91
Total	16,02

ESG Integration (ESG aware): This product undertakes investments that explicitly assess and integrate the sustainability characteristics of companies in the investment

process. 1) The fund's risk and reward profile shows the variations in value an investment in this fund would have undergone over the past five years, whereby simulated performance data is used in the case of missing history. The fund's risk rating may change in the future. Please note, higher possible gains generally also mean higher possible losses. The lowest risk category does not mean that the fund is risk free. 2) If the currency of a financial product and/or its costs is different from your reference currency, the return and cost may increase or decrease as a result of currency functions

fluctuations. Asset Allocation presented on this page may change over time.

3) Yield to Maturity calculated in share class currency.

Credit Suisse (Lux) Floating Rate Credit Fund

a subfund of CS Investment Funds 1 - Class UA USD

ESG stands for environmental (E), social (S), and governance (G). For further information about the ESG investment criteria and the sustainability-related aspects of the fund please consider the legal and regulatory documents of the fund (such as, e.g., the prospectus) and visit credit-suisse.com/esg. In addition to sustainability-related aspects, the decision to invest in the fund should take into account all objectives and characteristics of the fund as described in its prospectus, or in the information which is to be disclosed to investors in accordance with applicable regulations.



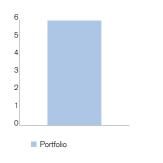
ESG Breakdown 10)	Score		
Overall Score	7,1		
Environment	5,5		
Climate Change	6,5		
Env. Opportunities	5,5		
Natural Capital	4,2		
Pollution & Waste	3,7		
Social	5,0		
Human Capital	5,4		
Product Liability	4,2		
Social Opportunities	4,5		
Stakeholder Opposition	6,0		
Governance	5.5		

ESG Controversies Flag 11)



Low Carbon Transition Score ¹³⁾

Portfolio: 5,9



Portfolio Summary 8)

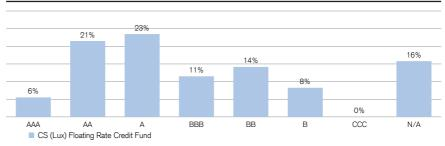
This fund promotes environmental, social and governance (ESG) characteristics (within the meaning of Art. 8 of Regulation (EU) 2019/2088). It applies the CSAM Sustainable Investing Policy (www.credit-suisse.com/esg) to combine the most material ESG factors with traditional financial analysis to calculate an ESG integrated credit rating, which serves as the basis for a bottom-up security selection process.

Applied ESG Characteristics 9)

ESG Benchmark Exclusion Criteria ESG Integration ☑ Engagement □ Proxy Voting

CREDIT SUIS

ESG Rating in Percent 12)

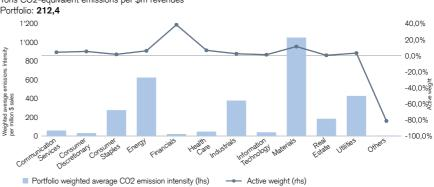


Top 10 Holdings

Holding Name	Weight	ESG Rating	Cont.Flag	Е	s	G
United States Of America	3,8%	А				
Jyske Bank A/S	1,8%	AAA		1 A 1		
Toronto Dominion (South East Asia)	1,8%	AA				
La Banque Postale Sa	1,8%	А				
Qatar National Bank Opsc	1,8%	AA			1 A 1	
Export Development Canada	1,3%	AA				
Euroclear Bank Sa/Nv	1,0%	N/A				
Stillwater Mining Company	0,9%	BB				
Societe Generale	0,9%	AAA				
Synchrony Financial	0,9%	А				

Carbon Emission Intensity 14)

Tons CO2-equivalent emissions per \$m revenues



Legend

7) ESG Rating which is provided by MSCI ESG, is measured on a scale from AAA (highest rating) to CCC (lowest rating). The rating is based on the underlying company's exposure to industry specific sustainability risks and their ability to mitigate those risks relative to their peers. The overall portfolio rating is calculated on an industry relative basis while the underlying individual E,S and G ratings are absolute. Hence, the overall rating cannot be seen as an average of the individual E, S and G ratings.

8) For more information on the applied norms-based exclusions please refer to: www.svvk-asir.ch © In the absence of suitable and/or liquid equity index futures on ESG indices, the Sub-Fund / Fund may use equity index futures, which refer to traditional indices (non-ESG) in order to reduce various risks, for efficient portfolio management and as a way to gain or reduce market exposure.

9) For further information on the methodology applied to assess the ESG characteristics of the investments, please refer to www.msci.com/our-solutions/esg-investing/ 10) The Overall ESG Quality Score does not correspond directly to the presented underlying Environment, Social and Governance Pillar scores. The Pillar scores are derived on an absolute basis, while the Overall ESG Quality Score is adjusted to reflect the industry-specific level of sustainability risk exposure. Since Pillar scores are absolute, and Overall scores are relative, the first cannot be averaged to derive the latter. ESG Themes represent a break-down of individual E, S and G scores. All scores and its' components are rated on a scale of 0-10 (provided by MSCI), where 0 is very poor and 10 is very good.

11) ESG Controversies Flag is designed to provide timely and consistent assessments of ESG controversies involving publicly traded companies and fixed income issuers. A controversy case is typically a one-off event such as an environmental oil spill, an accident, or allegations such as safety issues in a production facility. The colour indicator, which spans from red to green, indicates the most severe involvement (red) to the least involved (green) in any controversies. The grey colour indicates where data is unavailable.

12) ESG Ratings represents the ESG Rating breakdown in percentage in an absolute view or relative to a benchmark.

13) Low Carbon Transition Score is based on a multi-dimensional risks and opportunities assessment and considers both predominant and secondary risks a company faces. The scale ranges from 0-10 (with 10 representing a potential leader) and is industry agnostic and represents an absolute assessment of a company's position vis-à-vis the transition. On a portfolio level, individual scores are aggregated and compared to the benchmark (if existent).

14) Carbon Intensities compares the weighted average emissions intensity per million \$ sales (broken down by GICS sector) between the portfolio and the benchmark. It also displays active GICS sector weights.

Potential risks

The Fund's risk and reward profile does not reflect the risk inherent in future circumstances that differ from what the Fund has experienced in the recent past. This includes the following events which are rare but can have a large impact.

- Credit risk: Issuers of assets held by the Fund may not pay income or repay capital when due. The Fund's investments generally have low credit risk. Liquidity risk: Assets cannot necessarily be sold at limited cost in an adequately short timeframe. However, this Fund's investments should generally have good liquidity.
- Counterparty risk: Bankruptcy or insolvency of the Fund's derivative counterparties may lead to payment or delivery default. The Subfund will endeavor to mitigate this risk by the receipt of financial collateral given as guarantees.
- Operational risk: Deficient processes, technical failures or catastrophic events may cause losses. Political and Legal risks: Investments are exposed to changes of rules and standards applied by a specific country. This includes restrictions on currency convertibility, the imposing of taxes or controls on transactions, the limitations of property rights or other legal risks
- Sustainability risks: Sustainability risks are environmental, social or governance events or conditions can have a material negative effect on the return, depending on the relevant sector, industry and company exposure.

The investment promoted in this marketing material concerns the acquisition of units or shares in a fund and not of any underlying assets. The underlying assets are owned by the fund only.

The full offering documentations including complete information on risks may be obtained free of charge from a Credit Suisse representative or where available via FundSearch (credit-suisse.com/fundsearch).

Data sources as of July 29, 2022: Credit Suisse, otherwise specified

Important Information

This material constitutes marketing material of Credit Suisse Group AG and/or its affiliates (hereafter "CS").

This material does not constitute or form part of an offer or invitation to issue or sell, or of a solicitation of an offer to subscribe or buy, any securities or other financial instruments, or enter into any other financial transaction, nor does it constitute an inducement or incitement to participate in any product, offering or investment.

This marketing material is not a contractually binding document or an information document required by any legislative provision

Nothing in this material constitutes investment research or investment advice and may not be relied upon. It is not tailored to your individual circumstances, or otherwise constitutes a personal recommendation, and is not sufficient to take an investment decision.

The information and views expressed herein are those of CS at the time of writing and are subject to change at any time without notice. They are derived from sources believed to be reliable.

CS provides no guarantee with regard to the content and completeness of the information and where legally possible does not accept any liability for losses that might arise from making use of the information. If nothing is indicated to the contrary, all figures are unaudited. The information provided herein is for the exclusive use of the recipient. The information provided in this material may change after the date of this material without notice and CS has no obligation to update the information.

This material may contain information that is licensed and/or protected under intellectual property rights of the licensors and property right holders. Nothing in this material shall be construed to impose any liability on the licensors or property right holders. Unauthorised copying of the information of the licensors or property right holders is strictly prohibited

The full offering documentation including, the prospectus or offering memorandum, the Key Investor Information Document (KIID), the Key Information Document (KID), the fund rules, as well as the annual and bi-annual reports ("Full offering documentation"), as the case may be, may be obtained free of charge in one of the languages listed below from the legal entity/entities indicated below and where available via FundSearch (credit-suisse.com/fundsearch).

Information on your local distributors, representatives, information agent, paying agent, if any, and your local contacts in respect of the investment product(s) can be found below. The only legally binding terms of any investment product described in this material, including risk considerations, objectives, charges and expenses are set forth in the prospectus, offering memorandum, subscription documents, fund contract and/or any other fund governing documents.

For a full description of the features of the products mentioned in this material as well as a full description of the opportunities, risks, and costs associated with the respective products, please refer to the relevant underlying securities prospectuses, sales prospectuses, or other additional product documents, which we will be pleased to provide to you at any time upon request.

The investment promoted in this marketing material concerns the acquisition of units or shares in a fund and not of any underlying assets. The underlying assets are owned by the fund only.

This material may not be forwarded or distributed to any other person and may not be reproduced. Any forwarding, distribution or reproduction is unauthorized and may result in a violation of the U.S. Securities Act of 1933, as amended (the "Securities Act"). The securities referred to herein have not been, and will not be, registered under the Securities Act, or the securities laws of any states of the United States and, subject to certain exceptions, the securities may not be offered, pledged, sold or otherwise transferred within the United States or to, or for the benefit or account of, U.S. persons.

In addition, there may be conflicts of interest with regard to the investment.

In connection with the provision of services, Credit Suisse AG and/or its affiliates may pay third parties or receive from third parties, as part of their fee or otherwise, a one-time or recurring fee (e.g., issuing commissions, placement commissions or trailer fees).

Prospective investors should independently and carefully assess (with their tax, legal and financial advisers) the specific risks described in available materials, and applicable legal, regulatory, credit, tax and accounting consequences prior to making any investment decision.

The alternative investment fund manager or the (UCITS) management company, as applicable, may decide to terminate local arrangements for the marketing of the shares/units of a fund, including terminating registrations or notifications with the local supervisory authority. A summary of investor rights for investing into European Economic Area domiciled investment funds managed or sponsored by Credit Suisse Asset Management can be obtained in English via www.credit-suisse.com/am/regulatory-information, local laws relating to investor rights may apply.

Copyright © 2022 Credit Suisse Group AG and/or its affiliates. All rights reserved.

Spain : Distributor - if this material is distributed by: Credit Suisse AG, Sucursal en España*, Calle Ayala 42, 28001 Madrid, España Regulator / Supervisor legal entity: Comisión Nacional del Mercado de Valores ("CNMV"), Edison, 4, 28006 Madrid, Spain, Tel: 34 91 585 15 00, Website:

https://www.cnmv.es/

*Legal entity, from which the full offering documentation, the key investor information document (KIID), the fund rules, as well as the annual and bi-annual reports, if any, may be obtained free of charge