

UBAM - EM SUSTAINABLE SOVEREIGN BOND

Class AC USD (capitalisation share)

Factsheet | June 2022

FUND CHARACTERISTICS				
Fund domicile	LUXEMBOURG			
Currency	USD			
NAV	87.40			
Duration	6.56			
YTW *	8.77 %			
Fund's AUM	USD 13.92 mio			
Track record since	05 September 2017			
Minimum investment	-			
Subscription	Daily			
Redemption	Daily			
Price publication	www.ubp.com			
Management fee	1.30 %			
Number of holdings	59			
ISIN	LU1668152827			
Telekurs	37811624			
Bloomberg ticker	UBEMSAU LX			
Index	JPM EMBI Global Diversified - RI - USD			

The benchmark is for information purposes only. The investment objective does not aim at replicating the henchmark

(*)Yield-to-worst in the base currency. Weighted average methodology



potentially lower rewards					potent	ially hig	her rew	ards
	1	2	3	4	5	6	7	

SPECIFIC RISKS

Full details of risks are disclosed in the chapter 'Risk Factors' in the prospectus

	Fund	Index
ESG Quality Score	4.33	3.20
Environmental	5.64	4.96
Social	5.19	5.10
Governance	5.04	4.62
Weighted Average Carbon Intensity*	245.56	15/5 76

Source: @2022 MSCI ESG Research LLC - Reproduced by permission. The MSCI methodology, used to calculate the ESG quality score, was changed in April 2019.
*(tons CO2e/\$M Sales) - corporate issuers
**(tons CO2e/\$M GDP Nominal) - sovereign issuers

ABOUT THE FUND

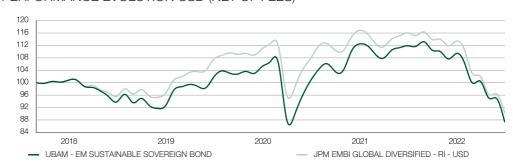
The Fund seeks to grow your capital and generate income primarily by investing in fixed or variable rate bonds in hard currency such (but not limited to) EUR and USD issued by Public Authorities or quasi sovereign which are domiciled in emerging countries or economically linked, directly or indirectly to an issuer domiciled in an emerging country or linked to emerging country risk. Exposure to these bonds can be direct or made through CDS (Credit Default Swap) and/or CDX (Credit Default Swap on Indices).

The Fund will invest a minimum of 2/3 of its net assets in products with a minimum rating of B- (S&P or FITCH), B3 (Moody's) or an equivalent rating by another rating agency and up to 1/3 of the net assets in products with a minimum rating of CCC+ (S&P or FITCH), Caa1 (Moody's) or an equivalent rating by another rating agency, including maximum 10 % of the net assets in sovereign or quasi sovereign bonds with a minimum rating of CCC- (S&P or FITCH), Caa3 (Moody's) or an equivalent rating by another rating agency.

It is an actively managed, well diversified portfolio mainly made up of securities denominated in US Dollars and Euros

The Fund may invest up to: - 100% of its net assets in Emerging markets - 100% of its net assets in High yield - 20% of its net assets in corporate bondsOverall, up to 20% of the Fund's investments may be carried out in emerging countries' currencies.

PERFORMANCE EVOLUTION USD (NET OF FEES)



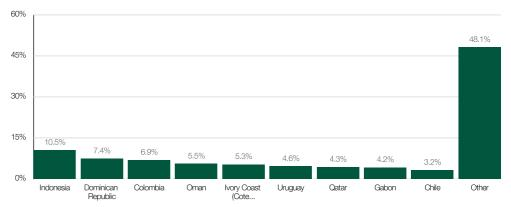
Performance over 5 years or since inception. Source of data: UBP. Exchange rate fluctuations can have a positive or a negative impact or performance. Past performance is not a reliable indicator of future results. The value of investments can fall as well as rise.

PERFORMANCE HISTORY USD (NET OF FEES)

	YTD	2021	2020	2019	2018	2017
UBAM - EM SUSTAINABLE SOVEREIGN BOND	-20.12 %	-2.72 %	6.82 %	13.72 %	-8.16 %	0.82 %
JPM EMBI GLOBAL DIVERSIFIED - RI - USD	-20.31 %	-1.69 %	5.26 %	14.96 %	-4.21 %	0.89 %
	June 2022	3 months	1 year	3 years	5 years	Since inception
UBAM - EM SUSTAINABLE SOVEREIGN BOND	-7.86 %	-12.98 %	-21.88 %	-14.10 %		-12.60 %
JPM EMBI GLOBAL DIVERSIFIED - RI - USD	-6.21 %	-11.43 %	-21.22 %	-14.87 %		-8.46 %

Since launch. Source of data: UBP. Exchange rate fluctuations can have a positive or a negative impact on performance. Past performance is not a reliable indicator of future results. The value of investments can fall as well as rise. Past performance figures are stated in the currency of the share class and calculated with dividends reinvested; they are free of ongoing charges. The calculation does not take into account sales commissions and other fees, taxes and applicable costs to be paid by the investor. For example, with an investment of EUR 100, the actual investment would amount to EUR 99 in the case of an entrance fee of 1%. At investor level, additional costs may also be incurred (e. g. front-end load or custody fee charged by the financial intermediary).

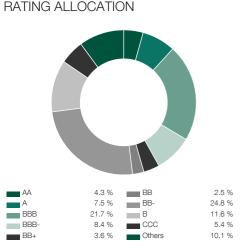
COUNTRY BREAKDOWN



UBAM - EM SUSTAINABLE SOVEREIGN BOND

Source of data: UBF

UBAM - EM SUSTAINABLE SOVEREIGN BOND



Source	of data	. LIDD

MAIN HOLDINGS			
Asset	Coupon	Maturity	Fund weight
INDONESIA (REPUBLIC OF)	3.4%	18.09.2029	6.1%
COLOMBIA (REPUBLIC OF)	4.5%	15.03.2029	5.7%
GABON REPUBLIC OF (GOVERNMENT)	7.0%	24.11.2031	4.2%
DOMINICAN REPUBLIC (GOVERNMENT)	7.5%	30.04.2044	3.4%
OMAN SULTANATE OF (GOVERNMENT)	6.3%	25.01.2031	2.9%
QATAR (STATE OF)	3.3%	02.06.2026	2.9%
DOMINICAN REPUBLIC (GOVERNMENT)	6.0%	25.01.2027	2.8%
COTE D IVOIRE (REPUBLIC OF)	5.9%	17.10.2031	2.8%
INDONESIA (REPUBLIC OF)	3.1%	12.03.2051	2.6%
COTE D IVOIRE (REPUBLIC OF)	4.9%	30.01.2032	2.5%

PORTFOLIO COMPOSITION - MONTHLY EVOLUTION

	June	May	April	March	February
Weight of the top ten holdings	35.89 %	28.30 %	27.41 %	28.01 %	27.20 %
Number of holdings	59	59	60	61	64
				Sc	ource of data: UBP

Italy

ADMINISTRATION

Management Company

UBP Asset Management (Europe) S.A., 287-289, route d'Arlon, L-1150 Luxembourg

General distributor, Swiss representative and Swiss paying agent

Union Bancaire Privée, UBP SA, 96-98 rue du Rhône, CH-1211 Geneva 1

Administrative agent, registrar and transfer agent

CACEIS Bank Luxembourg Branch, 5, allée Scheffer, L-2520 Luxembourg

Custodian bank

BNP Paribas Securities Services Luxembourg Branch 60 avenue J.F. Kennedy, L-1855 Luxembourg

Deloitte Audit S.à.r.l, 20 Boulevard de Kockelscheuer, L-1821 Luxembourg

Legal form

UBAM is a Luxembourg SICAV (UCITS, Part I of the Luxembourg law of 17/12/2010)

REGISTRATION AND DOCUMENTATION

Countries where Distribution is Authorised

Depending on the country, certain share classes may or may not be registered for public distribution. The registered share classes are recorded in a Key Investor Information Document (KIID). Investors are invited to inform themselves about the registered share classes or to request copies of the relevant KIIDs from the fund's headquarters, the general distributor (Union Bancaire Privée, UBP SA, Geneva), or from the local representative for their country.

Registered Office UBP Asset Management (Europe) S.A., 287-289, route d'Arlon, L-1150 Luxembourg

Representatives

Erste Bank der Österreichischen Sparkassen AG, 21 Graben, A-1010 Wien Austria

Belgium Caceis Belgium Fund Administration Service & Technology Network Belgium, Avenue du Port

86 C, b320, B-1000 Bruxelles

France Caceis Bank, 1-3, Place Valhubert, F-75206 Paris Cedex 13

Germany Sal. Oppenheim Jr. & Cie. KGaA, 4 Unter Sachsenhausen, D-50667 Köln

State Street Bank S.p.A., con sede legale in Via Ferrante Aporti, 10, 20125 Milano Allfunds Bank S.A., via Santa Margherita 7, 20121 Milano BNP Paribas Securities Services, Succursale di Milano, con sede in Milano, Piazza Lina Bo

Bardi 3, 20124 Milano

Singapore Union Bancaire Privée, UBP SA, Singapore branch, Level 38, One Raffles Quay, North Tower,

Spain

Allfunds Banks S.a., 57 Nuria, E-28034 Madrid UBP Gestion Institutional S.A., Avenida Diagonal 520 2°, 2a-B, E-08006 Barcelona

Sweden Skandinaviska Enskilda Banken AB (PUBL) ("SEB"), 106 40 Stockholm Switzerland Union Bancaire Privée, UBP SA, 96-98 rue du Rhône, CH-1211 Genève 1

Union Bancaire Privée, 26 St James's Square, London SW1Y 4JH United Kingdom OTHER COUNTRIES Countries where distribution is authorised: Denmark, Finland, Netherlands, Norway

GLOSSARY

Benchmark

Index used as basis for measuring the performance of an investment fund. Also called reference index or comparison index.

Derivatives are financial instruments whose prices depend on the price movements in a reference variable, known as the underlying. Underlying assets may be shares, equity indices, government bonds, currencies, interest rates, commodities like wheat and gold, or Indices, government bonds, currencies, interest rates, commodities like wheat and gold, or also swaps. Derivative financial instruments may be unconditional forward transactions or they may be options. They are traded either on futures and options exchanges on standardised terms, or over-the-counter (OTC) on freely negotiated terms. Changes in the price of the underlying lead in certain situations to considerably higher price fluctuations in the derivative. Derivatives can be used to hedge against financial risks, to speculate on price changes (trading) or to take advantage of price differences between markets (arbitrage). markets (arbitrage).

Duration is the average time to payout. This key figure is used to measure the influence of interest rate movements on the price of a bond or bond fund. Duration is defined in years (e. g. 3-year duration means that the value of a bond would increase by 3% if interest rates fall by 1% and vice versa).

High-yield bond

Bonds with high interest rates and high risk exposure. The issuers of such securities are often companies with a low credit rating.

A fund for high-yield bonds (i.e. bonds with low credit ratings).

Investment grade

A rating provides information about the creditworthiness of a debtor. The higher the rating, the less likely the debtor is to default. A distinction is made between high-quality (investment grade) and speculative bonds (high-yield or junk bonds). For investment-grade bonds, Standard & Poor's issues ratings from AAA to BBB, while Moody's ratings range from Aaa to Baa.

Credit default swap (CDS)

Credit default swap (CDS) is a kind of insurance against the risk of credit default. Upon conclusion of a credit default swap agreement, the protection seller pledges himself to pay compensation to the protection buyer if a specified credit event occurs (eg default or late payment). In return, the protection seller receives a premium. The amount of the CDS premium depends primarily on the creditworthiness of the reference debtor, the definition of the credit event and the maturity of the contract.

THIS IS A MARKETING DOCUMENT. It reflects the opinion of Union Bancaire Privée, UBP SA or any entity of the UBP Group (hereinafter "UBP") as of the date of issue. It is not intended for distribution, publication, or use in any jurisdiction where such distribution, publication, or use would be unlawful, nor is it directed at any person or entity at which it would be unlawful to direct

such a document.

This document has been made on a best-effort basis, is furnished for information purposes only and does not constitute an offer or a recommendation to purchase or sell any security, unless otherwise provided for in the present disclaimer. The opinions herein do not take into account individual investors' circumstances, objectives, or needs. Each investor must make his own independent decisions regarding any securities or financial instruments mentioned herein. Before entering into any transaction, each investor is urged to consider the suitability of the transaction is a present of the present disclaims and the suitability of the transaction is a present of the present disclaims. in relation to his particular circumstances and to independently review, with professional advisors as necessary, the specific risks incurred, in particular at financial, regulatory and tax levels. The information and analysis contained herein has been based on sources believed to be reliable. However, UBP does not guarantee its timeliness, accuracy, or completeness, nor does it accept any liability for any loss or damage resulting from its use. All information and opinions are subject to change without notice. **PAST PERFORMANCE IS NO GUARANTEE OF CURRENT OR FUTURE RETURNS.** This document has not been produced by UBP's financial analysts and is not to be considered as financial research. The investments mentioned

Source of data: UBF

UBAM - EM SUSTAINABLE SOVEREIGN BOND

herein may be subject to risks that are difficult to quantify and to integrate into the valuation of investments.

The present document constitutes neither an offer nor a solicitation to subscribe for shares in the fund(s) or sub-fund(s) mentioned, in any jurisdiction where such an offer or solicitation would not be authorised, or to any person to whom it would be unlawful to make such an offer or solicitation. It does not replace the prospectus or any other legal documents that can be obtained free of charge from the registered office of the funds.

Any subscriptions not based on the fund's latest prospectus, KIID or annual or semi-annual reports shall not be acceptable. This document is confidential and intended only for the use of the person to whom it was delivered. This document may not be reproduced (in whole or in part) or delivered to any other person without the prior written approval of UBP. The Swiss representative and paying agent is Union Bancaire Privée, UBP SA, 96-98, rue du Rhône, P.O. Box 1320, 1211 Geneva 1, Switzerland (UBP). The prospectus, articles of association, KIID and annual and semi-annual reports may be obtained free of charge from UBP as well as from UBP Asset Management (Europe) SA, 287-289 route d'Arlon, 1150 Luxembourg, Grand

Duchy of Luxembourg.

In Switzerland, UBP is authorised and regulated by the Swiss Financial Market Supervisory Authority (FINMA); in the United Kingdom, it is authorised by the Prudential Regulation Authority (PRA) and regulated by the Financial Conduct Authority (FCA).