abrdn SICAV I - Euro Government Bond Fund



This is a marketing communication. Please refer to the Prospectus of the UCITS/Information document and the Key Investor Information Document (KIID) or Key Information Document (KID) as applicable before making any final investment decisions.

A Acc FUR

30 November 2023

Objective

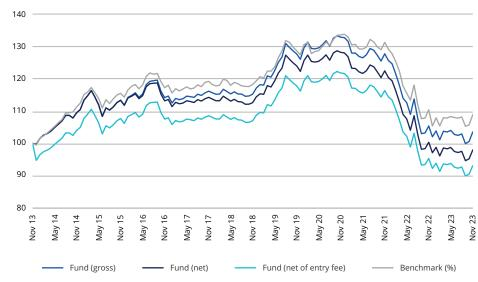
The Fund aims to achieve a combination of income and growth by investing in bonds (which are like loans that can pay a fixed or variable interest rate) issued by governments in Europe and priced in Euros.

The Fund aims to outperform the Bloomberg Euro Aggregate Treasury Bond Index (EUR) benchmark (before

Portfolio securities

- The Fund invests at least two-thirds of its assets in Euro denominated bonds issued by governments or government related bodies.
- The Fund will maintain a Euro currency exposure of at least 80% at all times.
- The Fund may have up to 10% exposure to European Emerging Market countries.
- Bonds will typically have investment grade ratings. Up to 10% of the Fund may be invested in Sub-Investment Grade bonds.

Performance



Cumulative and annualised performance

	1 month	6 months	Year to date	1 year	3 years (p.a.)	5 years (p.a.)	10 years (p.a.)
Fund (gross) (%)	2,94	-0,47	1,48	-1,77	-8,00	-2,13	n/a
Fund (net) (%)	2,88	-0,79	0,89	-2,39	-8,59	-2,75	-0,21
Fund (net of entry fee) (%)	-2,26	-5,75	-4,16	-7,27	-10,14	-3,75	-0,72
Benchmark (%)	3,01	0,55	3,36	-1,38	-6,60	-1,64	0,86

Discrete annual returns - year to 30/11

	2023	2022	2021	2020	2019	2018	2017	2016	2015	2014
Fund (gross) (%)	-1,77	-17,55	-3,86	4,08	10,81	-0,79	1,76	0,71	1,03	0,00
Fund (net) (%)	-2,39	-18,08	-4,48	3,41	10,10	-1,44	0,96	-0,17	3,56	9,46
Fund (net of entry fee) (%)	-7,27	-22,17	-9,25	-1,76	4,59	-6,37	-4,09	-5,16	-1,62	3,99
Benchmark (%)	-1,38	-15,92	-1,73	3,83	8,80	-0,79	1,68	1,51	3,82	11,26

Performance Data: Share Class A Acc EUR

Benchmark history: Benchmark – Bloomberg Euro Aggregate Treasury Bond Index (EUR)

Source: Lipper. Basis: Total Return, NAV to NAV, net of annual charges, gross income reinvested, (EUR). Performance prior to the launch date is based on the performance of Aberdeen Global II - Euro Government Bond Fund A-2

EUR Acc LU0513834514 which merged into this share class on 08/12/2017.
Costs may increase or decrease as a result of currency and exchange rate fluctuations. This may impact what you might get back. "Fund (Net)" refers to the actual unit price performance of the shareclass shown; "Fund (Gross)" adds back charges such as the annual management charge to present performance on the same basis as the Benchmark / Benchmark / portfolio constraining benchmark. All return data includes investment management fees, operational charges and expenses, and assumes the reinvestment of all distributions. The returns provided do not reflect the initial sales charge and, if included, the performance shown would be lower.

Net of Entry Fee is Fund Net after taking into account the maximum initial charge and costs incurred at fund level. The customer level accruing costs (e.g. custody account fees or brokerage fees) and the front-end load are not taken into account and, if included, the performance shown would be lower.

Past performance does not predict future returns.

Key facts	
Fund manager(s)	Patrick ODonnell
Fund managers start date	08 December 2017
Fund launch date	08 December 2017
Share class launch date	08 December 2017
Management company	abrdn Investments Luxembourg S.A.
Fund size	EUR 61,2m
Number of holdings	90
Benchmark	Bloomberg Euro Aggregate Treasury Bond Index (EUR)
Yield to maturity exc derivatives ¹	3.45%
Entry charge (up to) ²	5,00%
Annual management charge	0,60%
Ongoing charge figure ³	0,76%
Minimum initial investment	USD 1.000 or currency equivalent
Fund type	SICAV
Valuation point	13:00 (LUX time)
Base currency	EUR
Share class currency	EUR
Sedol	BDFG7J1
ISIN	LU1646950771
Bloomberg	AGEGA2A LX
Citicode	CN61
Reuters	LP68450711
Valoren	38960634

Risk and reward profile

Lower risk Typically lower rewards			ds Typ	Higher risk Typically higher rewards				
1	2	3	4	5	6	7		

A2H6YQ Luxembourg

This indicator reflects the volatility of the fund's share price over the last five years. See the relevant UCITS Key Investor Information Document (KIID) or PRIIP Key Information Document for details.

Key risks

WKN

Domicile

- (a) The value of investments and the income from them can fall and investors may get back less than the amount invested.
- (b) The fund invests in securities which are subject to the risk that the issuer may default on interest or capital payments.
- (c) The fund price can go up or down daily for a variety of reasons including changes in interest rates, inflation expectations or the perceived credit quality of individual countries or securities.

Investor Service + 352 4640 1 0820

www.abrdn.com

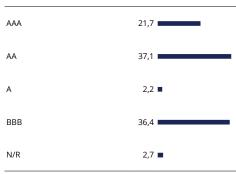
Management process

- The Fund is actively managed.
- The benchmark is used as a reference point for portfolio construction and as a basis for setting risk constraints.
- In order to achieve its objective, the Fund will take positions whose weightings diverge from the benchmark or invest in securities which are not included in the benchmark. The investments of the Fund may deviate significantly from the components and their weightings in the benchmark.
- Due to the Fund's risk constraints, its performance profile is not ordinarily expected to deviate significantly from
- that of the benchmark over the longer term.
 abrdn integrate environmental, social and governance (ESG) considerations within the investment process. Details of the Fixed Income ESG Integration Approach are published at www.abrdn.com under "Sustainable Investing".

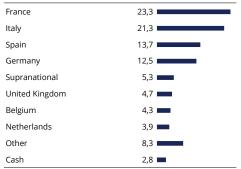
Top Ten Holdings

rop ren riolanigs	
France (Govt of) 0.75% 2028	6,0
Italy Buoni Poliennali Del Tesoro 1.5% 2025	5,2
Italy (Govt of) 1.65% 2032	4,4
Italy (Govt of) 2.050% 2027	4,1
Spain (Govt of) 0% 2025	4,0
France (Govt of) 0% 2031	3,7
Germany (Govt of) 0.5% 2026	3,6
France (Govt of) 0.5% 2025	3,5
United Kingdom 4.5% 2028	3,4
Spain (Govt of) 1.45% 2027	2,7
Assets in top ten holdings	40,6

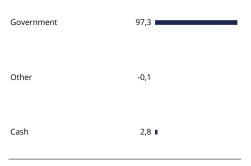
Credit rating (%)



Country (%)



Composition by asset (%)



Source: abrdn 30/11/2023

Figures may not always sum to 100 due to rounding.

- (d) Convertible securities are investments that can be changed into another form upon certain triggers. As such, they can exhibit credit, equity and fixed interest risk. Contingent convertible securities (CoCos) are similar to convertible securities but have additional triggers which mean that they are more vulnerable to losses and volatile price movements and hence become less liquid.
- (e) The use of derivatives carries the risk of reduced liquidity, substantial loss and increased volatility in adverse market conditions, such as a failure amongst market participants. The use of derivatives may result in the fund being leveraged (where market exposure and thus the potential for loss by the fund exceeds the amount it has invested) and in these market conditions the effect of leverage will be to magnify losses.

Risk stats

Alpha [^]	-1,02
Benchmark Volatility (SD) [^]	6,95
Beta [^]	1,06
Fund Volatility (SD) [^]	7,45
Information Ratio [^]	-1,11
R-Squared [^]	0,98
Sharpe Ratio [^]	-1,58
Tracking Error [^]	1,24

Source : abrdn. ^ Three year annualised.

Derivative usage

- The Fund may use investment techniques (including Derivatives) to seek to protect and enhance the value of the Fund and to manage the Fund's risks. Derivatives, such as futures, options and swaps, are linked to the rise and fall of other assets. In other words, they 'derive' their price from another asset. They can generate returns when share prices and/or indices fall.

A summary of investor rights can be found in English on our website - www.abrdn.com/corporate/legal. To help you understand this fund and for a full explanation of risks and the overall risk profile of this fund and the shareclasses within it, please refer to the Key Investor Information Documents available in the local language, and Prospectus available in English, which are available on our website www.abrdn.com. The Prospectus also contains a glossary of key terms used in this document. The Fund Management company may terminate arrangements for marketing the fund under the Cross-border Distribution Directive denotification process.

This Fund concerns the acquisition of units or shares in a fund, and not in a given underlying asset such as a building or shares of a company.

¹Yield to Maturity incl derivatives as at 30/11/2023 is the yield that would be realised on a bond or other debt instrument if the security was held until the maturity date

²These are the maximum charges that we might take out of your money before it is invested. In some cases, the charges may be less and you should speak to your financial advisor about this.

³The Ongoing Charge Figure (OCF) is the overall cost shown as a percentage of the value of the assets of the fund. It is made up of the Annual Management Charge (AMC) of 0.60% and other charges. It does not include any initial charges or the cost of buying and selling stocks for the fund. The Ongoing Charges figure can help you compare the annual operating expenses of different funds. There are other applicable costs. The other operating charges figure (OOC) is the total expenses paid by each share class, against its average net asset value. This includes the annual management charge, the other operating expenses and any synthetic element to incorporate the ongoing charges of any underlying qualifying investments. The OOC can fluctuate as underlying costs change. Where underlying costs have changed, the OOC disclosed in the Fund offering Documents will be updated to reflect current changes.

The fund is a Luxembourg-domiciled UCITS fund, incorporated as a Société Anonyme and organized as a Société d'Investissement à Capital Variable (a "SICAV"). The fund has been authorised for public sale in certain jurisdictions and private placement exemptions may be available in others. It is not intended for distribution or use by any person or entity that is a citizen or resident of or located in any jurisdiction where such distribution, publication or use would be prohibited.

The information contained in this marketing document is intended to be of general interest only and should not be considered as an offer, investment recommendation or solicitation to deal in the shares of any securities or financial instruments. Subscriptions for shares in the fund may only be made on the basis of the latest prospectus, relevant Key Investor Information Document (KIID) or Key Information Document (KID) as applicable, together with the latest audited annual report (and subsequent unaudited semi-annual report, if published) and in the case of UK investors, the Supplementary Information (SID) for the fund which provides additional information as well as the risks of investing. These may be obtained free of charge from the Fund Management company abrdn Investments Luxembourg S.A. 35a, Avenue J.F. Kennedy, L-1855 Luxembourg, on www.abrdn.com, or the local paying agents detailed below. Prospective investors should read the prospectus carefully before investing.

In Switzerland these documents along with the fund's articles of association can be obtained from the fund's Representative and Paying Agent, BNP Paribas Securities Services, Paris, succursale de Zurich, Selnaustrasse 16, CH 8002 Zürich, Switzerland (Tel. 058 212 63 77).

In Italy these documents can be obtained from the Paying Agent, State Street Bank S.p.A, 10 Via Ferrante Aporti, 20125 Milano.

In France, these documents can be obtained from the Centralising Correspondent Agent: BNP Paribas Securities Services, 3, rue d'Antin, 75002 Paris, France. In Spain, these documents can be obtained from Allfunds Bank S.A., c / Estafeta nº6 (La Moraleja), Plaza de la Fuente Complex -Building 3-28109, Alcobendas -Madrid- Spain. For the purposes of distribution in Spain, has been registered with the Comisión Nacional del Mercado de Valores under the number 107. These documents are also available on www.eifs.lu/abrdn, including; The articles of association; Information on how orders (subscription, repurchase and redemption) can be made and how repurchase and redemption proceeds are paid; Information and access to procedures and arrangements related to investors' rights and complaints handling

In The United Kingdom, deemed authorised and regulated by the Financial Conduct Authority. Details of the Temporary Permissions Regime, which allows EEA-based firms to operate in the UK for a limited period while seeking full authorisation, are available on the Financial Conduct Authority's website. Under Luxembourg law, there is no compensation scheme available to UK investors in funds managed by such firms, which includes this fund.

Any data contained herein which is attributed to a third party ("Third Party Data") is the property of (a) third party supplier(s) (the "Owner") and is licensed for use by abrdn*. Third Party Data may not be copied or distributed. Third Party Data is provided "as is" and is not warranted to be accurate, complete or timely. To the extent permitted by applicable law, none of the Owner, abrdn* or any other third party (including any third party involved in providing and/or compiling Third Party Data) shall have any liability for Third Party Data or for any use made of Third Party Data. Neither the Owner nor any other third party sponsors, endorses or promotes the fund or product to which Third Party Data relates.

* abrdn means the relevant member of abrdn group, being abrdn plc together with its subsidiaries, subsidiary undertakings and associated companies (whether direct or indirect) from time to time.

United Kingdom (UK): Issued by abrdn Investments Luxembourg S.A. 35a, Avenue J.F. Kennedy, L-1855 Luxembourg, RCS No.B120637. Authorised in Luxembourg and regulated by CSSF.

Austria, Belgium, Cyprus, Denmark, Finland, France, Germany, Gibraltar, Greece, Iceland, Ireland, Italy, Luxembourg, Malta, Netherlands, Norway, Portugal, Spain, and Sweden: Issued by abrdn Investments Luxembourg S.A. 35a, Avenue J.F. Kennedy, L-1855 Luxembourg, RCS No.B120637. Authorised in Luxembourg and regulated by CSSF.

Switzerland: Issued by abrdn Investments Switzerland AG. Registered in Switzerland (CHE-114.943.983) at Schweizergasse 14, 8001 Zürich.