GAM Luxury Brands Equity R EUR Acc

Marketing Material - Data as of 31.03.2024 NAV per share EUR 175.18



Investment objective and overview

The fund aims to achieve long-term capital growth by investing in companies worldwide which own established brands and offer products and services in the luxury goods sector. The fund selects leading luxury companies with excellent brands, high quality products and continuous innovation. The fund manager follows a bottom-up stock selection. The fund is suitable for long-term oriented investors willing to accept higher risk and to have an equity exposure in their portfolios towards luxury goods.

Opportunities

The Fund invests in a broadly diversified equity universe and seeks opportunities for returns wherever they exist.

The Fund gives investors easy access to the emerging markets. Many of these countries may offer attractive potential returns in various asset

The Fund gives access to an actively managed portfolio of equities in the luxury goods industry.

The objective is to identify the potential investments that, in the Investment manager's opinion, are attractive and could generate positive opportunities for investors.

A highly qualified and experienced management team actively manages the Fund on the basis of a fundamental valuation approach.

Risk factors

Capital at Risk: all financial investments involve an element of risk. Therefore, the value of the investment and the income from it will vary and the

initial investment amount cannot be guaranteed.

Currency Risk: the value of investments in assets that are denominated in currencies other than the base currency will be affected by changes in

the relevant exchange rates which may cause a decline.

Currency Risk - Non Base Currency Share Class: non-base currency share classes may or may not be hedged to the base currency of the Fund. Changes in exchange rates will have an impact on the value of shares in the Fund which are not denominated in the base currency. Where hedging strategies are employed, they may not be fully effective.

strategies are employed, timely may not be unity enecuave.

Equity: investments in equities (directly or indirectly via derivatives) may be subject to significant fluctuations in value.

Market Risk / Emerging Markets: emerging markets will generally be subject to greater political, market, counterparty and operational risks.

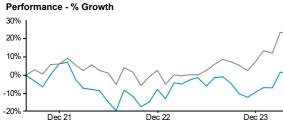
Shanghai-Hong Kong Stock Connect / Shenzhen Connect Risk: The Fund may be investing in China A Shares via the Shanghai - Hong Kong Stock Connect or Shenzhen Connect which may entail additional clearing and settlement, regulatory, operational and counterparty risks.

Special Country Risk / China: changes in China's political, social or economic policies may significantly affect the value of the Fund's investments.

China's tax law is also applied under policies that may change without notice and with retrospective effect List Not Exhaustive: This list of risk factors is not exhaustive. Please refer to the relevant Fund's Prospectus.

Fund performance

Performance in %	ance in % Cumulative							Annualised		
	YTD	1M	3M	1Y	3Y	5Y	Since launch	3Y	5Y	Since launch
Fund	9.08	-0.05	9.08	4.28	16.01	54.23	75.18	5.09	9.05	9.42
Benchmark	7.98	-0.87	7.98	22.25	n.a.	n.a.	n.a.	n.a.	n.a.	n.a.
Rolling performance										
Mar - Mar (%)		2019 - 2020		2020 - 2021		2021 - 2022		2022 - 2023	2023 - 2024	
Fund		-12.79		52.45		5.29		5.66	4.28	
Benchmark		n.a.		n.a.		6.47		-5.21	22.25	





**Risk free rate is Average EUR 1 Month

Risk profile



Fund facts

Fund management company: GAM (Luxembourg)

Investment management company: GAM International Management Limited
Fund managed by: Niall Gallagher, Flavio Cereda, Chris Legg, Christopher Sellers

Legal structure: SICAV (LU) - Partie I Domicile: Luxembourg
Benchmark: S&P Global Luxury Brand in EUR Net

Total Return

IA Sector: Global

Inception date of the fund: 31.01.2008 Inception date of the class: 05.01.2018 Total fund assets: EUR 422.37 m Base currency of the class: EUR Currency hedging: not hedged against base currency

Dealing day: Daily Subscriptions (Cut off): Daily (15:00 CET) Redemptions (Cut off): Daily (15:00 CET) Management fee: 0.85%

Please see the current fund prospectus for further details on fees and charges.

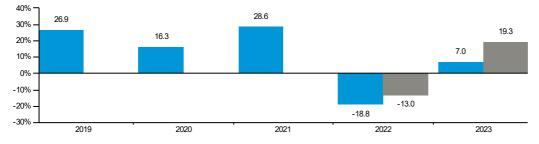
Ongoing charge: 1.30%, 31.12.2023 ISIN: LU0984217934 Bloomberg: GAMLBRE LX SEDOL: BFSSCS2 Valoren: 22715959 WKN: A1W7X0 Data sources: RIMES

Contact details

GAM (Luxembourg) S.A Grand-Rue 25 1661 Luxembourd Tel: +352 26 48 44 01

For updates on this fund see www.gam.com. Access may be subject to certain restrictions.

Calendar year performance in %



Key to charts and tables:

Fund: GAM Luxury Brands Equity R EUR Acc Benchmark: S&P Global Luxury Brand in EUR Net Total Return

Past performance is not an indicator of future performance and current or future trends. The performance values refer to the net asset value and are calculated without the commission and costs incurred on issue, redemption or swapping (e.g. transaction and custody costs of the investor). The fund does not include the security of capital which is characteristic of a deposit with a bank or building society. The indications are based on figures denominated in EUR. If this currency is different from the currency of the country in which the investor is resident, the return may increase or decrease as a result of currency fluctuations. Indices cannot be purchased directly

Before subscribing, please read the prospectus and the KIID which are available at www.gam.com or from your distributor.

The benchmark index is applicable from 01.07.2021. There is no benchmark index for performance before this date Performance - % Growth: Fund and Benchmark performance is shown from 01.07.2021. Benchmark: Until 1.11.2023 MSCI AC World Net Total Return.



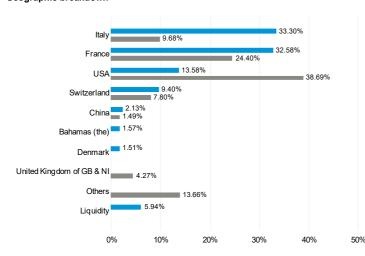


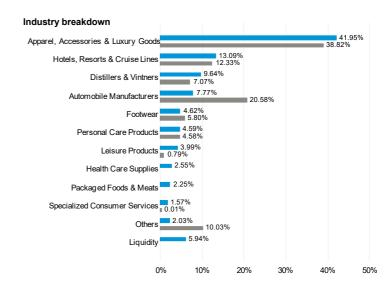
Asset allocation





Geographic breakdown





Key to charts and tables:

Fund: GAM Luxury Brands Equity R EUR Acc Benchmark: S&P Global Luxury Brand in EUR Net Total Return

Allocations and holdings are subject to change. Geographic breakdown is classified using country of risk. Past performance is not an indicator of future performance and current or future frends

Glossary

Ongoing charge: the ongoing charge is a measure of the annual expenses incurred by a fund and is expressed as a percentage. It allows an accurate comparison of the costs of funds from different companies to be made.

companies to be made.

Risk rating: The summary risk indicator is a combination of a market risk measure and credit risk measure. The market risk measure is based on an annualized volatility measure, calculated over the last 5 years of history if available. Where 5 years' performance history is not available the data is supplemented by proxy fund, benchmark data or a simulated historical series as appropriate. This profile is determined using historical data, as such may not be a reliable indication for the future risk profile. The credit risk measure is assessing credit and concentration risk within the portfolio. The indicators are not guaranteed and may shift over time. The lowest category does not mean 'risk free'.

Important legal information

Source: GAM, unless otherwise stated. (Where applicable and, unless otherwise noted, performance is shown net of fees, on a NAV to NAV basis). GAM has not independently verified the information from other sources and GAM gives no assurance, expressed or implied, as to whether such information is accurate, true or complete. This document is not intended for distribution to or use by persons or entities with nationality of or with their residence, domaice not registered office in a State or Country in which, publication, publication, making available or use is contrary to laws or other recipitations. The responsibility for the further use of fund descriptions contained in this document lies solely with the intermediary. Nothing contained herein constitutes investment, legal, tax or other advice, nor is it to be solely relied on in making an investment or other decision. This document qualifies as an marketing material. The views expressed herein are not here of the manager at the time and are subject to change. The price of shares may go down as well as up and the price will depend on fluctuations in financial markets outside GAM's control. As a result an investor may not get back the amount invested. Past performance is not indicative of future performance and reference to a security is not a recommendation to buy or sell that security. Allocations and holdings are subject to change. This document is a mere advertisement and not an invitation to invest in any GAM product or strategy. Investments should only be made after at thorough reading of the current prospectus, the collective investment agreement (contractual funds), the articles of association/investment regulations/company agreement (contractual funds), the articles of association/investment regulations/company agreement (contractual funds). The proportion of the prospectus and the current proportion of the current prospectus. And the contractual prospectus and the current proportion of the prospectus. And the current proportion is a similar and prospect



www.gam.com.LIECHTENSTEIN: The legal documents in English and the KIID in German, can be obtained free of charge from the paying agent Liechtenstein LGT Bank AG, Herrengasse 12, FL-9490 Vaduz or on the internet at www.gam.com.LITHUANIA: The English version of the prospectus and the Itulianian version of the KIID can be obtained free of charge, from the authorized representative: Swedbank AB, Konstitucips pp. 20A, LT - 03502 Vinitus or at www.gam.com.LUXEMBOURG: The legal documents in English can be obtained free of charge, from the withorized representative. Swedbank AB, Konstitucips and the Norwegian version of the KIID can be obtained, free of charge, on the internet at www.gam.com.PORTUGAL: The English version of the Find the KIID can be obtained, free of charge, on the internet at www.gam.com.SPAIN: The legal documents can be obtained free of charge, on the internet at www.gam.com.SPAIN: The legal documents can be obtained in English, respectively for the KIID in Spanish, free of charge, from the Paying Agent in Spain, ATI. 12 Capital Inversiones AV., S.A., Montablah 9, 28014 Madrid or on the internet at www.gam.com.SPAIN: The legal documents can be obtained in English, respectively for the KIID in Spanish, free of charge, from the Paying Agent in Spain, ATI. 12 Capital Inversiones AV., S.A., Montablah 9, 28014 Madrid or on the internet at www.gam.com.SWITZERLAND: The legal documents can be obtained free of charge, from the Paying Agent in Spain, ATI. 12 Capital Inversiones AV., S.A., Montablah 9, 28014 Madrid or on the internet at www.gam.com.SWITZERLAND: The legal documents can be obtained free of charge, from the Swiss Representative: Carne Global Fruid Managers (Schweiz) Age Rebetovenstrasse 48, CH-8002 Zurich or on the internet at www.gam.com.Paying Agent is State Street Bank International GribH, Munich, Zurich Branch, Beethovenstrasse 19, CH-8027 Zurich, UNITED KINGDOM: As far as UCITS described herein are recognised schemes under section 284 of the Financial Services Compensation Schemes and the Stat