

R-co Thematic Silver Plus CL EUR

Eurozone Equity SICAV



INVESTMENT OBJECTIVE

This theme-based SICAV invests in growth stocks in the eurozone related to developing the silver economy. The portfolio, which is mainly invested in the healthcare industry, is also exposed to companies that benefit from increased life expectancy (leisure, tourism, and enhanced quality of life). The SICAV is composed of equities that have been filtered through a strict stock-picking process and is invested in companies of all sizes. 40% to 80% of the SICAV's assets is invested in large caps, whereas 20% to 60% is invested in small caps.



CUMULATIVE PERFORMANCE (%)

	1 month	2024	1 year	3 years	5 years	Inception
Fund	3,21	6,60	9,38	12,58	40,98	44,56
Benchmark	4,52	10,03	16,65	28,82	58,28	52,84
Relative Difference	-1,32	-3,44	-7,27	-16,24	-17,30	-8,28

ANNUAL PERFORMANCE (%)

RISK INDICATORS

Fund volatility (%)

Bench. volatility (%)

Tracking error (%)

Information Ratio

Beta

Sharpe Ratio*

	2023	2022	2021	2020	2019
Fund	9,57	-19,44	23,04	8,59	25,07
Benchmark	18,55	-12,31	22,67	0,25	26,11
Relative Difference	-8,99	-7,14	0,37	8,34	-1,04

1 year

9.68

11.94

0,61

5 70

-1,47

0,71

ANNUALISED PERFORMANCE (%)

3 years	5 years	Inception
4,04	7,11	6,05
8,82	9,61	7,00
-4,79	-2,51	-0,95
	4,04 8,82	4,04 7,11 8,82 9,61

Past performance is not a reliable indicator of future performance.

Calculation: weekly basis. The figures provided relate to past months and years.

*Replacement of EONIA by ESTR as the new reference short-term interest rate in the eurozone from 01/01/2022.

Source: Rothschild & Co Asset Management. This non-contractual document does not constitute an offer to sell or investment advice. Its purpose is to provide you with simplified information on the fund's features. Before any subscription please read the legal notices on page 3. For further information please refer to the regulatory documents (KID or complete prospectus) and/or your usual contact person: Rothschild & Co Asset Management – 29 avenue de Messine – 75008 Paris - France – Tel: (33) 1 40 74 40 74 – AMF approval number GP-17000014

3 years

13.61

15.49

0,18

8,66

-0,56

0,73

5 years

15,91

20,19

0,41

-0,17

0,63



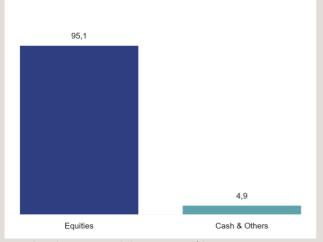
Portfolio

Total number of securities	38
Name	%
Novo Nordisk A/S	6,7
Hermes International SCA	5,1
L'Oreal SA	4,4
AXA SA	4,3
Air Liquide SA	4,1
EssilorLuxottica SA	4,0
BioMerieux	3,8
Allianz SE	3,7
SEB SA	3,5
Sanofi SA	3,5

MAIN TRANSACTIONS OVER THE MONTH

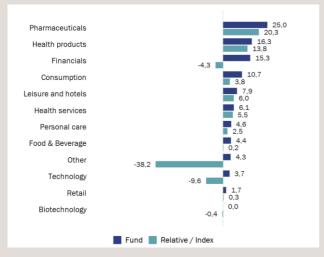
Purchases	Sector
Melia Hotels International SA	Leisure and hotels
Laboratorios Farmaceuticos Rov	Pharmaceuticals
Sanofi SA	Pharmaceuticals
AstraZeneca PLC	Pharmaceuticals
Lonza Group AG	Health services
Sales	Sector
	50000
Redcare Pharmacy NV	Retail
Redcare Pharmacy NV Cofinimmo SA	
	Retail
Cofinimmo SA	Retail Financials
Cofinimmo SA Novo Nordisk A/S	Retail Financials Pharmaceuticals

ASSET CLASS EXPOSURE (%)

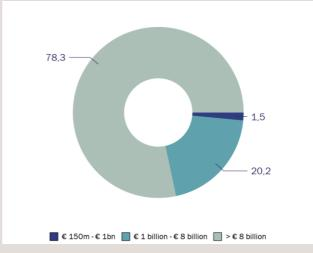


NB: Cash & Others segment includes restatement of derivatives

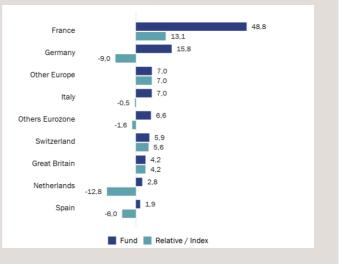
SECTOR EXPOSURE (%)



DISTRIBUTION BY SIZE OF CAPITALIZATION (%)



BREAKDOWN BY COUNTRY (%)



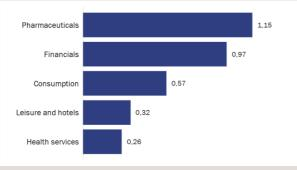
Source: Rothschild & Co Asset Management



BEST CONTRIBUTIONS BY ASSET (%)



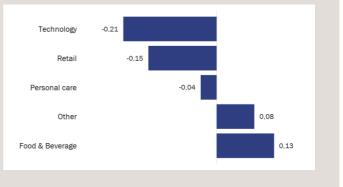
BEST CONTRIBUTIONS BY SECTOR (%)



WORST CONTRIBUTIONS BY ASSET (%)



WORST CONTRIBUTIONS BY SECTOR (%)



Source: Rothschild & Co Asset Management



Characteristics

Logal

Legal	
Legal form	SICAV
Domicile	France
AMF Classification	European zone equities
Share / Fund Currency	EUR
Share Class Type	Accumulation
Inception date	30/11/2018
Class inception	21/12/2017
Investment horizon	5 years
Benchmark	Euro Stoxx® NR

Risk level

Lower risk					Higher risk
1	2	3	5	6	7
Potentially low	er return			Higher	yield potential

The synthetic risk indicator shows the level of risk of this product compared to others. It indicates the probability that this product will suffer losses in the event of market movements or our inability to pay you.

We have classified this product in risk class 4 of 7, which is a medium risk class. This means that the potential losses associated with the future performance of the product are at an average level and, should market conditions deteriorate, our ability to pay you may be affected.

Other important risk factors not adequately covered by the indicator : Liquidity risk: Risk linked to the low liquidity of the underlying markets, which makes them sensitive to significant buying and selling movements.

Impact of techniques such as derivatives: The use of derivatives can amplify the impact of market movement effects on the portfolio.

Fund service providers

Management company	Rothschild & Co Asset Management
Custodian	Rothschild Martin Maurel
Administrative Agent	Caceis Fund Administration
Fund manager	Nathalie BOURDONCLE / Valérie OELHOFFEN

Glossary

Carbon intensity

The Carbon Intensity of the portfolio is defined as the weighted sum of the carbon intensities of the underlying assets in the portfolio.

Emissions reduction target

If a company has a target for reducing its carbon emissions, this indicator assesses the commitment to that target. Higher scores are given to companies that are actively seeking to reduce their emissions from an already relatively low level. Apart from companies without a target, the lowest scores are for companies with high levels of emissions that are seeking only minor reductions. For small companies, where carbon reduction targets are relatively rare, a moderately high score is given for any type of carbon reduction target.

Score referring to the management of the transition to a low-carbon economy

This score is an indicator of a company's performance in managing the risks and opportunities associated with the transition to a low carbon economy. It combines assessments of the management of the following key issues:

(i) greenhouse gas emissions management, (ii) carbon footprint of products and services, etc. The higher the score, the more effectively the company is managing these issues. (Score: 0-10).

SFDR articles

Article 6: the financial product does not necessarily promote ESG characteristics or have specific sustainable investment objectives.

Article 8: the financial product promotes certain environmental and social characteristics.

Article 9: the financial product has sustainable investment objectives.

Fees

Subscription fee (max) / Redemption fee (max.)	4% / None
Financial management fees	1,25% Maximum total including VAT of net assets
Ex-post ongoing charges	1,27%
Performance fee	None
Administrative fees	-

Category "transition to a low carbon economy"

This indicator classifies companies according to their exposure to the risks and opportunities associated with the transition to a low-carbon economy.

The different categories are :

Asset Stranding: assets that lose value due to unfavourable market developments (legislation, environmental constraints, technological disruptions) that cause significant devaluation (e.g. companies owning coal mines);

Operational transition: a company facing increased operating costs due to carbon taxes or having to make significant investments to implement solutions to reduce their greenhouse gas emissions (e.g. cement producers);

Product offering in transition: a company facing a decline in demand for carbon-intensive products and having to shift its product offering towards products compatible with a low-carbon economy (e.g. the automotive sector);

Neutral: a company with low exposure to increases in operating costs/capital expenditure associated with the transition to a low-carbon economy (e.g. the healthcare sector);

Solutions: a company that provides products or services that are expected to benefit from the transition to a low-carbon economy (e.g. renewable energy power producers).

Green share

Share of sales of underlying assets contributing to transition : Low: from 1 to 19.9% of sales Moderate: 20 to 49.9% of sales High: 50 to 100% of sales



ESG RATING

	Score	Rating
Fund	7,63	AA
Management universe	6,81	A
Adjusted scores within their industry		
Coverage rate		99%
Number of holdings		38
Number of ESG rated holdings		37

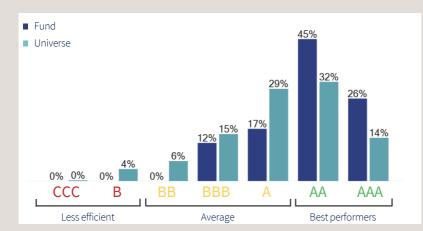
RATING DISTRIBUTIONS (% EXCLUDING CASH)

ESG SCORE COMPARISON BY PILLAR

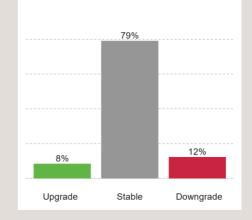
	E	S	G
Fund	7,25	5,54	5,9
Management universe	6,3	4,95	6,21

WOMEN REPRESENTATION ON THE BOARD OF DIRECTORS

Fund	44%
Management universe	39%



RATING EVOLUTION (OVER 12MONTHS)



DISTRIBUTION OF RATINGS BY SECTOR (% EXCLUDING CASH)

Sector	Weight	Not rated	ССС	В	BB			AA	AAA
Consumer goods	20,8%	-	-	-	-	31,0%	7,7%	45,9%	15,5%
Financials	14,7%	-	-	-	-	-	9,4%	43,7%	46,9%
Materials	4,1%	-	-	-	-	-	100,0%	-	-
Health Care	45,5%	-	-	-	-	12,1%	7,8%	50,9%	29,2%
Consumer services	7,4%	-	-	-	-	-	77,7%	17,8%	4,5%
Technology	3,5%	40,9%	-	-	-	-	-	-	59,1%
UCIs	4,0%	-	-	-	-	-	-	100,0%	-



Sectors

Materials

Health Care

Тор З

Consumer services

CARBON INTENSITY (SCOPE 1 + 2) AND GREEN SHARE

MAIN SECTORS CONTRIBUTING TO CARBON INTENSITY

Weight

4,3%

7,8%

48,1%

60,3%

Contribution Contribution to

to the carbon

intensity

53,5

29,4

18,7

101,6

the carbon

intensity (%) 50%

28%

18%

95%

	tons of CO2 per sales, in millions of USD
Fund	107
Management universe	86
Relative Difference	21
Coverage rate	95%
Green share	1%

MAIN CONTRIBUTORS TO CARBON INTENSITY

Issuers	Weight	ESG rating	E Score	Low carbon Transition Management Score	Annual emissions (MtCO2)	Contribution to the carbon intensity	Contribution to the
Air Liquide SA	4,3%	А	4,8	7,0	39,5	53,5	50,2%
Ryanair Holdings PLC	1,5%	А	6,0	7,3	9,2	25,3	23,7%
Gerresheimer AG	3,1%	AA	10,0	7,0	0,6	9,4	8,9%
MERCK KGAA	3,1%	AAA	6,1	7,0	1,7	2,2	2,0%
DANONE SA	3,4%	AAA	5,0	7,0	1,6	1,8	1,7%
Тор 5	15,4%					92,2	86,5%

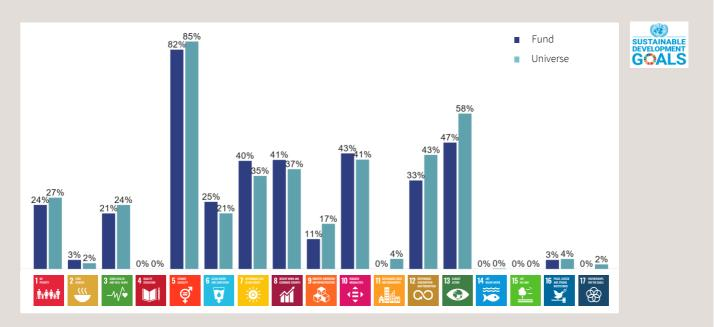
ISSUERS FROM THE "ASSET STRANDING" TRANSITION CATEGORY

SBTi INVOLVED COMPANIES

Fund	0%
Management universe	0%

Target Set	55%
Committed	20%

% OF PORTFOLIO ALIGNED WITH SUSTAINABLE DEVELOPMENT GOALS





Disclaimer

Rothschild & Co Asset Management – Portfolio Management Company with share capital of €1,818,181.89 – 29, avenue de Messine, 75008 Paris – AMF Authorisation No. GP 17000014, Paris Trade and Companies Register No. 824 540 173.

French SICAV (open-ended mutual fund) "R-Co" - 29, avenue de Messine, 75008 Paris - Registered with the Paris Trade and Companies Register under No. 844 443 390.

This information is provided for information purposes only. It does not constitute all or part of a contract, investment advice, an investment recommendation, or a solicitation to purchase or sell fund shares. Prior to any investment, it is strongly recommended that you read the detailed information contained in the regulatory documents regarding each fund (the prospectus, fund regulations/statutes, investment policy, latest annual/semi-annual reports, and the Key Investor Information Document (KID)), which constitute the sole admissible regulatory basis for the acquisition of fund shares. These documents are available free of charge in hard copy or electronic format from the fund's management company or its representative. The return and value of the fund shares may decrease or increase and the capital may not be returned in full. Market trends are not a reliable indicator of future market behaviour. Past performance is not a reliable indicator of future performance. Neither in any way constitute a guarantee of future performance or capital. They take into account all fund-related costs and expenses (e.g. management fees) but do not take into account fees charged to the client (e.g. issuance costs, deposit fees).

• Information for US persons

Pursuant to the U.S. Securities Act of 1933 as amended ("Securities Act of 1933"), units or shares in this fund are not and will not be registered in the United States, or admitted by virtue of any US law. These units must be neither offered, sold or transferred in the United States (including in its territories and possessions) nor benefit directly or indirectly a US person (as defined by Regulation S of the Securities Act of 1933) or similar (such as defined in the US "HIRE" law of 18 March 2010 and in the "FATCA" mechanism).

Information for Belgian investors

The Fund's articles of incorporation or association, the full prospectus, the simplified prospectus, the annual and semi-annual reports of each Fund, may be obtained, on simple request and free of charge in French and Dutch from Rothschild Martin Maurel, having its registered office at 29, avenue de Messine, 75008 Paris, France, acting on behalf of its branch Any information for investors in Belgium pertaining to Rothschild & Co Asset Management or the fund will be published in a local Belgian media outlet or provided by the fund

marketing entity.

Information for Luxembourgers investors

The Fund's articles of incorporation or association, the full prospectus, the simplified prospectus, the annual and semi-annual reports of each Fund, may be obtained, on simple request and free of charge from : CACEIS Bank, Luxembourg Branch, 5, allée Scheffer, L-2520 Luxembourg. Any information for investors in Luxembourg pertaining to Rothschild & Co Asset Management or the fund will be published in a local Luxembourger media outlet or provided by the fund marketing entity.

· Information for Dutch investors

The Fund's articles of incorporation or association, Key Investor Information document (KID), prospectus and the latest periodic documents (annual or semi-annual reports) of each fund may be obtained on simple request and free of charge in Dutch and in English from Rothschild & Co Asset Management - Service Commercial; 29, avenue de Messine; 75008 Paris; France. Any information for investors in the Netherlands pertaining to Rothschild & Co Asset Management or the fund will be published in a local Dutch media outlet or provided by the fund marketing entity.

Information for Swiss investors

The funds of Rothschild & Co Asset Management (hereinafter the "Funds") presented in this document are companies under French law. This fact sheet is not an invitation to subscribe to any of the Funds described herein; it does not replace the Fund's prospectus and is provided for information purposes only. This presentation does not constitute advice or a recommendation to subscribe to any Fund. Subscriptions shall be accepted, and shares or units shall be issued, only on the basis of the current version of the respective Fund's prospectus, as approved by FINMA. Any information imparted by this document is provided for information purposes only and has no contractual value. Past performance is not an indication of future performance. Furthermore, the commission levied for the issue and redemption of shares or units in the respective Fund shall be charged in addition. Rothschild & Co Asset Management makes no guarantee whatsoever in respect of trends in performance and may not be held liable for any decision taken on the basis of the information contained in this document.

Investing in one or more shares or units of a Fund involves risk. Rothschild & Co Asset Management recommends that subscribers request additional information, particularly with regard to the capacity of the Funds' characteristics to meet their needs, by calling the Funds' representative in Switzerland, as specified above, their usual financial advisor or Rothschild & Co Asset Management before deciding to invest.

Rothschild & Co Bank AG (Zollikerstrasse 181- CH-8034 Zurich - Switzerland) has obtained authorisation from FINMA to distribute the Funds to non-qualified investors in/or from Switzerland; Rothschild & Co Bank AG is also appointed as representative (the "Representative") and paying agent in Switzerland.

The Fund's Regulations or Articles of Association, Prospectus, Key Investor Information Documents and Annual and Semi-Annual Reports for Switzerland may be obtained free of charge from the Representative in Switzerland. Investors must familiarise themselves with the prospectuses before subscribing to the shares or units of any Fund whatsoever.

Announcements intended for investors in Switzerland concerning Rothschild & Co Asset Management or the Funds will be published on the electronic platform www.fundinfo.com, which is authoritative. The issue and redemption prices, or the net asset values marked "exclusive of commission", will be published every day on the electronic platform www.fundinfo.com.

• Homepage All documents are also available at: am.eu.rothschildandco.com

Information regarding MSCI ESG Research

Although Rothschild & Co Asset Management information providers, including without limitation, MSCI ESG Research LLC and its affiliates (the « ESG Parties »), obtain information (the « Information ») from sources they consider reliable, none of the ESG Parties warrants or guarantees the originality, accuracy and/or completeness, of any data herein and expressly disclaim all express or implied warranties, including those of merchantability and fitness for a particular purpose. The information may only be used for your internal use, may not be reproduced or redisseminated in any form and may not be used as a basis for, or a component of, any financial instruments or products or indices. Further, none of the information can in and of itself be used to determine which securities to buy or sell or when to buy or sell them. None of the ESG Parties shall have any liability for any errors or omissions in connection with any data herein, or any liability for any direct, indirect, special, punitive, consequential or any other damages (including lost profits) even if notified of the possibility of such damages.

The labels only attest to the responsible and sustainable nature of the management and should not be considered as a guarantee of capital security or of the financial performance of the fund.

Your sales contacts

Institutional investors France Tel:+33140744084 @:AMEUInstitutionnelsFrance@rothschildandco.com **External distribution France** Tel:+33140744380 @:AMEUDistribution@rothschildandco.com International Tel:+33140744292 @:clientserviceteam@rothschildandco.com

