

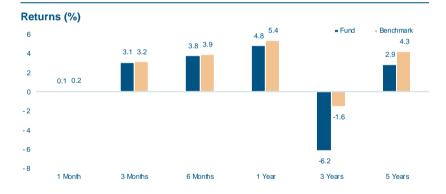
Mirabaud Multi Assets - Cautious N cap. EUR

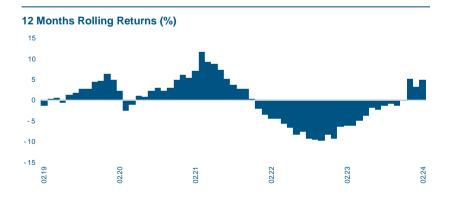
29 February 2024

Investment Overview

A diversified portfolio of bonds (75%) and equities (25%) providing liquid exposure to global markets. We take a top-down approach, guided by themes to create a conservatively managed portfolio. With an emphasis on risk and volatility management, the team seeks optimal diversification by asset class, aiming for a more stable and better risk / return than equity and bond standalone portfolios.







Classification

SFDR¹: Article 6

Summary Risk Indicator²: 2 Asset Class: Asset Allocation

Region: Global

Fund Facts

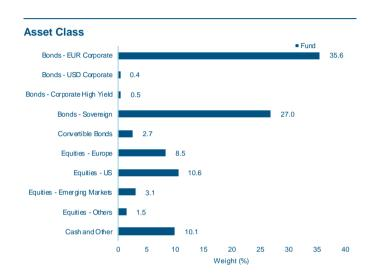
Portfolio Manager(s)	Pierre Pinel / Daniele Masciarelli
NAV	101.87
Share Class Currency	EUR
Share Class Inception Date	05.02.2018
Registration	CH/ES/FR/UK/LU
Quotation	Daily
Domicile	Luxembourg
ISIN	LU1748005375
Bloomberg	MIRANCE LX
Valoren / WKN	39488896 / -
Lipper ID	-
Target Clients	All Investors
Subscription / Redemption	Daily / Daily
Subscription: Notice / Settlement	1 Business Day / 4 Business Days
Redemption: Notice / Settlement	1 Business Day / 4 Business Days
Mgmt. Fee	0.60%
Minimum Investment	1 share
Fund Size (in share class ccy)	24.32 million EUR
Fund Legal Type	FCP
Legal Status	Open-ended
Dividends Distribution Policy	Capitalised
Benchmark	Mgstar Cat. Avg. Caut. Alloc. Gl. Index
TER 31.12.2023	1.13%

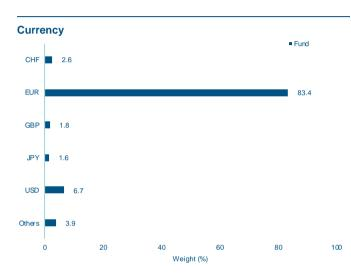
Statistics	Fund	Bench.
Last Month Return (%)	0.13	0.17
Last 3 Months Return (%)	3.13	3.16
YTD Return (%)	-0.18	0.50
Return since inception (%)	1.87	2.40
Annualized Return (since inception) (%)	0.31	0.39
Annualized Volatility (since inception) (%)*	4.36	5.51
Tracking Error (since inception) (%)*	2.49	
Sharpe Ratio (since inception)*	0.01	
Information Ratio (since inception)*	-0.03	
Alpha (since inception) (%)*	-0.05	
Beta (since inception)*	0.71	
Correlation (since inception)*	0.90	
Duration (Bonds)	6.00	6.34
*Based on monthly data		

¹ SFDR: Regulation (EU) 2019/2088 on sustainability-related disclosures in the financial services sector

² Scale runs from 1 to 7, with 1 being the lowest and 7 being the highest risk

Monthly & Yearly Performances (%) Jan Feh Mar Apr May Jun Jul Aug Sep Oct Nov Dec Year **Fund 2024** -0.30 0.13 -0.18 0.33 0.18 0.51 Benchmark Fund 2023 1 53 -1 42 0.38 0.02 0.17 0.48 0.76 -0.81 -1 27 -0.57 2 52 3.31 5 12 Benchmark 2.31 -0.98 0.36 0.13 0.19 0.30 0.88 -0.45 -1.35 -0.80 2.96 2.65 6.25 **Fund 2022** -1.83 -1.47 0.24 -1.09 -1.50 -1.79 -0.24 1.43 -1.94 -9 42 -1.12 1.14 -1.63 Benchmark -0.09 -3.30 -1.89 2.01 -1.91 -11 13 -2.03 -1 81 -1.81 -1.07 3.15 -3.60 0.85 Fund 2021 -0.26 0.18 0.28 0.39 0.05 -1.41 0.22 -0.34 -0.77 -2.01 -0.50 0.10 0.04 Benchmark 0.04 -0.10 0.98 0.54 0.21 0.73 0.54 0.50 -1.04 0.67 -0.13 0.68 3.66 Fund 2020 0.36 -2.09 -3.87 2.32 0.56 1.57 2.48 -0.57 0.27 2.33 1.32 6.14 1.51 Benchmark 0.43 -1.63 -7.00 3.18 1.24 1.01 0.84 0.83 -0.34 -0.39 2.87 0.75 1.40 1.79 Fund 2019 1.62 0.53 1.02 0.70 -1.51 0.95 0.80 0.08 -0.40 0.44 0.17 6.32 Benchmark 2.08 0.90 0.76 0.90 -1.06 1.44 0.90 0.28 0.35 -0.07 0.55 0.45 7.69





Information per Share Class

Name	NAV	Currency	ISIN
Mirabaud Multi Assets - Cautious A cap. EUR	106.45	EUR	LU0622658333
Mirabaud Multi Assets - Cautious I cap. EUR	98.43	EUR	LU0622658416
Mirabaud Multi Assets - Cautious N cap. EUR	101.87	EUR	LU1748005375
Mirabaud Multi Assets - Cautious NH cap. USD	97.90	USD	LU2289561636

Risk Information

The fund will invest in instruments that are exposed to market, interest rate, credit, default, volatility and currency risks that won't be hedged. The fund may invest in emerging markets that may be more volatile and generate higher operational risks than equity markets of well established economies. The fund may invest in lower rated securities that are subject to higher credit risk and are more volatile than higher rated securities. The fund may invest in asset backed instruments that would loose their value if their underlying assets value was to diminish or if their issuer was to default and be unable to meet its contractual obligations. The fund may invest in equities through structured instruments that would loose their value if their issuer was to default and be unable to meet its contractual obligations. Financial derivative instruments may be used as part of the investment process, which may increase the fund volatility and expose the fund to the risk of default of its counterparties. The fund may invest in securities that are less liquid because buyers/sellers are not always in sufficient numbers to trade these securities readily. The fund may invest in other funds and its liquidity will be affected by the liquidity of those underlying funds. If the underlying schemes suspends or defers its redemptions, this may cause delays when facing large redemptions. Cash placed in time deposits or money market funds are exposed to their issuer default risk.

Fund Information

Fund Inception Date: 13/05/2011

Management Company

Mirabaud Asset Management (Europe) SA

Custodian: Pictet & Cie (Europe) SA Auditor: Ernst & Young Luxembourg

Transfer Agent: FundPartner Solutions (Europe) SA Administrator: FundPartner Solutions (Europe) SA

Representative (Switzerland)

Mirabaud Asset Management (Suisse) SA, 29, Boulevard Georges-Favon, 1204 Geneva, Switzerland

Paying Agent (Switzerland)

Mirabaud & Cie SA, 29, Boulevard Georges-Favon, 1204 Geneva,

Switzerland

Email: marketing@mirabaud-am.com Website: https://www.mirabaud-am.com/

IMPORTANT INFORMATION

This marketing material contains or may incorporate by reference information concerning certain collective investment schemes ("funds") which are only available for distribution in the registered countries. It is for your exclusive use only and it is not intended for any person who is a citizen or resident of any jurisdiction where the publication, distribution or use of the information contained herein would be subject to any restrictions. It may not be copied or transferred.

This material is provided for information purposes only and shall not be construed as an offer or a recommendation to subscribe, retain or dispose of fund units or shares, investment products or strategies. Before investing in any fund or pursuing any investment strategy, potential investors should take into account all their characteristics or objectives as well as consult the relevant legal documents. Potential investors are recommended to seek prior professional financial, legal and tax advice. The sources of the information contained within are deemed reliable. However, the accuracy or completeness of the information cannot be guaranteed and some figures may only be estimates. In addition, any opinions expressed are subject to change without notice. There is no guarantee that objectives and targets will be met by the portfolio manager.

All investment involves risks, returns may decrease or increase because of currency fluctuations and investors may lose the amount of their original investment. Past performance is not indicative or a quarantee of future returns.

This communication may only be circulated to Eligible Counterparties and Professional Investors and should not be circulated to Retail Investors for which it is not suitable.

Issued by: in the UK: Mirabaud Asset Management Limited which is authorised and regulated by the Financial Conduct Authority. In Switzerland: Mirabaud Asset Management (Suisse) SA, 29, boulevard Georges-Favon, 1204 Geneva, as Swiss representative. Swiss paying agent: Mirabaud & Cie SA, 29, boulevard Georges-Favon, 1204 Geneva. In France: Mirabaud Asset Management (France) SAS., Spaces 54-56, avenue Hoche, 75008 Paris. In Luxembourg, Italy and Spain: Mirabaud Asset Management (Europe) SA, 6B, rue du Fort Niedergruenewald, 2226 Luxembourg. The Prospectus, the Articles of Association, the Key Investor Information Document (KIID) as well as the annual and semi-annual reports (as the case may be), of the funds may be obtained free of charge from the above-mentioned entities and on the webpage: https://www.mirabaud-am.com/en/funds-list/.Further information on sustainability is available at the following link: https://www.mirabaud-am.com/en/responsibly-sustainable.

Benchmark source: Morningstar.