

## Summary of fund objective

The objective of the Fund is to achieve long-term capital growth. The Fund intends to achieve its objective by investing primarily in a concentrated portfolio of global equities issued by companies whose management or board contains (i) company founders and/or (ii) individuals with material share ownership. For the full objectives and investment policy please consult the current prospectus.

### **Key facts**



Joe Dowling Managed fund since November 2018

Share class launch 08 March 2018

Original fund launch 1

20 May 2015

Legal status

Luxembourg SICAV with UCITS status

Share class currency USD

Share class type Income

Fund size

USD 63.74 mn

Reference Benchmark MSCI AC World Index (Net Total Return)

Bloomberg code

INGOAAD LX

ISIN code

LU1762220934

Settlement date Trade Date + 3 Days

Morningstar Rating™

\*\*\*\*

Risk Indicator 2



# **Invesco Global Founders & Owners Fund**

A-AD Shares

31 March 2024

This marketing communication is for Professional investors in Continental European countries as defined in the important information section, Cyprus, Jersey and Guernsey. Investors should read the legal documents prior to investing. This document may also be used by financial intermediaries in the United States as defined in the important information section.

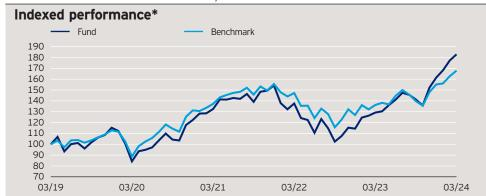
#### Investment risks

For complete information on risks, refer to the legal documents. The value of investments and any income will fluctuate (this may partly be the result of exchange rate fluctuations) and investors may not get back the full amount invested. The fund may invest in certain securities listed in China which can involve significant regulatory constraints that may affect the liquidity and/or the investment performance of the fund. The fund invests in a limited number of holdings and is less diversified. This may result in large fluctuations in the value of the fund. As a portion of the Fund may be exposed to less developed countries, you should be prepared to accept large fluctuations in the value of the Fund.

### **Fund Strategy**

The fund has a thematic founder-owner strategy and seeks to invest in a concentrated portfolio of companies where the company founder(s) or (an) individual(s) with material share ownership are represented on the company management team or on the board of directors. We seek what we believe to be the best investment ideas from across the world, building a portfolio of high conviction stocks that we think has the potential to deliver attractive returns over the long term.

Past performance does not predict future returns. The performance period shown here starts on the last day of the first indicated month and ends on the last day of the last indicated month.



Cumulative performance*							
in %	YTD	YTQ	1 month	1 year	3 years	5 years	
Fund	13.28	13.28	3.20	41.52	38.06	82.89	
Benchmark	8 20	8 20	3 14	23 22	22 35	67 87	

Calendar year performance*						
in %	2019	2020	2021	2022	2023	
Fund	27.65	6.22	26.04	-25.85	41.13	
Benchmark	26.60	16.25	18.54	-18.36	22.20	

Standardised rolling 12 month performance\* 03.14 03.15 03.16 03.17 03.18 03.19 03.20 03.21 03.22 03.23 in % 03.15 03.16 03.20 03.21 03.22 03.23 03.24 03.17 03.18 03.19

Fund 0.00 -10.35 -15.74 57.22 3.85 -6.0741.52 0.00 2.60 -11.26 54.60 7.28 -7.44 23.22 Benchmark The performance data shown does not take account of the commissions and costs incurred on the issue and

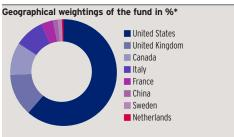
redemption of units. Returns may increase or decrease as a result of currency fluctuations. The investment concerns the acquisition of units in an actively managed fund and not in a given underlying asset.

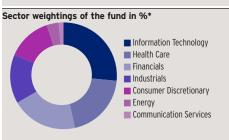
## Invesco Global Founders & Owners Fund

## A-AD Shares

31 March 2024

Holdings and active weights*					(total holdings: 30)
Top 10 holdings	%	Top 10 overweight	+	Top 10 underweight	-
3i	7.8	3i	7.7	Apple	3.5
Constellation Software	6.3	Constellation Software	6.3	Meta Platforms 'A'	1.5
Microsoft	5.6	Old Dominion Freight Line	5.2	Alphabet 'A'	1.2
UnitedHealth	5.3 Recordati Indus		ria Chimica e 4.9	Alphabet 'C'	1.1
Old Dominion Freight Line	5.3	Farmaceutica		Eli Lilly	0.9
Recordati Industria Chimica e	4.9	UnitedHealth	4.7	Taiwan Semiconductor	0.8
Farmaceutica		Progressive	4.4	JPMorgan Chase	0.8
Progressive	4.5	Reply	4.1	Tesla	0.7
Reply	4.1	Texas Pacific Land	3.6	Exxon Mobil	0.6
Thermo Fisher Scientific	3.9	Thermo Fisher Scientific	3.6	Visa 'A'	0.6
LVMH Moet Hennessy Louis Vuitton	3.7	O'Reilly Automotive	3.4		





NAV and fees
Current NAV USD 15.78
<b>12 month price high</b> USD 15.85 (22/03/2024)
<b>12 month price low</b> USD 11.17 (27/04/2023)
Minimum investment <sup>3</sup> USD 1,500
Entry charge Up to 5.00%
Annual management fee 1.4%
Ongoing charges <sup>4</sup>

1.75%

#### Geographical weightings\* Sector weightings\*

in %	Fund	Bench mark	in %	Fund	Bench mark
United States	61.5	64.4	Information Technology	26.5	23.7
United Kingdom	12.9	2.5	Health Care	20.1	11.1
Canada	9.8	2.7	Financials	20.1	16.1
Italy	8.9	0.6	Industrials	14.8	10.8
France	3.7	2.7	Consumer Discretionary	13.5	10.9
China	1.5	2.6	Energy	3.7	4.5
Sweden	1.2	0.7	Communication Services	1.5	7.6
Netherlands	0.5	1.5	Materials	0.0	4.2
Others	0.0	22.3	Others	0.0	11.1
Cash	-0.1	0.0	Cash	-0.1	0.0

## Financial characteristics\*

Average weighted market capitalisation	USD 448.47 bn
Median market capitalisation	USD 56.61 bn

## Invesco Global Founders & Owners Fund

A-AD Shares

31 March 2024

#### **Important Information**

<sup>1</sup>On 7 September 2018, an Ireland-domiciled mutual fund, named Invesco Global Select Equity Fund was merged into Invesco Global Opportunities Fund. The Original Fund Launch date relates to the previous fund named: Invesco Global Opportunities Fund, which was renamed to Invesco Global Founders & Owners Fund on 29 April 2022.

<sup>2</sup>The Risk Indicator is subject to change and is correct based on the data available at the time of publication.

<sup>3</sup>The minimum investment amounts are: USD 1,500 / EUR 1,000 / GBP 1,000 / CHF 1,500 / SEK 10,000. Please contact us or refer to the most up to date Prospectus for details of minimum investment amounts in other currencies.

<sup>4</sup>The Ongoing Charges figure includes the annual management fee and other administrative or operating costs. It is a percentage of the value of your investment per year. This is an estimate based on actual costs over the last year. It excludes portfolio transaction costs except in the case of an entry or exit charge paid by the Fund when buying or selling shares/units in another fund.

This marketing communication is exclusively for use by Professional investors in Continental Europe, Cyprus, Jersey and Guernsey. This communication may also be used by financial intermediaries in the United States as defined below. It is not intended for and should not be distributed to the public. For the purpose of the distribution of this document, Continental Europe is defined as Austria, Belgium, Switzerland, Germany, Spain, Finland, France, Italy, Luxembourg, Netherlands, Norway, Sweden. By accepting this material, you consent to communicate with us in English, unless you inform us otherwise. Data as at 31 March 2024, unless otherwise stated.

This is marketing material and not financial advice. It is not intended as a recommendation to buy or sell any particular asset class, security or strategy. Regulatory requirements that require impartiality of investment/investment strategy recommendations are therefore not applicable nor are any prohibitions to trade before publication. Views and opinions are based on current market conditions and are subject to change. Any scheme provided by the Cyprus regulatory system, for the protection of retail clients, does not apply to offshore investments. Compensation under any such scheme will not be available. The Invesco Global Founders & Owners Fund is subject to the provisions of the European Directive 2009/65/EC. For information on our funds and the relevant risks, refer to the Key Information Documents/Key Investor Information Documents (local languages) and Prospectus (English, French, German, Spanish, Italian), and the financial reports, available from www.invesco.eu. A summary of investor rights is available in English from www.invescomanagementcompany.lu. The management company may terminate marketing arrangements. Not all share classes of this fund may be available for public sale in all jurisdictions and not all share classes are the same nor do they necessarily suit every investor.

© 2024 Morningstar. All rights reserved. The information contained herein: (1) is proprietary to Morningstar and/or its content providers; (2) may not be copied or distributed; and (3) is not warranted to be accurate, complete or timely. Neither Morningstar nor its content providers are responsible for any damages or losses arising from any use of this information.

Issued by Invesco Management S.A., President Building, 37A Avenue JF Kennedy, L-1855 Luxembourg, regulated by the Commission de Surveillance du Secteur Financier, Luxembourg. **Jersey:** Consent under the Control of Borrowing (Jersey) Order 1958 (the "COBO Order") has not been obtained for the circulation of this document. The offer that is the subject of this document may only be made in Jersey where it is valid in the United Kingdom. **In Guernsey the fund can only be promoted to Professional Clients. Switzerland:** Issued in Switzerland by Invesco Asset Management (Schweiz) AG, who act as representative for the funds distributed in Switzerland. Paying agent in Switzerland: BNP PARIBAS, Paris, Zurich Branch, Selnaustrasse 16 8002 Zürich. The Prospectus, Key Information Document, and financial reports may be obtained free of charge from the Representative. The funds are domiciled in Luxembourg. **Additional information for financial intermediaries in the United States:** This document is intended for distribution to US financial intermediaries for informational purposes and in relation to their activities with offshore clients only. The Funds are not registered under any US securities law, and may not be offered or sold directly or indirectly in the US, its territories or possessions, nor to any US persons, citizens or residents. The Fund must not be marketed on US soil. Issued in the US by Invesco Distributors, Inc., 11 Greenway Plaza, Suite 1000, Houston, Texas 77046, USA. Invesco Distributors, Inc. is the appointed US sub-distributor of the Invesco Funds SICAV. All entities are indirect, wholly owned subsidiaries of Invesco Ltd.

## Invesco Global Founders & Owners Fund

A-AD Shares

31 March 2024

## SFDR (Sustainable Finance Disclosure Regulation)

The Fund complies with Article 8 with respect to the EU's Sustainable Finance Disclosure Regulation\*. As such, the fund promotes, among other characteristics, environmental or social characteristics or a combination of those characteristics. In addition, the companies in which the fund invests follow good governance practices. \*Regulation (EU) 2019/2088 on sustainability - related disclosures in the financial services sector.

#### **Exclusion Framework**

The Fund embeds an exclusionary framework to specific activities based on UN Global Compact, severe governmental sanctions, revenue thresholds for certain activities linked to environmental and/or social criteria, as well as ensuring that companies follow good governance practices. The list of activities and their thresholds are listed below. For further details on the exclusion framework and characteristics applied by the fund please refer to the website of the manager https://www.invescomanagementcompany.lu:

UN Global Compact	- Non-Compliant		
Country sanctions	- Sanctioned investments are prohibited*		
Controversial weapons	- 0% of revenue including companies involved in the manufacture of nuclear warheads or whole nuclear missiles outside of the Non-Proliferation Treaty (NPT)		
Coal	- Thermal Coal extraction: >=5% of revenue - Thermal Coal Power Generation: >=10% of revenue		
Unconventional oil & gas	- >= 5% of revenue on each of the following: Artic oil & gas exploration; Oil sands extraction; Shale energy extraction;		
Tobacco	- Tobacco Products production: >=5% of revenue - Tobacco related products and services: >=5% of revenue		
Others	- Recreational cannabis: >=5% of revenue		
Good governance	<ul> <li>Ensure that companies follow good governance practices in the areas of sound management structures, employee relations, remuneration and tax compliance</li> </ul>		

\*At Invesco we continuously monitor any applicable sanctions, including those imposed by the UN/US/EU and UK. These sanctions may preclude investments in the securities of various governments/regimes/entities and as such will be included in our compliance guidelines and workflows (designed to ensure compliance with such sanctions). The wording of international sanctions is something that we pay particular attention to as there are occasions where sanctions can exist in limited form, for example allowing investments in the secondary market. In addition to sanctions targeting entire countries, there are other thematic regimes, which may focus for example on human rights, cyber attacks, terrorist financing and corruption, which may apply to both individuals and/or entities/corporations.

Any investment decision should take into account all the characteristics of the fund as described in the legal documents. For sustainability related aspects, please refer to: https://www.invescomanagementcompany.lu/lux-manco/literature.

### Invesco's Commitment to ESG

Invesco has an investment-led ESG approach. We provide a comprehensive range of ESG-focused capabilities that enable clients to express their values through investing. We also integrate financially material ESG considerations across our investment platform, taking into account critical factors that help us deliver strong outcomes to clients.