GAM Star Fund p.l.c. GAM Star Global Defensive U EUR Hdg Acc

Marketing Material - Data as of 31.03.2024

NAV per share EUR 11.3612

Fund description

Investment objective and overview

The investment objective of the Fund is to achieve long term capital growth. The Fund seeks to achieve this objective by investment primarily in open ended collective investment schemes which gain exposure to equities (e.g. shares), Fixed Income Securities (with no restriction on the minimum credit rating), property, commodities and currencies.

Opportunities

The Fund invests in a broadly diversified investment universe and seeks opportunities for returns wherever they exist The objective is to identify the potential investments that, in the Investment manager's opinion, are attractive and could generate positive

opportunities for investors A highly qualified and experienced management team actively manages the Fund on the basis of a fundamental valuation approach.

Risk factors

Capital at Risk: all financial investments involve an element of risk. Therefore, the value of the investment and the income from it will vary and the initial investment amount cannot be guaranteed.

Credit Risk / Debt Securities: bonds may be subject to significant fluctuations in value. Bonds are subject to credit risk and interest rate risk Credit Risk / Non-Investment Grade: non-investment grade securities, which will generally pay higher yields than more highly rated securities, will be subject to greater market and credit risk, affecting the performance of the Fund.

Currency Risk - Non Base Currency Share Class: non-base currency share classes may or may not be hedged to the base currency of the Fund. Changes in exchange rates will have an impact on the value of shares in the Fund which are not denominated in the base currency. Where hedging

strategies are employed, they may not be fully effective. Equity: investments in equities (directly or indirectly via derivatives) may be subject to significant fluctuations in value

Interest Rate Risk: a rise or fall in interest rates causes fluctuations in the value of fixed income securities, which may result in a decline or an increase in the value of such investments.

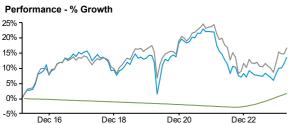
Liquidity Risk (Fund of Funds): investments in other funds are subject to the liquidity of those underlying funds. If underlying funds suspend or Operational Risk / Third Parties: investments in other funds have direct and indirect dependence on other service providers. The Fund may suffer

disruption or loss in the event of their failure. List Not Exhaustive: This list of risk factors is not exhaustive. Please refer to the relevant Fund's Prospectus.

Fund performance

Performance in %		Cumulative					Annualised			
	YTD	1 M	3M	1Y	3Y	5Y	Since launch	3Y	5Y	Since launch
Fund	3.27	1.80	3.27	5.32	-4.45	2.70	13.61	-1.51	0.53	1.59
Benchmark	1.15	1.67	1.15	4.55	-2.70	3.97	16.76	-0.91	0.78	1.93
Rolling performance										

Mar - Mar (%)	2019 - 2020	2020 - 2021	2021 - 2022	2022 - 2023	2023 - 2024
Fund	-8.25	17.15	-3.57	-5.92	5.32
Benchmark	-4.88	12.35	0.00	-6.93	4.55





Investments

Risk profile



Fund facts

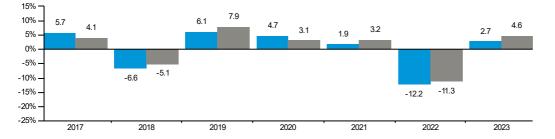
Fund management company: GAM Fund Management Limited Investment management company: GAM International Management Limited Fund managed by: Charles Hepworth, James McDaid Legal structure: PLC (IE) Domicile: Ireland Benchmark: Lipper Global Mixed Asset Conservative (GAM Hedged) in EUR Benchmark 2: Average EUR 1 Month Deposit Rate Return IA Sector: Volatility Managed Inception date of the fund: 21.11.2012 Inception date of the class: 17.02.2016 Total fund assets: EUR 14.1 m Base currency of the class: EUR Currency hedging: hedged against base currency Min investment of the class: EUR 1,000,000 Dealing day: Daily Subscriptions (Cut off): Daily (10:00 GMT) Redemptions (Cut off): Daily (10:00 GMT) Investment manager and sponsor fees: 1.35% Please see the current fund prospectus for further details on fees and charges. Ongoing charge: 2.03%, 31.12.2023 ISIN: IE00BYQ0FJ55 Bloomberg: GAMDEUE ID SEDOL: BYQ0FJ5 Valoren: 31581894 Data sources: RIMES

Contact details

GAM Fund Management Limited Dockline. Mayor Street, IFSC, Dublin, Ireland Freephone: 0800 919 927 (UK only) Tel: +353 (0) 1 6093927 Fax: +353 (0) 1 6117941

For updates on this fund see www.gam.com. Access may be subject to certain restrictions.

Calendar year performance in %



Key to charts and tables:

Fund: GAM Star Global Defensive U EUR Hdg Acc Benchmark: Lipper Global Mixed Asset Conservative (GAM Hedged) in EUR

Benchmark 2: Average EUR 1 Month Deposit Rate Return

Past performance is not an indicator of future performance and current or future trends. The performance values refer to the net asset value and are calculated without the commission and costs incurred on issue, redemption or swapping (e.g. transaction and custody costs of the investor). The fund does not include the security of capital which is characteristic of a deposit with a bank or building society. The indications are based on figures denominated in EUR. If this currency is different from the currency of the country in which the investor is resident, the return may increase or decrease as a result of currency fluctuations. Indices cannot be purchased directly

Before subscribing, please read the prospectus and the KIID which are available at www.gam.com or from your distributor.

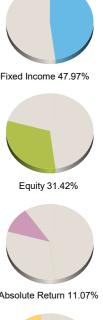
Benchmark: Until 01.02.2018 IA Mixed Investment 0-35% Share Average.

Statistics for the indices used in this report have been prepared using currency hedged index levels produced by GAM for valid comparison to our currency hedged fund product. Details of GAM's index currency hedging calculation process can be supplied upon request.



Model asset allocation breakdown

Asset Class	Region	Name	% of Fund	
Fixed Income	Credit	GAM Star Credit Opportunities (GBP) Z II GBP Acc	8.98	
		GAM Star MBS Total Return Institutional GBP Hdg Acc	8.01	
		GAM Star MBS Total Return W GBP Acc	6.02	
	Money Market	Lyxor Smart Overnight Return UCITS ETF	14.99	
		iShares USD Treasury Bond 1-3yr UCITS ETF	9.97	
Equity	Asia Pacific	Veritas Funds PLC - Veritas Asian Fund	3.01	Fixed Incor
	Cont'l Europe	AMUNDI PRIME EUROZONE UCITS ETF DR	1.51	T IXEd IIICOI
		BlackRock Global Funds - Continental European Flexible Fund	1.50	
		Comgest Growth PLC - Growth Europe Ex UK	1.49	
	Emerging	Aubrey Capital Management Access - Aubrey Glbl Emerging	2.01	
		Amundi MSCI Emerging Markets UCITS ETF	2.00	
		Redwheel Global Emerging Markets Fund	1.99	
	Japan Equity	JPMorgan Fund ICVC - JPM Japan Fund	2.95	
		Chikara Funds plc - Chikara Japan Alpha Fund	2.95	Equity
	North America	iShares Edge MSCI USA Value Factor UCITS ETF	4.06	
		Amundi Prime USA UCITS ETF	2.99	
		Loomis Sayles US Growth Equity Fund	2.97	
	United Kingdom	iShares plc - iShares Core FTSE 100 UCITS ETF	2.00	
Absolute Return	Macro	EI Sturdza Funds PLC - Strategic Long Short Fund	6.08	
		JPM Global Macro Opportunities Fund	4.99	Abaaluta D
Alternative	Commodities	iShares Physical Gold ETC	6.10	Absolute R
Liquidity		Liquidity	3.43	





Alternative 6.10%



Liquidity 3.43%

Allocations and holdings are subject to change. Past performance is not an indicator of future performance and current or future trends.

Glossary

Ongoing charge: the ongoing charge is a measure of the annual expenses incurred by a fund and is expressed as a percentage. It allows an accurate comparison of the costs of funds from different companies to be made.

Risk rating: The summary risk indicator is a combination of a market risk measure and credit risk measure. The market risk measure is based on an annualized volatility measure , calculated over the last 5 years of history if available. Where 5 years' performance history is not available the data is supplemented by proxy fund, benchmark data or a simulated historical series as appropriate. This profile is determined using historical data, as such may not be a reliable indication for the future risk profile. The credit risk measure is assessing credit and concentration risk within the portfolio. The indicators are not guaranteed and may shift over time. The lowest category does not mean 'risk free'.

Important legal information

Source: GAM, unless otherwise stated. (Where applicable and, unless otherwise noted, performance is shown net of fees, on a NAV to NAV basis).GAM has not independently verified the information is sources and GAM gives no assurance, expressed or implied, as to whether such information is accurate, frue or complete. This document is not intended for distribution or use by persons or entities with nationality of with their residence, dmicilie or registread office in a State or Country in which such distribution, publication, making available or use is contrary to laws or other regulations. The responsibility for the further use of fund descriptions contained in this document lue is solely relied on in making an investment or other decision. This document qualifies as marketing material. The views expressed herein are toxes of the manager at the time and are subject to change. The price of shares may go down as well as up and the price will depend on fluctuations in financial markets outside GAM's control. As a result an investor may not get back the amount invested. Past performance is not indicative of future performance and reference to a security is not a recommendation to buy or sell that security. Allocations and holdings are subject to change. This document is amere advertisement and not an invitation to invest in any GAM product or strategy. Investments should only be made after a thorough reading of the current prospectus, the collective investment agreement (contractual funds), the articles of association/investment angulations. Therefore, no accive marketing must be carried out for them. Subscriptions will only be received and shares or units issued on the basis of the current fund prospectus. Shares of the fund have not been registered under the US Securities Act of 1933, as amended (the "Securities Act") and the fund is not registered under the US Securities Act of 1933, as amended (the "Securities Act") and the fund is not registered under the US securities Act of 1933, as amended (the "Securities Act

GAM Investments

from the representative and paying agent Liechtenstein LGT Bank AG, Herrengasse 12, FL-9490 Vaduz or on the internet at www.gam.com. LUXEMBOURG: The legal documents in English can be obtained free of charge, from the Paying Agent in Luxembourg J.P. Morgan Bank Luxembourg S.A., 6, route de Trèves, L-2633, Senningerberg or on the internet at www.gam.com. NETHERLANDS: The English version of the prospectus and the Dutch version of the NID can be obtained free of charge on the internet at www.gam.com. NORWAY: The English version of the KIID can be obtained, free of charge, on the internet at www.gam.com. SPAIN: The legal documents in English and the KIID in Spanish can be obtained free of charge from the prospectus and the Portuguese version of the KIID can be obtained, free of charge, on the internet at www.gam.com. SPAIN: The legal documents in English version of the prospectus and the Swedish version of the KIID can be obtained free of charge from the Paying Agent MFEX Mutual Funds Exchange AB, Linnégatan 9-11, SE-114 47 Stockholm or on the internet at www.gam.com. UK: As far as UCITS domiciled in Ireland described herein are recognised schemes under section 264 of the Financial Services and Markets Act 2000: Copies of the legal documents can be obtained in English, rise of charge, from the Facilities Agent GAM Sterling Management Limited, 8 Finsbury Circus, London EC2M 7GB (authorised and regulated by the FCA) or on the internet at www.gam.com. INvestments in the funds are not protected by the Financial Services Compensation Scheme. ITALY: This document is destined exclusively for internal use by intermediaries appointed by GAM and/or institutional or qualified investors and shall not be passed on to third parties. The English version of the KIID can be obtained, free of charge, on the internet at www.gam.com. ASIA PACIFIC: In other countries in Asia Pacific, this material should only be distributed in acordance with weight and/or institutional or qualified investors (as defined in the above mentioned restrictio