

# Crabel Gemini UCITS Fund CTA/Managed Futures

### **Performance Returns**

\*The Crabel Gemini UCITS Fund returned -0.98% during the month of February (USD Institutional Class).

### **Monthly Returns**

	Jan	Feb	Mar	Apr	Мау	Jun	Jul	Aug	Sept	Oct	Nov	Dec	Y-T-D
2024	-2.86%	-0.98%											-3.81%
2023	2.50%	-0.35%	-1.30%	0.51%	-1.99%	1.33%	-0.63%	-2.16%	-0.48%	-1.92%	2.92%	2.64%	0.89%
2022	-1.26%	-0.24%	3.29%	0.92%	0.48%	0.31%	1.49%	-1.97%	-2.54%	1.41%	-0.81%	-1.93%	-1.00%
2021	-1.47%	1.92%	0.31%	0.75%	0.00%	0.69%	-1.23%	0.54%	-1.63%	2.38%	0.71%	0.85%	3.80%
2020	-0.07%	0.98%	2.43%	0.93%	-1.22%	1.29%	0.12%	-2.32%	-0.71%	-2.43%	1.36%	1.11%	1.35%
2019	-1.40%	-0.77%	3.84%	1.03%	-2.34%	5.18%	0.04%	3.09%	-1.53%	0.55%	1.41%	-0.95%	8.13%
2018	6.50%	- 2.22%	2.23%	0.04%	- 0.09%	- 1.84%	0.32%	1.33%	0.88%	- 0.60%	1.92%	2.33%	11.05%
2017										1.58%	- 1.15%	- 1.30%	- 0.89%

The performance figures quoted above represent the performance of the Crabel Gemini UCITS Fund, USD Founder Share Class (1.25% Mgt. Fee/ 0.00% Perf. Fee), since launch on 2 October 2017 until 31 December 2019. Performance figures after 31 December 2019 represent the performance of the USD Institutional Share Class (2.00% Mgt. Fee/0.00% Perf. Fee), these performance figures refer to the past and past performance is not a reliable guide to future performance.

### Investment Objective & Strategy

The Crabel Gemini UCITS Fund is advised by managed futures trading pioneer, Crabel Capital Management, LLC. Crabel Gemini is a systematic portfolio of predominantly short holding period strategies designed to target behavioral and structural market inefficiencies across a broadly diversified set of global futures and foreign exchange instruments.

The portfolio is structured to provide low correlation to all traditional and alternative asset classes and to offer a unique source of returns with over 50 differentiated and stand-alone strategy frameworks composing the program. Crabel's focus on execution excellence provides a further advantage in efficiently accessing unique exposures in approximately 200 markets. Strategies are generally driven by price or derivatives of price such as volatility, correlation and term structure.

Most strategies are designed to work symmetrically, either long or short. The program has an approximate 10-day average hold timeframe (with a range of two days to several months) and targets a 10% annualized standard deviation. The program utilizes a multi-tiered approach to risk control that includes: dynamic sizing of new trades relative to market volatility, the use of price - as well as time-based stops and a real-time VaR-based position sizing mechanism that seeks to constrain overall portfolio risk.

### Monthly Commentary

The Crabel Gemini UCITS Fund was down -0.98% in February, lowering the year-to-date return to -3.81%. A difficult month was a result of small losses in three of four market sectors and three of four strategy categories. The key challenges for the portfolio were significant price shifts and whipsaws that stalled or reversed multi-day directionality. There were several markets that stood out as particularly difficult. Gold and Silver markets generally do not have a large individual impact on the portfolio's performance. However, because of the lack of multi-day directional follow-through during the month, both were among the most challenging. Similarly, many foreign exchange markets remained choppy through the month due to an uncertain inflationary environment. While few of those markets were among the worst performers on the month, small losses across the sector contributed to a negative attribution. The British Pound and Mexican Peso were among the most problematic. In many foreign exchange markets, Volatility Breakout strategies struggled with the protracted range-bound price action that followed the sharp rally in the US dollar over the first several trading days. There were, however, pockets of useful price movement that the portfolio captured. The fixed income sector produced a modest gain in Volatility Breakout and Opportunistic strategies as slowly increasing yields provided sufficient price directionality for strategies to capture.

### Why Gemini?

- Uncorrelated Philosophy The portfolio is designed to have low correlation to both traditional asset classes and trend following strategies.
- Aggressive Trading Cost Reduction The cost to execute adds up far more quickly than is realized.
  Trade slippage is reduced through Crabel's proprietary algorithmic execution infrastructure.
- Unique Holding Timeframe Strategies trade a balanced array of timeframes but average to a 10-day holding period.
- 40 Strategy Concepts in Four Categories (i) Volatility Breakout; (ii) Mean Reversion; (iii) Factor Timing; (iv) Opportunistic

### **The Manager**



Crabel is a global alternative investment firm specializing in systematic, automated trading of worldwide futures and foreign exchange. The Los Angeles based firm was founded by short-term trading pioneer Toby Crabel and has delivered over 30 years of uncorrelated returns for its institutional clients. The firm has developed a diverse array of trading strategies designed to systematically capture market anomalies implemented through a technologically advanced, low latency infrastructure. Global co-location facilities and proprietary execution algorithms allow the firm to efficiently trade in approximately 200 futures and foreign exchange markets.

### **Fund Facts**

Structure	UCITS Fund
Domicile	Ireland
Liquidity	Daily
Fund AUM	\$257 million
Strategy AUM	\$2.415 billion
Inception	2 October, 2017

Share Class	Institutional Class/Institutional Class B/ Institutional Class B Distributing
Currency	EUR/USD/CHF/GBP/JPY
Mgt. Fee	2.00%/1.75%/1.75%
Perf. Fee	0.00%
Min Init. Sub.	1,000,000/25,000,000/25,000,000
ISIN Codes	EUR:IE00BF2X9933/IE00BKPFDC28
	USD:IE00BF2X9C65/IE00BKPFD998
	CHF:IE00BF2X9B58/IE00BKPFDD35
	GBP:IE00BF2X9D72/IE00BKPFDB11
	/IE0004KAY1N4
	JPY: IE00BMGNJ762/IE00BMGNJC13

Share Class	Institutional Class A Pooled/ Institutional Class A Pooled Distributing					
Currency	EUR/USD/CHF/GBP/JPY					
Mgt. Fee	0.25%					
Perf. Fee	20.00%					
Min Init. Sub.	25,000,000					
ISIN Codes	EUR:IE00BKPFD774					
	USD:IE00BKPFD550					
	CHF:IE00BKPFD881					
	GBP:IE00BKPFD667/IE000PW96V61 JPY:IE00BMGNJB06					

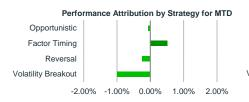
Share Class	Retail Class				
Currency	EUR/USD/CHF/GBP/JPY				
Mgt. Fee	2.50%				
Perf. Fee	0.00%				
Min Init. Sub.	10,000				
ISIN Codes	EUR: IE00BKPFDH72				
	USD: IE00BKPFDF58				
	CHF: IE00BKPFDJ96				
	GBP: IE00BKPFDG65				
	JPY: IE00BMGNJD20				

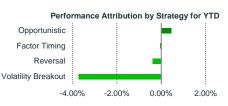
Please note: The ISINs that relate to share classes with performance fees are pooled share classes. There are non-pooled share classes available and outlined in the fund supplement for clients who can accommodate performance fee equalisation methodology. More details on performance fee methodology is outlined in the fund's supplement. All non-base currency share classes are hedged back to the base currency (in this case, USD).



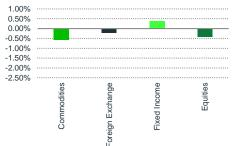
# Crabel Gemini UCITS Fund **CTA/Managed Futures**

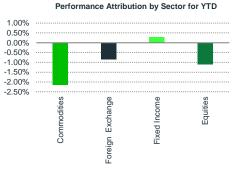
# Crabel Gemini UCITS Fund Attribution (Gross)





Monthly Performance Attribution by Sector





### **Crabel Gemini UCITS Fund Statistics**

CAGR	2.92%	Max DD	-10.00%
Annualized STDEV	6.39%	Max Positive Month	6.50%
Sharpe Ratio (Rf=0)	0.46	Max Negative Month	-2.86%

### Monthly Returns – Crabel Gemini Strategy (non-UCITS)^

	Jan	Feb	Mar	Apr	Мау	Jun	Jul	Aug	Sept	Oct	Nov	Dec	Y-T-D
2024	-5.08%	-0.65*											-5.70%*
2023	3.11%	-0.82%	-1.60%	0.86%	-2.54%	1.72%	-0.83%	-2.41%	-1.03%	-1.66%	3.22%	4.46%	2.19%
2022	-1.00%	-0.24%	3.46%	1.21%	0.07%	1.45%	1.20%	-1.39%	-3.51%	1.47%	-1.99%	-1.93%	-1.41%
2021	-1.57%	1.81%	0.41%	0.77%	-0.10%	1.05%	-1.20%	0.66%	-1.74%	2.79%	0.66%	0.87%	4.40%
2020	0.09%	1.19%	2.01%	0.87%	-1.30%	1.57%	-0.01%	-2.11%	-0.61%	-2.34%	1.29%	1.23%	1.78%
2019	-1.34%	-1.13%	4.50%	0.84%	-2.04%	4.86%	-0.03%	2.95%	-1.09%	-0.01%	1.43%	-1.26%	7.65%
2018	6.41%	-2.20%	2.37%	0.01%	- 0.05%	-1.99%	- 0.05%	1.74%	0.92%	- 0.64%	1.58%	3.12%	11.47%
2017	0.66%	-0.87%	2.27%	- 0.72%	0.48%	-1.30%	- 0.95%	-3.38%	- 0.07%	2.56%	-1.53%	- 1.09%	- 4.02%
2016	-	-	-	-	-	-	1.61%	- 0.44%	- 3.00%	- 2.36%	-0.75%	1.06%	- 3.89%

<sup>A</sup>The above performance pertains to a representative account of the Crabel Gemini Strategy and is not representative of the MontLake Crabel Gemini UCITS Fund. UCITS Funds have to abide by certain investment restrictions and consequently the performance of the MontLake Crabel Gemini UCITS Fund may not be similar to that presented above.

## **Contact Details**

Investor Contact								
Waystone Capital Solutions (UK) Ltd								
2nd Floor, 20-22 Bedford Row								
Holborn, London								
T: +44 207 290 9493								
investmentsolutions@waystone.com								

#### Management Company Waystone Management Company (IE) Ltd 4th Floor, 35 Shelbourne Road, Ballsbridge Dublin D04 A4E0, Ireland T: +353 1 533 7020 investorrelations@waystone.com

## Investment Manager

Crabel Capital Management, LLC 1999 Avenue of the Stars, Suite 2550 Los Angeles, CA 90067 T: +1 (310) 651-2900 clientrelations@crabel.com



**Michael Pomada** President & CEO

Michael Pomada is President and Chief Executive Officer of CCM and a member of the firm's Leadership and Management Committees. In addition to his executive role, Michael is also the Portfolio Manager of Crabel Gemini and Crabel Contra and developed Crabel Advanced Trend. He spends his time on research and product development, as well as overseeing the front office teams. Michael joined CCM in April 2008 as a portfolio manager focusing on the firm's Equity Main strategies. In late 2009, he spearheaded a firmwide initiative to revamp the organization's trading infrastructure, execution process, and microstructure research. He went on to serve as CCM's Chief Operating Officer from June 2011 to July 2016 when he became President and CEO. Prior to joining CCM, Michael spent time at UBS and managed portfolios at Manchester Trading (Niederhoffer) and Coast Asset Management. He began his career in sales and business development in the interactive entertainment industry before transitioning into finance. A graduate of the University of California, Berkeley, Michael also holds an MBA with a concentration in investments and statistics from the University of Southern California.



### Steve Wisdom **Portfolio Manager**

Steve Wisdom is a Senior Partner at CCM and a member of the firm's Leadership and Management Committees. He is also the Portfolio Manager of Crabel Gemini and Crabel Contra. Before joining CCM in January 2008, Steve served as Chief Operating Officer at Manchester Trading with responsibility for (Niederhoffer) trade management and development, research direction and oversight, technology and infrastructure, client and broker relations, and trading and position management. Prior to his time at Manchester Trading, Steve developed systematic and automated US equity trading strategies at Deephaven Fund and traded futures, forex, and energy markets for the proprietary trading group at Société Générale. He began his career in finance developing research and trading strategies at Trout Trading. Steve graduated from Harvard College with a bachelor's degree in philosophy with a focus on symbolic logic and coursework in mathematics, applied mathematics, finance, and economics.

### Disclaimer

RISK WARNING: Past performance is not a reliable indicator of future results, prices of investments and the returns from them may fall as well as rise. Investments in equities are subject to market risk. Changes in exchange rates may Krsk warking react performance is not a reliable indication of tuber results, prices on investments and the reliants from their may rain as well as the investments in equiles and subject to transmiss in equiles and under a subject to reliance instruments are subject to transmiss. The distribution of this report does not constitute an offer or solicitation and this notice shall not be construed as an offer of sale in any other fund managed or advised by Crabel Capital Management, LLC or Waystone Management Company (IE) Ltd ('Waystone'). The Investment Manager expects that typical investment in the construed as an offer of sale in any other fund managed or advised by Crabel Capital Management, LLC or Waystone Management Company (IE) Ltd ('Waystone'). The Investment Manager expects that typical investment in the Fund's any used to the fund subject lower and the fund state and any other fund managed or advised by Crabel Capital Management, LLC or Waystone Management Company (IE) Ltd ('Waystone'). The Investment Manager expects that typical investment in the Fund's subject lower and the will be based on the fuld tetalis contained in the Fund's Subject lower and the fund action and evaluate and accurate although neither Waystone nor Crabel Capital Management, LLC accepts liability for the accuracy of the contents. The Representative in Switzerland is Waystone Fund Services (Switzerland) SA, Avenue Villamont 17, 1005 Lausanne, Switzerland, whilst the Paying Agent is NPB Neue Privat Bank AG, Limmatquai 1/am Bellevue, P.O. Box, CH -8024 Zurich. In respect of the units distributed in or from Switzerland, the place of performance and jurisdiction is at the registered office of the Switze Access the anget adding a dependence of the organize the anget adding be obtained free of charge at the registered office of the Swiss Representative. Issued and approved by Waystone Management Company (IE) Ltd. Waystone does not office investment advice or make recommendations, regarding investments. The Manager of the Fund is Waystone Management Company (IE) Ltd. Waystone does not office at the advice or make recommendations, regarding investments. The Manager of the Fund is Waystone Management Company (IE) Ltd. Waystone does not office at the advice or make recommendations are regarding investments. The Manager of the Fund is Waystone Management Company (IE) Ltd. Waystone Manager of the Fund is Waystone Management, LLC is authorised and regulated by the Securities Exchange Commission (the "SEC"). The MontLake UCITS Platform ICAV is registered and regulated as an open-ended Irish collective asset-management vehicle with segregated liability between sub-Funds formed under the Irish Collective Asset management Vehicles Act 2015 and authorised by the Central Bank as a UCITS pursuant to the UCITS Regulations. This notice shall not be construed as an offer of sale in the Fund. The state of the origin of the Fund is the Republic of Ireland. The performance data do not take account of the commissions and costs incurred on the issue and redemption of units. Authorised and Regulated by the Central Bank of Ireland. The Management Company may decide to terminate the arrangements made for the marketing of the Fund in accordance with Article 93a of Directive 2009/65/EC. To view the Summary of Investor Rights, please visit the following link. This is marketing material for professional investors