GAM Swiss Equity R CHF Acc

Marketing Material - Data as of 31.03.2024

NAV per share CHF 153.14



Investment objective and overview

The fund aims to achieve long-term capital appreciation primarily through investments in a diversified portfolio of shares in Swiss companies or companies with their main business activities in Switzerland. The fund serves risk-aware investors who are convinced of the medium- to long-term potential of Swiss companies and wish to cover their investment needs in this area with a single product.

The Fund invests in a broadly diversified equity universe and seeks opportunities for returns wherever they exist

The objective is to identify the potential investments that, in the Investment manager's opinion, are attractive and could generate positive opportunities for investors.

A highly qualified and experienced management team actively manages the Fund on the basis of a fundamental valuation approach. The Fund gives access to an actively managed portfolio of Swiss equities.

Capital at Risk: all financial investments involve an element of risk. Therefore, the value of the investment and the income from it will vary and the initial investment amount cannot be guaranteed.

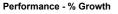
Currency Risk - Non Base Currency Share Class: non-base currency share classes may or may not be hedged to the base currency of the Fund. Changes in exchange rates will have an impact on the value of shares in the Fund which are not denominated in the base currency. Where hedging strategies are employed, they may not be fully effective. **Equity:** investments in equities (directly or indirectly via derivatives) may be subject to significant fluctuations in value

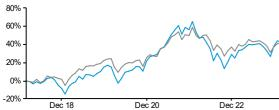
Single Country Risk: investment in companies of a single country may be subject to greater political, social, economic and tax risks and may be more volatile than investments in more broadly diversified funds. Local tax law may change retrospectively and without notice.

List Not Exhaustive: This list of risk factors is not exhaustive. Please refer to the relevant Fund's Prospectus.

Fund performance

Performance in %	Cumulative							Annualised		
	YTD	1M	3M	1Y	3Y	5Y	Since launch	3Y	5Y	Since launch
Fund	6.29	3.73	6.29	11.55	12.94	54.81	53.14	4.15	9.13	7.23
Benchmark	5.98	3.94	5.98	6.16	10.19	37.38	49.25	3.29	6.55	6.78
Rolling performance										
Mar - Mar (%)		2019 - 2	020	2020 - 2	021	2021 - 20	022	2022 - 2023	2	023 - 2024
Fund			1.46	39	9.10	9	.20	-7.29		11.55
Benchmark		(0.70	2	3.81	10	.87	-6.38		6.16





Fund statistics*

Deposit Rate

Statistic	Fund	Benchmark
Annualised standard deviation (%)	16.84	12.79
Beta	1.24	n.a.
Correlation	0.94	n.a.
Sharpe ratio**	0.22	0.23
Tracking error (%)	6.39	n.a.
* Computed over 3 years		

**Risk free rate is Average CHF 1 Month

Risk profile



Fund facts

Fund management company: GAM (Luxembourg)

Investment management company: GAM Investment Management (Switzerland) AG Fund managed by: Daniel Häuselmann Legal structure: SICAV (LU) - Partie I Domicile: Luxembourg

Benchmark: Swiss SE SPI® in CHF Gross Total Return

Inception date of the fund: 28.11.1991 Inception date of the class: 21.02.2018 Total fund assets: CHF 213.26 m Base currency of the class: CHF Currency hedging: not hedged against base

currency

Dealing day: Daily Subscriptions (Cut off): Daily (15:00 CET) Redemptions (Cut off): Daily (15:00 CET) Management fee: 0.40%

Please see the current fund prospectus for further details on fees and charges. Ongoing charge: 0.75%, 31.12.2023 ISIN: LU1774054420

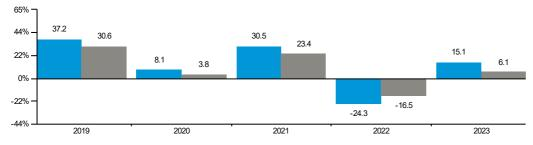
Bloomberg: GAMSWER LX Valoren: 40429722 WKN: A2.IECO Data sources: RIMES

Contact details

GAM (Luxembourg) S.A. Grand-Rue 25 1661 Luxembourg Tel: +352 26 48 44 01

For updates on this fund see www.gam.com. Access may be subject to certain restrictions.

Calendar year performance in %



Key to charts and tables:

Fund: GAM Swiss Equity R CHF Acc Benchmark: Swiss SE SPI® in CHF Gross Total Return

Past performance is not an indicator of future performance and current or future trends. The performance values refer to the net asset value and are calculated without the commission and costs incurred on issue, redemption or swapping (e.g. transaction and custody costs of the investor). The fund does not include the security of capital which is characteristic of a deposit with a bank or building society. The indications are based on figures denominated in CHF. If this currency is different from the currency of the country in which the investor is resident, the return may increase or decrease as a result of currency fluctuations. Indices cannot be purchased directly

Before subscribing, please read the prospectus and the KIID which are available at www.gam.com or from your distributor.

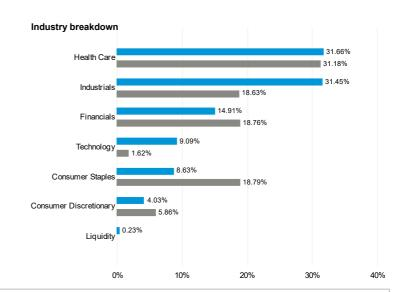




Asset allocation

Top 10 holdings

Name	% of Fund
Novartis AG	8.01
Nestle SA	6.00
Holcim AG	5.47
Roche Holding AG	5.12
UBS Group AG	5.03
Sika AG	4.38
Cie Financiere Richemont SA	4.03
Logitech International SA	3.90
Straumann Holding AG	3.43
ABB Ltd	3.40
Total	48.77



Key to charts and tables:

Fund: GAM Swiss Equity R CHF Acc Benchmark: Swiss SE SPI® in CHF Gross Total Return

Allocations and holdings are subject to change. Past performance is not an indicator of future performance and current or future trends.

Glossary

Ongoing charge: the ongoing charge is a measure of the annual expenses incurred by a fund and is expressed as a percentage. It allows an accurate comparison of the costs of funds from different companies to be made.

Risk rating: The summary risk indicator is a combination of a market risk measure and credit risk measure. The market risk measure is based on an annualized volatility measure, calculated over the last 5 years of history if available. Where 5 years' performance history is not available the data is supplemented by proxy fund, benchmark data or a simulated historical series as appropriate. This profile is determined using historical data, as such may not be a reliable indication for the future risk profile. The credit risk measure is assessing credit and concentration risk within the portfolio. The indicators are not guaranteed and may shift over time. The lowest category does not mean 'risk free'.

Important legal information

Source CAM, unless otherwise stated. (Where applicable and, unless otherwise noted, performance is shown not of fees, on a NAV to NAV basis). CAM has not independently verified the information from other sources and road, May eav no sustainance, expressed or implied, as to whether such information is accurate, two or complete. This document is contained for distribution to or use by persons or entities with nationality of or with their residence, derivative or contained and the properties of the contained of the substantial of the contained of the substantial or the such as a contained or the contained of the substantial or the substantial or the contained of the substantial or the



other than those to whom copies have been sent. Any offeree who purchases the product is purchasing it according to its own understanding, for its own benefit and on its own account and with no aim or intention of distributing or offering it to other parties. Any offeree who purchases the product has such knowledge, expertise, and experience in financial and business matters as to be capable of evaluating the risks and merits of an investment in the product. Nothing in this marketing document should be considered Investment Advice or Investment Marketing, as defined in the Regulation of Investment Advice, Investment Marketing and Portfolio Management Law, 1995. Within the UK, this material has been issued and approved by GAM London Ltd, 8 Finsbury Circus, London EC2M 7GB, authorised and regulated by the Financial Conduct Authority. The Management Company may decide to terminate the marketing arrangements made for the fund(s) in accordance with Article 93a of Directive 2009/65/EC / Article 32a of Directive 2011/61/EU (as applicable). A summary of shareholder rights can be obtained, free of charge, on the internet: www.gam.com/en/policies-and-disclosures.