EGON Asset Management

Fund objective

The Fund primarily invests direct or indirect in asset-backed securities listed in euros or converted to euros, distributed over different issuers, collaterals, sectors and countries. The Fund invests primarily in RMBS (Residential Mortgage Backed Securities), CMBS (Commercial Mortgage Backed Securities), Consumer Loans, Car Loans, Credit Card loans, Whole Business (repackaging of companies / company divisions) and other assetbacked securities. The investment process is focused on the addition of value by means of an active selection policy for issuers, collaterals, sectors and countries.



Key facts

Fund launch	11 November 2
Share class launch	10 April 2018
Sector	Fixed Income
Investor type	Institutional
Dividend	No
Structure	Open End
Listed	No
Fund structure	UCITS
ISIN	IE00BYZQPT40
Fund base currency	EUR
Total Fund size	6,389,594,622
Share class	USD
currency	
Share class size	266,739,251
Price ¹	10.76
Participations	24,799,437
Securities lending ²	
Revenue	0.00 bps
Assets lent	0.00 %

Performance

2016 Past performance does not predict future returns.

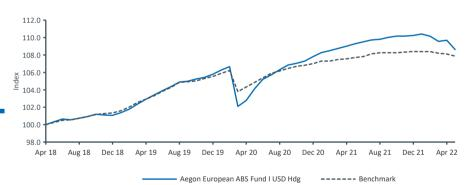
Performance⁴

	1m	3m	Ytd	Зу	5y	SI
Fund Gross return (%)	-0.98	-1.39	-1.47	1.65	-	1.98
Fund Net return (%)	-1.01	-1.46	-1.59	1.36	-	1.70
Benchmark (%)	-0.23	-0.47	-0.48	1.44	-	1.85
Tracking error ex post (%)	-	-	-	1.49	-	1.27
Information ratio	-	-	-	-0.05	-	-0.12

Benchmark

Bloomberg Barclays Capital Euro ABS Fixed and Floating Index (USD-Hedged)

Cumulative performance



The cumulative performance is based on total return data excluding management, service and entry or exit fees.

Management fee

Costs³

Service fee	0.06 %
OCF	0.34 %
Entry fee	0.05 %
Exit fee	0.05 %

0.28 %

The service fee is inversely scaled related to the fund size. The maximum applicable service fee is presented.

Aegon Asset Management applies partial ADL (Anti-Dilution Levy) which implies that the NAV of a fund is adjusted with the exit or entry fee only if the net cash flow exceeds a pre-determined limit.

The cost of investing will impact your investment. The return will be reduced by the fees and expenses that may be incurred in managing the investment. Fees may have a compounding effect

¹ Look for information on the current price at www.aegonam.com

² Securities lending contributes to the performance of the Fund. The Fund receives 72% of the total proceeds from securities lending. The costs for providing and conducting the securities lending program are charged by

Aegon Asset Management and partners and are already deducted from these proceeds. These proceeds are an estimation. The exact amount is known three weeks after month end.

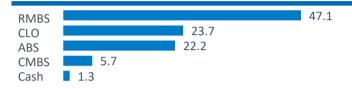
Source: Aegon Asset Management. Ongoing charges based on actual expenses over the year 2021.

⁴ Annualized (for periods longer than one year).

Discrete annual performance

lict future re	eturns.								
May 22	May 21	May 20	May 19	May 18	May 17	May 16	May 15	May 14	May 13
-0.62	4.94	0.70	3.07	-	-	-	-	-	-
-0.89	4.64	0.42	2.78	-	-	-	-	-	-
0.15	2.73	1.47	3.07	-	-	-	-	-	-
0.96	0.52	2.31	0.38	-	-	-	-	-	-
-1.08	3.57	-0.45	-0.72	-	-	-	-	-	-
	May 22 -0.62 -0.89 0.15 0.96	-0.62 4.94 -0.89 4.64 0.15 2.73 0.96 0.52	May 22 May 21 May 20 -0.62 4.94 0.70 -0.89 4.64 0.42 0.15 2.73 1.47 0.96 0.52 2.31	May 22 May 21 May 20 May 19 -0.62 4.94 0.70 3.07 -0.89 4.64 0.42 2.78 0.15 2.73 1.47 3.07 0.96 0.52 2.31 0.38	May 22 May 21 May 20 May 19 -0.62 4.94 0.70 3.07 - -0.89 4.64 0.42 2.78 - 0.15 2.73 1.47 3.07 - 0.96 0.52 2.31 0.38 -	May 22 May 21 May 20 May 19 May 19 -0.62 4.94 0.70 3.07 -0.89 4.64 0.42 2.78 0.15 2.73 1.47 3.07 0.96 0.52 2.31 0.38	May 22 May 21 May 20 May 19 May 18 May 17 -0.62 4.94 0.70 3.07 -0.63 4.64 0.42 2.78 -0.15 2.73 1.47 3.07 0.15 2.73 1.47 3.07	May 22 May 24 May 20 May 19 May 18 May 17 May 16 May 15 -0.62 4.94 0.70 3.07 .	May 22 May 24 May 20 May 19 May 18 May 17 May 16 May 14 -0.62 4.94 0.70 3.07 .

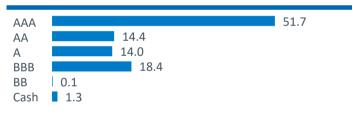
Sector allocation (%)



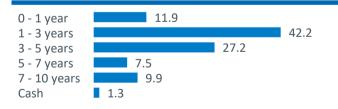
Currency allocation (%)

	Pre hedge	Post hedge
USD	0.0	100.0
EUR	69.0	0.0
GBP	31.0	0.0
Total	100.0	100.0

Rating allocation (%)



Maturity breakdown (%)



Top 10 holdings (%)

SLMA 2004-5X A6	2.9
SLM STUDENT LOAN	1.6
FSQ 2021-1GRX AGRN	1.4
HLFCT 2021-G A	1.3
BUMP 2021-BE1 A	1.1
FNGAL 1 A	1.0
TPMF 2019-A13X A1	1.0
SLMA 2004-10X A8	1.0
TWIN 2021-2 A	0.9
TAGST 2009-ENGY A1	0.9

Country allocation (%)

United Kingdom Mixed			25.3	31.9
Netherlands		12.7		
Spain	6.4			
United States	5.5			
France	3.9			
Ireland	3.7			
Germany	2.8			
Other	6.5			
Cash	1.3			

For Professional Investors only and not to be distributed to or relied upon by retail clients.

This is a marketing communication. Please refer to the Prospectus of the Fund and to the Key Investor Information Document before making any final investment decisions. The relevant documents can be found at aegonam.com. The principal risk of this product is the loss of capital.

Past performance does not predict future returns. Outcomes, including the payment of income, are not guaranteed.

Costs may increase or decrease as a result of currency and exchange rate fluctuations.

All data is sourced to Aegon Asset Management unless otherwise stated. The document is accurate at the time of writing but is subject to change without notice. Data attributed to a third party ("3rd Party Data") is proprietary to that third party and/or other suppliers (the "Data Owner") and is used by Aegon Investment Management B.V. under license. 3rd Party Data: (i) may not be copied or distributed; and (ii) is not warranted to be accurate, complete or timely. None of the Data Owner, Aegon Investment Management B.V. or any other person connected to, or from whom Aegon Investment Management B.V. sources, 3rd Party Data; Ii liable for any losses or liabilities arising from use of 3rd Party Data.

Aegon Asset Management Europe ICAV is an umbrella type open-ended investment company with variable capital, registered in the Republic of Ireland (Company No. C153036) at 25-28 North Wall Quay, International Financial Services Centre, Dublin 1. Board of Directors: M. Kirby, S.Donald and B. Wright. Aegon Asset Management Europe ICAV is regulated by the Central Bank of Ireland. Aegon Investment Management B.V. is the investment manager and promoter for Aegon Asset management Europe ICAV. Aegon Asset Management UK plc is an appointed sub-promoter for Aegon Asset management Europe ICAV.

Aegon Asset Management UK pic is authorized and regulated by the Financial Conduct Authority. Aegon Investment Management B.V. is registered with the Netherlands Authority for the Financial Markets as a licensed fund management company. On the basis of its fund management license Aegon Investment Management B.V. is also authorized to provide individual portfolio management and advisory services.