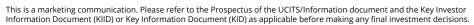
abrdn SICAV I - China Onshore Bond Fund



I Acc USD



Objective

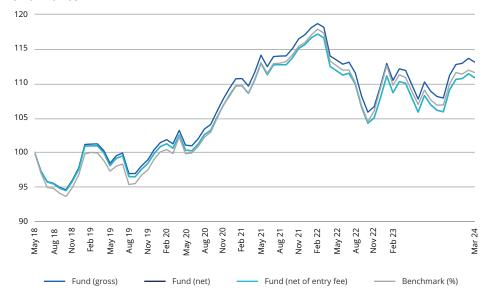
The Fund aims to achieve a combination of income and growth by investing in bonds (which are like loans that can pay a fixed or variable interest rate) issued by governments, government related bodies and/or corporations in Mainland China, priced in Onshore Renminbi (CNY).

The Fund aims to outperform the FTSE Chinese Government Bond Index (CNH) benchmark (before charges).

Portfolio securities

- The Fund invests at least two-thirds of its assets in bonds issued by governments, government related bodies and/or corporations in Mainland China, priced in Onshore Renminbi (CNY).
- The Fund may invest up to 100% of its assets in Mainland Chinese bonds listed or traded on Chinese Markets.
- The Fund may also invest in bonds priced in Offshore Renminbi (CNH) which are issued by governments, government-related bodies or corporations around the world, as well as bonds priced in other currencies which are issued by the Chinese government, government-related bodies or corporations based, or carrying out the majority of their business activities in mainland China.
- The Fund will not purchase securities that are rated below B- by Standard & Poor's ('S&P') or equivalent from another rating agency.

Performance



Cumulative and annualised performance

	1 month	6 months	Year to date	1 year	3 years (p.a.)	5 years (p.a.)	10 years (p.a.)
Fund (gross) (%)	-0,49	4,62	0,31	0,87	1,05	2,24	n/a
Fund (net) (%)	-0,52	4,44	0,22	0,52	0,70	1,89	n/a
Fund (net of entry fee) (%)	-0,52	4,44	0,22	0,52	0,70	1,89	n/a
Benchmark (%)	-0,32	4,41	0,00	0,28	0,90	2,23	n/a

Discrete annual returns - year to 31/3

	2024	2023	2022	2021	2020	2019	2018	2017	2016	2015
Fund (gross) (%)	0,87	-5,10	7,79	8,27	0,00	1,22	n/a	n/a	n/a	n/a
Fund (net) (%)	0,52	-5,43	7,42	7,91	-0,33	0,94	n/a	n/a	n/a	n/a
Fund (net of entry fee) (%)	0,52	-5,43	7,42	7,91	-0,33	n/a	n/a	n/a	n/a	n/a
Benchmark (%)	0,28	-5,16	8,01	8,80	-0,09	-0,31	n/a	n/a	n/a	n/a

Performance Data: Share Class I Acc USD

Benchmark history: Benchmark – FTSE Chinese Government Bond (USD) from 05/06/2023. FTSE World Government Bond Extended China (1-10 year) (USD) from 31/05/2018 to 04/06/2023

Source: Lipper. Basis: Total Return, NAV to NAV, net of annual charges, gross Income reinvested, (USD).

Costs may increase or decrease as a result of currency and exchange, rate fluctuations. This may impact what you might get back."Fund (Net)" refers to the actual unit price performance of the shareclass shown; "Fund(Gross)" adds back charges such as the annual management charge to present performance on the same basis as the Benchmark / Benchmark / portfolio constraining benchmark. All return data includes investment management fees, operational charges and expenses, and assumes the reinvestment of all distributions. The returns provided do not reflect the initial sales charge and, if included, the performance shown would be lower.

Net of Entry Fee is Fund Net after taking into account the maximum initial charge and costs incurred at fund level. The customer level accruing costs (e.g. custody account fees or brokerage fees) and the front-end load are not taken into account and, if included, the performance shown would be lower.

Past performance does not predict future returns.



Key facts	
Fund manager(s)	Adam McCabe
Fund managers start date	31 May 2018
Fund launch date	31 May 2018
Share class launch date	31 May 2018
Management company	abrdn Investments Luxembourg S.A.
Fund size	CNH 596,8m
Number of holdings	23
Benchmark	FTSE Chinese Government Bond (USD)
Yield to maturity exc derivatives¹	2.33%
Entry charge (up to) ²	0,00%
Annual management charge	0,35%
Ongoing charge figure ³	0,48%
Minimum initial investment	USD 1.000.000 or currency equivalent
Fund type	SICAV
Valuation point	13:00 (LUX time)
Base currency	CNH
Share class currency	USD
Sedol	BFXQ2V4
ISIN	LU1808738998
Bloomberg	ABCOIAU LX
Citicode	OYX3
Reuters	LP68491202
Valoren	41925204
WKN	A2JMSL
Domicile	

Risk and reward profile

Lower Typica		er rewards	Ту	pically h		er risk wards
1	2	3	4	5	6	7

This indicator reflects the volatility of the fund's share price over the last five years. See the relevant UCITS key Investor Information Document (KIID) or PRIIP Key Information Document for details.

Key risks

- (a) The value of investments and the income from them can fall and investors may get back less than the amount invested.
- (b) The fund invests in securities which are subject to the risk that the issuer may default on interest or capital payments.
- (c) The fund price can go up or down daily for a variety of reasons including changes in interest rates, inflation expectations or the perceived credit quality of individual countries or securities.

Investor Service + 352 4640 1 0820

www.abrdn.com

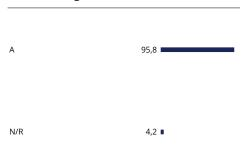
Management process

- The Fund is actively managed.
- The benchmark is also used as a basis for setting risk constraints but is not used as a reference for portfolio construction.
- İn order to achieve its objective, the Fund will take positions whose weightings diverge from the benchmark or invest in securities which are not included in the benchmark. The investments of the Fund may deviate significantly from the components of and their respective weightings in the benchmark.
- The Investment Manager seeks to reduce the risk of significant changes in the value of the Fund compared to the benchmark. The potential change in value of the Fund (as measured by expected volatility) is not ordinarily expected to exceed 150% of the potential change in value of the benchmark over the longer term.
- abrdn integrate environmental, social and governance (ESG) considerations within the investment process. Details of the Fixed Income ESG Integration Approach are published at www.abrdn.com under "Sustainable Investing".

Top Ten Holdings

rop ren riolanigs	
China (Govt of) 3% 2053	13,9
China (Govt of) 2.39% 2026	12,5
Ind & Comm Bk Of Chhina 3.5% 2032	7,5
China (Govt of) 2.62% 2028	5,5
China Southern Power 2.83% 2025	5,4
China Development Bank 4.88% 2028	3,9
Agricul Dev Bank China 3.3% 2031	3,8
China (Govt of) 3.01% 2028	3,7
China (Govt of) 3.02% 2031	3,7
China Construction Bank 3.45% 2032	3,7
Assets in top ten holdings	63,6

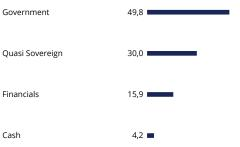
Credit rating (%)



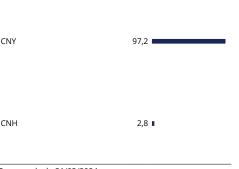
Country (%)



Composition by asset (%)



Currency (%)



Source : abrdn 31/03/2024

Figures may not always sum to 100 due to rounding.

- (d) Investing via Bond Connect involves special considerations and risks, including without limitation a less developed regulatory and legal framework, operational, title and regulatory risks.
- (e) The fund invests in high yielding bonds which carry a greater risk of default than those with lower yields.
- (f) Emerging markets are countries generally considered to be relatively less developed or industrialized, and investments in emerging markets countries are subject to a magnification of the risks that apply to foreign investments. These risks are greater for securities of companies in emerging market countries because the countries may have less stable governments, more volatile currencies and less established markets.
- (g) A concentrated portfolio may be more volatile and less liquid than a more broadly diversified one. The fund's investments are concentrated in a particular country or sector, or closely related group of industries or sectors.
- (h) The fund invests in mortgage and assetbacked securities (which may include collateralised loan, debt or mortgage obligations (respectively CLOs, CDOs or CMOs)). These are subject to prepayment and extension risk and additional liquidity and default risk compared to other credit securities.
- (i) The use of derivatives carries the risk of reduced liquidity, substantial loss and increased volatility in adverse market conditions, such as a failure amongst market participants. The use of derivatives may result in the fund being leveraged (where market exposure and thus the potential for loss by the fund exceeds the amount it has invested) and in these market conditions the effect of leverage will be to magnify losses.

Risk stats

Alpha [^]	-0,12
Benchmark Volatility (SD) [^]	2,04
Beta [^]	1,13
Fund Volatility (SD) [^]	2,40
Information Ratio [^]	0,63
R-Squared [^]	0,92
Sharpe Ratio [^]	0,94
Tracking Error [^]	0,72
Effective duration (years)	5,99

Source: abrdn. ^ Three year annualised.

Derivative usage

 The Fund may use investment techniques (including Derivatives) to seek to protect and enhance the value of the Fund and to manage the Fund's risks. Derivatives, such as futures, options and swaps, are linked to the rise and fall of other assets. In other words, they 'derive' their price from another asset. They can generate returns when share prices and/or indices fall. A summary of investor rights can be found in English on our website - www.abrdn.com/corporate/legal. To help you understand this fund and for a full explanation of risks and the overall risk profile of this fund and the shareclasses within it, please refer to the Key Investor Information Documents available in the local language, and Prospectus available in English, which are available on our website www.abrdn.com. The Prospectus also contains a glossary of key terms used in this document. The Fund Management company may terminate arrangements for marketing the fund under the Cross-border Distribution Directive denotification process.

. This Fund concerns the acquisition of units or shares in a fund, and not in a given underlying asset such as a building or shares of a company.

¹Yield to Maturity as at 31/03/2024 is the yield that would be realised on a bond or other debt instrument if the security was held until the maturity date.

²These are the maximum charges that we might take out of your money before it is invested. In some cases, the charges may be less and you should speak to your financial advisor about this.

³The Ongoing Charge Figure (OCF) is the overall cost shown as a percentage of the value of the assets of the fund. It is made up of the Annual Management Charge (AMC) of 0.35% and other charges. It does not include any initial charges or the cost of buying and selling stocks for the fund. The Ongoing Charges figure can help you compare the annual operating expenses of different funds. There are other applicable costs. The other operating charges figure (OOC) is the total expenses paid by each share class, against its average net asset value. This includes the annual management charge, the other operating expenses and any synthetic element to incorporate the ongoing charges of any underlying qualifying investments. The OOC can fluctuate as underlying costs change. Where underlying costs have changed, the OOC disclosed in the Fund offering Documents will be updated to reflect current changes.

The fund is a Luxembourg-domiciled UCITS fund, incorporated as a Société Anonyme and organized as a Société d'Investissement à Capital Variable (a "SICAV"). The fund has been authorised for public sale in certain jurisdictions and private placement exemptions may be available in others. It is not intended for distribution or use by any person or entity that is a citizen or resident of or located in any jurisdiction where such distribution, publication or use would be

The information contained in this marketing document is intended to be of general interest only and should not be considered as an offer, investment recommendation or solicitation to deal in the shares of any securities or financial instruments. Subscriptions for shares in the fund may only be made on the basis of the latest prospectus, relevant Key Investor Information Document (KIID) or Key Information Document (KIID) as applicable, together with the latest audited annual report (and subsequent unaudited semi-annual report, if published) and in the case of UK investors, the Supplementary Information (SID) for the fund which provides additional information as well as the risks of investing. These may be obtained free of charge from the Fund Management company abrdn Investments Luxembourg S.A. 35a, Avenue J.F. Kennedy, L-1855 Luxembourg, on www.abrdn.com, or the local paying agents detailed below. Prospective investors should read the prospectus carefully before investing.

In Switzerland these documents along with the fund's articles of association can be obtained from the fund's Representative and Paying Agent, BNP Paribas Securities Services, Paris, succursale de Zurich, Selnaustrasse 16, CH 8002 Zürich, Switzerland (Tel. 058 212 63 77).

In Italy these documents can be obtained from the Paying Agent, State Street Bank S.p.A, 10 Via Ferrante Aporti, 20125 Milano.

In France, these documents can be obtained from the Centralising Correspondent Agent: BNP Paribas Securities Services, 3, rue d'Antin, 75002 Paris, France. In Spain, these documents can be obtained from Allfunds Bank S.A., c / Estafeta nº6 (La Moraleja), Plaza de la Fuente Complex -Building 3-28109, Alcobendas -Madrid- Spain. For the purposes of distribution in Spain, has been registered with the Comisión Nacional del Mercado de Valores under the number 107. These documents are also available on www.eifs.lu/abrdn, including; The articles of association; Information on how orders (subscription, repurchase and redemption) can be made and how repurchase and redemption proceeds are paid; Information and access to procedures and arrangements related to investors' rights and complaints handling.

In The United Kingdom, deemed authorised and regulated by the Financial Conduct Authority. Details of the Temporary Permissions Regime, which allows EEA-based firms to operate in the UK for a limited period while seeking full authorisation, are available on the Financial Conduct Authority's website. Under Luxembourg law, there is no compensation scheme available to UK investors in funds managed by such firms, which includes this fund.

Any data contained herein which is attributed to a third party ("Third Party Data") is the property of (a) third party supplier(s) (the "Owner") and is licensed for use by abrdn*. Third Party Data may not be copied or distributed. Third Party Data is provided "as is" and is not warranted to be accurate, complete or timely. To the extent permitted by applicable law, none of the Owner, abrdn* or any other third party (including any third party involved in providing and/or compiling Third Party Data) shall have any liability for Third Party Data or for any use made of Third Party Data. Neither the Owner nor any other third party sponsors, endorses or promotes the fund or product to which Third Party Data relates.

* abrdn means the relevant member of abrdn group, being abrdn plc together with its subsidiaries, subsidiary undertakings and associated companies (whether direct or indirect) from time to time.

FTSE International Limited ("FTSE") © FTSE 2019. "FTSE®" is a trade mark of the London Stock Exchange Group companies and is used by FTSE International Limited under license. All Rights in the FTSE indices and / or FTSE ratings vest in FTSE and/or its licensors. Neither FTSE nor its licensors accept any liability for the errors or omissions in the FTSE indices and / or FTSE ratings or underlying data. No further distribution of FTSE Data is permitted without FTSE's express written consent

United Kingdom (UK): Issued by abrdn Investments Luxembourg S.A. 35a, Avenue J.F. Kennedy, L-1855 Luxembourg, RCS No.B120637. Authorised in Luxembourg and regulated by CSSF.

Austria, Belgium, Cyprus, Denmark, Finland, France, Germany, Gibraltar, Greece, Iceland, Ireland, Italy, Luxembourg, Malta, Netherlands, Norway, Portugal, Spain, and Sweden: Issued by abrdn Investments Luxembourg S.A. 35a, Avenue J.F. Kennedy, L-1855 Luxembourg, RCS No.B120637. Authorised in Luxembourg and regulated by CSSF.

Switzerland: Issued by abrdn Investments Switzerland AG. Registered in Switzerland (CHE-114.943.983) at Schweizergasse 14, 8001 Zürich.