

## Summary of fund objective

The Fund aims to provide long-term capital growth, together with income. The Fund invests primarily in debt instruments of governments, supranational bodies, local authorities, national public bodies and corporate issuers worldwide. The debt instruments invested in may include Mortgage Backed Securities (MBS) and Asset Backed Securities (ABS). For the full objectives and investment policy please consult the current prospectus.

## **Key facts**



Lyndon Man Managed fund since March 2016



Gareth Isaac Managed fund since May 2018



Thomas Sartain Managed fund since May 2018



Luke Greenwood Managed fund since April 2020

Share class launch 08 October 2018

Original fund launch 1 04 January 1977

Luxembourg SICAV with UCITS status

Share class currency

FUR

Share class type

Accumulation

Fund size

USD 116.74 mn

Reference Benchmark

Bloomberg Global Aggregate Total Return Index

Bloomberg code

IVBDZEA LX

ISIN code

LU1775948653

Settlement date Trade Date + 3 Days

Morningstar Rating™

\*\*\*

Risk Indicator <sup>2</sup>

Higher risk Lower risk 1 2

# Invesco Bond Fund Z (EUR)-Acc Shares

30 April 2024

This marketing communication is for Professional investors in Continental European countries as defined in the important information section, and Dubai. Investors should read the legal documents prior to investing. This document may also be used by financial intermediaries in the United States as defined in the important information section.

#### Investment risks

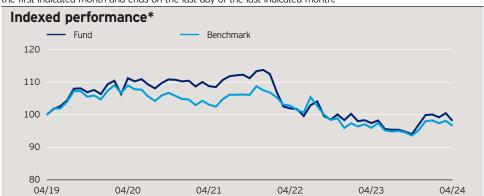
For complete information on risks, refer to the legal documents. The value of investments and any income will fluctuate (this may partly be the result of exchange rate fluctuations) and investors may not get back the full amount invested. Debt instruments are exposed to credit risk which is the ability of the borrower to repay the interest and capital on the redemption date. Changes in interest rates will result in fluctuations in the value of the fund. The fund uses derivatives (complex instruments) for investment purposes, which may result in the fund being significantly leveraged and may result in large fluctuations in the value of the fund. The fund may hold a large amount of Asset Backed Securities (ABS) (complex instruments) as well as other lower quality debt securities which may impact the liquidity of the fund under certain circumstances. The fund may invest in distressed securities which carry a significant risk of capital loss. The fund may invest in contingent convertible bonds which may result in significant risk of capital loss based on certain trigger events. The fund may invest in certain securities listed in China which can involve significant regulatory constraints that may affect the liquidity and/or the investment performance of the fund. Investments in debt instruments which are of lower credit quality may result in large fluctuations in the value of the fund. As a portion of the Fund may be exposed to less developed countries, you should be prepared to accept large fluctuations in the value of the Fund.

### Fund Strategy

Cumulative performance\*

The fund aims to outperform its benchmark by following an active approach to managing interest rate, credit and currency market exposures. It invests across the full spectrum of the fixed income and currency universe, allowing a high degree of flexibility relative to its benchmark. For example, it has exposure to extended sectors such as high yield and emerging markets.

Past performance does not predict future returns. The performance period shown here starts on the last day of the first indicated month and ends on the last day of the last indicated month.

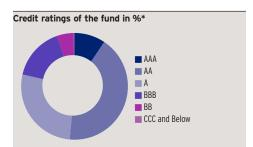


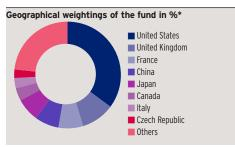
in %	YTD	YTQ	1 month	1 year	3 years	5 years
Fund	-1.76	0.59	-2.33	0.70	-9.79	-1.86
Benchmark	-1.39	0.15	-1.54	0.69	-6.29	-3.37
Calendar year pe	erformance*					
in %	2019		2020	2021	2022	2023
Fund	11.93		3.68	3.19	-13.57	1.59
Renchmark	8.81		O 18	2 53	-10.76	2 1/

Standardised rolling 12 month performance*										
	04.14	04.15	04.16	04.17	04.18	04.19	04.20	04.21	04.22	04.23
in %	04.15	04.16	04.17	04.18	04.19	04.20	04.21	04.22	04.23	04.24
Fund	-	-	-	0.00	7.12	11.24	-2.20	-6.29	-4.41	0.70

0.00 8.82 9.03 -0.31 0.69 The performance data shown does not take account of the commissions and costs incurred on the issue and redemption of units. Returns may increase or decrease as a result of currency fluctuations. The investment concerns the acquisition of units in an actively managed fund and not in a given underlying asset.

# **Invesco Bond Fund** Z (EUR)-Acc Shares 30 April 2024





NAV and fees	
Current NAV EUR 10.04	
<b>12 month price high</b> EUR 10.30 (01/02/2024)	
<b>12 month price low</b> EUR 9.58 (23/10/2023)	
Minimum investment <sup>3</sup> EUR 1,000	
Entry charge Up to 5.00%	
Annual management fee 0.38%	
Ongoing charges <sup>4</sup> 0.53%	

Credit ratings*	
(average rating: A+)	
	in %
AAA	9.5
AA	42.3
A	27.3
BBB	16.2
BB	5.0
CCC and Below	0.4
Derivative	-0.5
(average duration: 7.0)	<b>)*</b>
(average duration: 7.0) in % 0-1 year	1.7
(average duration: 7.0) in %	1.7 16.3 29.6
(average duration: 7.0) in % 0-1 year 1-3 years 3-5 years	1.7 16.3 29.6
(average duration: 7.0) in % 0-1 year 1-3 years 3-5 years 5-7 years	1.7 16.3 29.6 25.8
(average duration: 7.0) in % 0-1 year 1-3 years 3-5 years 5-7 years	1.7 16.3 29.6 25.8 12.4
(average duration: 7.0) in % 0-1 year 1-3 years 3-5 years 5-7 years 7-10 years	1.7 16.3 29.6 25.8 12.4 13.4
(average duration: 7.0) in % 0-1 year 1-3 years 3-5 years 5-7 years 7-10 years 10-20 years	1.7 16.3 29.6 25.8
(average duration: 7.0) in % 0-1 year 1-3 years 3-5 years 5-7 years 7-10 years 10-20 years 20+ years  Sector weightings*	1.7 16.3 29.6 25.8 12.4 13.4 0.7
(average duration: 7.0) in % 0-1 year 1-3 years 3-5 years 5-7 years 7-10 years 10-20 years 20+ years	1.7 16.3 29.6 25.8 12.4 13.4

Sector weightings*	
	in %
Corporate	23.3
Financials	15.2
Industrial	7.5
Utility	0.7
Derivatives	-0.5
Non-US Govt/Agency	43.7
Securitised	20.5
Treasuries	13.0
Yield %*	
Gross Current Yield	3.77
Gross Redemption Yield	4.42

Geographical weighting	js*
	in %
United States	35.1
United Kingdom	10.1
France	7.5
China	7.3
Japan	7.1
Canada	3.9
Italy	3.1
Czech Republic	2.6
Others	23.3
Maturity distribution*	
in %	
0-3 years	2.8
3-7 years	34.5
3-7 years 7-10 years 10-15 years	23.4
3-7 years 7-10 years	34.5 23.4 2.0 37.4
3-7 years 7-10 years 10-15 years	23.4 2.0 37.4
3-7 years 7-10 years 10-15 years 15+ years  Currency exposure*	23.4 2.0 37.4 in %
3-7 years 7-10 years 10-15 years 15+ years  Currency exposure*  US Dollar	23.4 2.0 37.4 in % 46.1
3-7 years 7-10 years 10-15 years 15+ years  Currency exposure*  US Dollar Euro	23.4 2.0 37.4 in % 46.1 18.1
3-7 years 7-10 years 10-15 years 15+ years  Currency exposure*  US Dollar Euro Japanese Yen	23.4 2.0 37.4 in % 46.1 18.1
3-7 years 7-10 years 10-15 years 15+ years  Currency exposure*  US Dollar Euro	23.4 2.0 37.4 in % 46.1 18.1

Chinese Renminbi	7.3
British Pound Sterling	3.7
Polish Zloty	3.3
Canadian Dollar	2.8
Brazilian Real	1.9
Australian Dollar	1.5
Others	1.7
3 year characteristics**	
Alpha	-1.31
Beta	0.94
Correlation	0.80
Information ratio	-0.30
Sharpe ratio	-0.71
Tracking error in %	4.14
Volatility in %	6.89
For detailed information about the 3 year characteristics please see http://assets.invescohub.com/invesco-eu/gl	ossary.pdf.

# Invesco Bond Fund Z (EUR)-Acc Shares 30 April 2024

#### Important Information

<sup>1</sup>The Original Fund Launch date indicates the launch date of the Irish domiciled fund, which was merged into this Luxembourg-domiciled fund on 5 October 2018. Performance shown up to 5 October 2018 relates to the performance of the Irish-domiciled fund.

<sup>2</sup>The Risk Indicator is subject to change and is correct based on the data available at the time of publication.

<sup>3</sup>The minimum investment amounts are: USD 1,500 / EUR 1,000 / GBP 1,000 / CHF 1,500 / SEK 10,000. Please contact us or refer to the most up to date Prospectus for details of minimum investment amounts in other currencies.

<sup>4</sup>The Ongoing Charges figure includes the annual management fee and other administrative or operating costs. It is a percentage of the value of your investment per year. This is an estimate based on actual costs over the last year. It excludes portfolio transaction costs except in the case of an entry or exit charge paid by the Fund when buying or selling shares/units in another fund.

This marketing communication is exclusively for use by Professional investors in Continental Europe and Dubai. This communication may also be used by financial intermediaries in the United States as defined below. It is not intended for and should not be distributed to the public. For the purpose of the distribution of this document, Continental Europe is defined as Austria, Switzerland, Germany, Spain, Finland, France, Italy, Luxembourg, Netherlands. By accepting this material, you consent to communicate with us in English, unless you inform us otherwise. Data as at 30 April 2024, unless otherwise stated.

This is marketing material and not financial advice. It is not intended as a recommendation to buy or sell any particular asset class, security or strategy. Regulatory requirements that require impartiality of investment/investment strategy recommendations are therefore not applicable nor are any prohibitions to trade before publication. Views and opinions are based on current market conditions and are subject to change. The yield shown is expressed as a % per annum of the current NAV of the fund. It is an estimate for the next 12 months, assuming that the fund's portfolio remains unchanged and there are no defaults or deferrals of coupon payments or capital repayments. The yield is not guaranteed. Nor does it reflect any charges. Investors may be subject to tax on distributions. For information on our funds and the relevant risks, refer to the Key Information Documents/Key Investor Information Documents (local languages) and Prospectus (English, French, German, Spanish, Italian), and the financial reports, available from www.invesco.eu. A summary of investor rights is available in English from www.invescomanagementcompany.lu. The management company may terminate marketing arrangements. Not all share classes of this fund may be available for public sale in all jurisdictions and not all share classes are the same nor do they necessarily suit every investor.

© 2024 Morningstar. All rights reserved. The information contained herein: (1) is proprietary to Morningstar and/or its content providers; (2) may not be copied or distributed; and (3) is not warranted to be accurate, complete or timely. Neither Morningstar nor its content providers are responsible for any damages or losses arising from any use of this information.

Issued by Invesco Management S.A., President Building, 37A Avenue JF Kennedy, L-1855 Luxembourg, regulated by the Commission de Surveillance du Secteur Financier, Luxembourg. **Switzerland:** Issued in Switzerland by Invesco Asset Management (Schweiz) AG, who act as representative for the funds distributed in Switzerland. Paying agent in Switzerland: BNP PARIBAS, Paris, Zurich Branch, Selnaustrasse 16 8002 Zürich. The Prospectus, Key Information Document, and financial reports may be obtained free of charge from the Representative. The funds are domiciled in Luxembourg. **Dubai:** Issued for Professional Clients only by Invesco Asset Management Limited, Index Tower Level 6 - Unit 616, P.O. Box 506599, Al Mustaqbal Street, DIFC, Dubai, United Arab Emirates. Regulated by the Dubai Financial Services Authority. **Additional information for financial intermediaries in the United States:** This document is intended for distribution to US financial intermediaries for informational purposes and in relation to their activities with offshore clients only. The Funds are not registered under any US securities law, and may not be offered or sold directly or indirectly in the US, its territories or possessions, nor to any US persons, citizens or residents. The Fund must not be marketed on US soil. Issued in the US by Invesco Distributors, Inc., 11 Greenway Plaza, Suite 1000, Houston, Texas 77046, USA. Invesco Distributors, Inc. is the appointed US sub-distributor of the Invesco Funds SICAV. All entities are indirect, wholly owned subsidiaries of Invesco Ltd.

# Invesco Bond Fund Z (EUR)-Acc Shares 30 April 2024

### SFDR (Sustainable Finance Disclosure Regulation)

The Fund complies with Article 8 with respect to the EU's Sustainable Finance Disclosure Regulation\*. As such, the fund promotes, among other characteristics, environmental or social characteristics or a combination of those characteristics. In addition, the companies in which the fund invests follow good governance practices. \*Regulation (EU) 2019/2088 on sustainability - related disclosures in the financial services sector.

#### **Exclusion Framework**

The Fund embeds an exclusionary framework to specific activities based on UN Global Compact, severe governmental sanctions, revenue thresholds for certain activities linked to environmental and/or social criteria, as well as ensuring that companies follow good governance practices. The list of activities and their thresholds are listed below. For further details on the exclusion framework and characteristics applied by the fund please refer to the website of the manager https://www.invescomanagementcompany.lu:

UN Global Compact	- Non-Compliant
Country sanctions	- Sanctioned investments are prohibited*
Controversial weapons	- 0% of revenue including companies involved in the manufacture of nuclear warheads or whole nuclear missiles outside of the Non-Proliferation Treaty (NPT)
Coal	<ul><li>Thermal Coal extraction: &gt;=5% of revenue</li><li>Thermal Coal Power Generation: &gt;=10% of revenue</li></ul>
Unconventional oil & gas	- >= 5% of revenue on each of the following: Artic oil & gas exploration; Oil sands extraction; Shale energy extraction;
Tobacco	<ul> <li>Tobacco Products production: &gt;=5% of revenue</li> <li>Tobacco related products and services: &gt;=5% of revenue</li> </ul>
Others	- Recreational cannabis: >=5% of revenue
Good governance	- Ensure that companies follow good governance practices in the areas of sound management structures, employee relations, remuneration and tax compliance
Sovereign Exclusions	- Sovereign issuers rated E (on a scale of A-E) by the investment manager's qualitative assessment

\*At Invesco we continuously monitor any applicable sanctions, including those imposed by the UN/US/EU and UK. These sanctions may preclude investments in the securities of various governments/regimes/entities and as such will be included in our compliance guidelines and workflows (designed to ensure compliance with such sanctions). The wording of international sanctions is something that we pay particular attention to as there are occasions where sanctions can exist in limited form, for example allowing investments in the secondary market. In addition to sanctions targeting entire countries, there are other thematic regimes, which may focus for example on human rights, cyber attacks, terrorist financing and corruption, which may apply to both individuals and/or entities/corporations.

Any investment decision should take into account all the characteristics of the fund as described in the legal documents. For sustainability related aspects, please refer to: https://www.invescomanagementcompany.lu/lux-manco/literature.

#### Invesco's Commitment to ESG

Invesco has an investment-led ESG approach. We provide a comprehensive range of ESG-focused capabilities that enable clients to express their values through investing. We also integrate financially material ESG considerations across our investment platform, taking into account critical factors that help us deliver strong outcomes to clients.