AS AT 31 MARCH 2024

This is a marketing communication. For Professional Clients only and, in Switzerland, for Qualified Investors only. In the Middle East, provided solely for use by the intended recipient. BNY Mellon Investments Switzerland GmbH is a financial services provider in Switzerland and is required to categorise clients, excluding financial intermediaries, in accordance with the Financial Services Act (FinSA). For the purposes of this communication, we have categorised you as a professional client. Professional clients are entitled to provide notification in writing if they wish to be re-categorised.



BNY Mellon Global Infrastructure Income Fund

INVESTMENT MANAGER



Newton Investment Management: Newton aims to deliver outcomes for its clients across active equities, income, absolute return, multi-asset, thematic and sustainable strategies. Its capabilities are driven by its global investment research

platform which harnesses a breadth of both fundamental and quantitative research.

The Fund transitioned investment manager on the 1st September 2021. Prior to this date it was managed by Mellon Investments Corporation, LLC.

GENERAL INFORMATION

Total net assets (million) \$96.70 Performance Benchmark S&P Global Infrastructure NR

| | Index |
|----------------------|--------------------------------|
| Lipper sector | Lipper Global - Equity Theme - |
| | Infrastructure |
| Fund type | ICVC |
| Fund domicile | Ireland |
| Fund manager | James Lydotes |
| Alternate | Brock Campbell |
| Base currency | USD |
| Currencies available | EUR, USD, SGD, GBP |
| Fund launch | 31 Jul 2018 |
| | |

USD W (ACC.) SHARE CLASS DETAILS

| COD II (ACC.) CHAILE CEACO DE II | |
|---|----------------------|
| Inception date | 13 Aug 2018 |
| Min. initial investment | \$15,000,000 |
| Max. initial charge | 5.00% |
| Annual mgmt charge | 0.68% |
| ISIN | IE00BZ199B46 |
| Registered for sale in: AT, BE, CH, CL, C | CO, DE, DK, ES, FI, |
| FR, GB, GG, HK, IE, IT, JE, LU, NL, NO, I | PE, PT, SE, SG, UY |
| Costs incurred when purchasing holding of | onverting or selling |

Costs incurred when purchasing, holding, converting or selling any investment, will impact returns. Costs may increase or decrease as a result of currency and exchange rate fluctuations. For more details please read the KID document.

DEALING

09:00 to 17:00 each business day

Valuation point: 22:00 Dublin time

FUND RATINGS



Source & Copyright: Morningstar ratings © 2024 Morningstar. All Rights Reserved. Ratings are collected on the first business day of the month.

HISTORIC YIELD (AS AT 29 FEBRUARY 2024)

 Share class
 Yield

 USD W (Acc.)
 5.41%

 Historic yield figures are calculated on the basis of dividing the fund over the last 12 months by the fund's current price. Historic yields are shown on a net basis, do not include the impact of any initial charge and investors may be subject to tax on distributions. Gross of taxes. Please note, dividend income from the fund's US investments will be subject to 30% withholding tax.

INVESTMENT OBJECTIVE

To maximise total returns from income and capital growth by gaining exposure to companies located worldwide that are engaged in infrastructure and related operations.

PERFORMANCE BENCHMARK

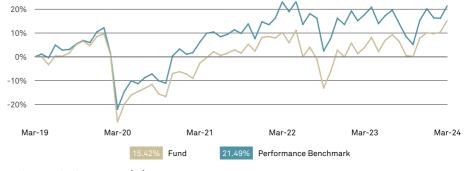
The Fund will measure its performance against S&P Global Infrastructure NR Index (the "Benchmark").

The Fund is actively managed, which means the Investment Manager has absolute discretion to invest outside the Benchmark subject to the investment objective and policies disclosed in the Prospectus. However, as the Benchmark covers a significant proportion of the investable universe, the majority of the Fund's holdings will be constituents of the Benchmark but the weightings in the portfolio are not influenced by those of the Benchmark. The investment strategy does not restrict the extent to which the Investment Manager may deviate from the Benchmark.

PERFORMANCE DISCLOSURE

Past performance is not a guide to future performance. The value of investments can fall. Investors may not get back the amount invested. Income from investments may vary and is not guaranteed. Please refer to the prospectus and the KID/ KIID before making any investment decisions. Documents are available in English and an official language of the jurisdictions in which the Fund is registered for public sale. Go to www.bnymellonim.com. For a full list of risks applicable to this fund, please refer to the Prospectus or other offering documents.

5 YEAR CUMULATIVE PERFORMANCE (%)



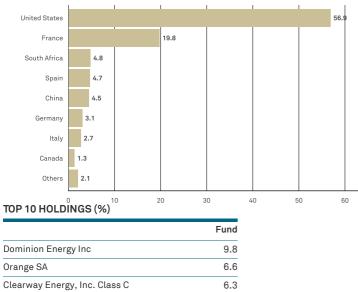
PERFORMANCE SUMMARY (%)

| | | | | | | | | | Annuali | sed | |
|--|-------|--------|-------|-------|--------|----|-----|--------|---------|-------|-------|
| | 1M | 3M | Y | 'TD | 1YR | | : | 2YR | 3YR | 1 | 5YR |
| USD W (Acc.) | 4.59 | 4.80 | 4 | .80 | 10.98 | 3 | 2 | 2.34 | 5.82 | : | 2.91 |
| Performance Benchmark | 4.55 | 1.13 | 1 | .13 | 3.13 | | - | 0.63 | 4.58 | ; | 3.97 |
| Sector | 2.60 | -1.02 | _^ | 1.02 | 0.30 | 1 | - | 4.32 | 0.49 | : | 2.70 |
| No. of funds in sector | 56 | 53 | | 53 | 49 | | | 42 | 34 | | 28 |
| Quartile USD W (Acc.) | - | - | | - | 1 | | | 1 | 1 | | 3 |
| | 2014 | 2015 | 2016 | 2017 | 2018 | 20 | 19 | 2020 | 2021 | 2022 | 2023 |
| Fund | - | - | - | - | - | 18 | .82 | -13.56 | 15.27 | -7.56 | 10.21 |
| Performance Benchmark | 12.12 | -12.17 | 11.45 | 19.07 | -10.37 | 25 | .75 | -6.49 | 11.04 | -0.99 | 5.78 |
| Sector | 8.99 | -8.60 | 5.27 | 17.97 | -9.51 | 23 | .91 | -1.65 | 10.56 | -9.56 | 4.57 |
| ANNUAL PERFORMANCE TO LAST QUARTER END (%) | | | | | | | | | | | |

| From | Mar 2019 | Mar 2020 | Mar 2021 | Mar 2022 | Mar 2023 | |
|------|----------|----------|----------|----------|----------|--|
| То | Mar 2020 | Mar 2021 | Mar 2022 | Mar 2023 | Mar 2024 | |
| Fund | -27.37 | 34.08 | 13.15 | -5.62 | 10.98 | |

Source: Lipper as at 31 March 2024. Fund performance USD W (Acc.) calculated as total return, based on net asset value, including charges, but excluding initial charge, income reinvested gross of tax, expressed in share class currency. The impact of the initial charge, which may be up to 5%, can be material on the performance of your investment. Performance Figures including the initial charge are available upon request. **Returns may increase or decrease as a result of currency fluctuations.**

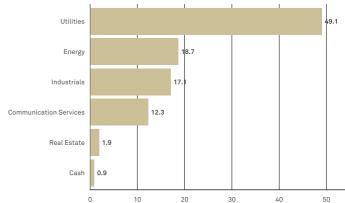
GEOGRAPHICAL ALLOCATION (%)



VINCI SA 5.3 NextEra Energy Partners LP 5.1 Hess Midstream LP Class A 5.0

| Jiangsu Expressway Co. Ltd. Class H | 4.5 |
|-------------------------------------|-----|
| Exelon Corporation | 4.4 |
| PPL Corporation | 4.3 |
| Bouygues SA | 4.2 |

INDUSTRIAL ALLOCATION (%)

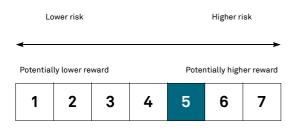


FUND STATISTICS - 3 YEARS

| Jensen Alpha | 0.10 |
|-------------------------------|--------|
| Beta | 0.96 |
| Correlation | 0.94 |
| Annualised Information Ratio | 0.20 |
| Annualised Sharpe Ratio | 0.17 |
| Annualised Tracking Error | 5.86 |
| R ² | 0.88 |
| Annualised Standard Deviation | 16.40 |
| Maximum Drawdown | -21.79 |
| VaR Normal 95% | -7.31 |
| | |

Source: BNY Mellon Investment Management EMEA Limited

RISK AND REWARD PROFILE - USD W (ACC.)



The summary risk indicator is a guide to the level of risk of this product compared to other products. It shows how likely it is that the product will lose money because of movements in the markets or because we are not able to pay you.

We have classified this product as 5 out of 7, which is a medium-high risk class. This rates the potential losses from future performance at a medium high level, and poor market conditions will likely impact the capacity of BNY Mellon Fund Management (Luxembourg) S.A. to pay you.

Ongoing costs are taken from the latest EMT file, ongoing charge is taken from the latest KID/KIID.

IMPORTANT INFORMATION

For Professional Clients and, in Switzerland, for Qualified Investors only. Investment Managers are appointed by BNY Mellon Investment Management EMEA Limited (BNYMIM EMEA), BNY Mellon Fund Managers Limited (BNYMFM), BNY Mellon Fund Management (Luxembourg) S.A. (BNY MFML) or affiliated fund operating companies to undertake portfolio management activities in relation to contracts for products and services entered into by clients with BNYMIM EMEA, BNY MFML or the BNY Mellon funds. Portfolio holdings are subject to change, for information only and are not investment recommendations. Calls may be recorded. For more information visit our Privacy Policy www.bnymellonim.com. BNY Mellon is the corporate brand of The Bank of New York Mellon Corporation and its subsidiaries.

The fund is a sub-fund of BNY Mellon Global Funds, plc, an open-ended investment company with variable capital (ICVC), with segregated liability between sub-funds. Incorporated with limited liability under the laws of Ireland and authorised by the Central Bank of Ireland as a UCITS Fund. The Management Company is BNY Mellon Fund Management (Luxembourg) S.A. (BNY MFML), regulated by the Commission de Surveillance du Secteur Financier (CSSF). Registered address: 2-4 Rue Eugène Ruppert L-2453 Luxembourg. Information on investor rights including the complaints handling policy and investor redress mechanisms is available at www.bnymellonim.com. The Manager may terminate the arrangements made for the marketing of one or more sub-funds of BNYMGF in one or more EU Member States and shareholders will receive prior notification in this event. In Austria, the current Prospectus and the Key Investor Information Document are available free of charge from Raiffeisen Zentralbank Österreich Aktiengesellschaft, Am Stadtpark 9, A-1030 Vienna. In Belgium, the KIID, Prospectus, articles of association and latest annual report are freely available upon request to from the paying agent : JP Morgan Chase Bank, 1 Bollevard du Roi Albert II, B-1210 Bruxelles, Belgium. The Prospectus, KIIDs, articles of association, annual and half-yearly financial reports are available in French. In France, the KIID, Prospectus, articles and latest annual report are freely available upon request to the centralising agent: BNP Paribas Securities Services, 3 rue d'Antin, 75002 Paris, tél: 00 33 1 42 98 10 00. In Germany, the prospectus is available from BNY Mellon Fund Management (Luxembourg) S.A. (BNY MFML), German branch, MesseTurm Friedrich-Ebert-Anlage 49, 60308 Frankfurt am Main, Germany. In Spain, BNY Mellon Global Funds is registered with the CNMV, Registration No. 267. In Switzerland, the Company is established as an open-ended umbrella type investment company under Irish law and the Sub-funds are authorised by FINMA for distribution to non-qualified investors in or from Switzerland. The Swiss representative is Carnegie Fund Services S.A., 11, rue du Général-Dufour, 1204 Geneva. The Swiss paying agent is Banque Cantonale de Genève, 17, quai de l'Ile, 1204 Geneva. Investors in Switzerland can obtain the documents of the Company, such as the Prospectus, the KIIDs, the Memorandum and Articles of Association, the semi-annual and annual reports, each in their latest version as approved by FINMA, in German, and further information free of charge from the Swiss representative.Issued in the **UK** by BNY Mellon Investment Management EMEA Limited, BNY Mellon Centre, 160 Queen Victoria Street, London EC4V 4LA. Registered in England No. 1118580. Authorised and regulated by the Financial Conduct Authority. Issued in **Europe** (ex-Switzerland) by BNY Mellon Fund Management (Luxembourg) S.A. (BNY MFML), a public limited company (société anonyme) incorporated and existing under Luxembourg law under registration number B28166 and having its registered address at 2-4 Rue Eugène Ruppert L-2453 Luxembourg. BNY MFML is regulated by the Commission de Surveillance du Secteur Financier (CSSF). Issued in Switzerland by BNY Mellon Investments Switzerland GmbH, Bärengasse 29, CH-8001 Zürich, Switzerland. In the Middle East the Bank of New York Mellon, DIFC Branch (the "Authorised Firm") is communicating these materials on behalf of The Bank of New York Mellon, Investment Management EMEA Limited ("BNYMIM EMEA"). BNYMIM EMEA is a wholly owned subsidiary of The Bank of New York Mellon Corporation. This material is intended for Professional Clients only and no other person should act upon it. The Authorised Firm is regulated by the Dubai Financial Services Authority and is located at Dubai International Financial Centre, Gate Precinct Building 5 North, Level 6, Room 601, P.O. Box 506723, Dubai, UAE. MIS0036-300624

Issued on 10/04/2024