

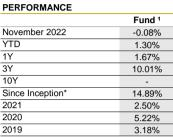
U ACCESS (IRL) CHEYNE ARBITRAGE UCITS

Monthly Institutional Factsheet | 30.11.2022

Marketing communication for Professional Investors in Switzerland or Professional Investors as defined by the relevant laws, The classification of the fund(s) as per the Sustainable Finance Disclosure Regulation (SFDR) is available on ubp.com or in the latest prospectus.

PERFORMANCE & KEY METRICS

ISIN: IE00BDT6DM21 (C - Share EUR) NAV: 114.89 EUR



*Inception date : 30.04.2018

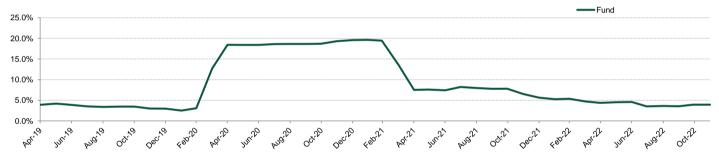
Past performance is not a guide to current or future results. See the disclaimer at the end of this document.



* rebased at 100

Source: UBP; data as at 30.11.2022

1 YEAR-ROLLING VOLATILITY



Source: UBP; data as at 30.11.2022

KEY METRICS

Sharpe Ratio* 0.3 Max Drawdown* % -14 Beta Equities* 0.3	Fur	ıa ·
Max Drawdown* % -14 ² Beta Equities* 0.	Volatility* % 9.5	59
² Beta Equities* 0.	0.3	37
	own* % -14	.25
³ Beta Bonds* 0.	es* 0.3	30
	* 0	40

*Statistics computed since inception

Source: Cheyne and UBP; data as at 30.11.2022

¹ Based on C-Share class net of fees, EUR, ISIN:IE00BDT6DM21

² Compared to the MSCI World NR (local)

³ Compared to the Barclays Capital Global Aggregate

⁴ in month

	Fund 1
² Correlation with Equities*	0.52
³ Correlation with Bonds*	0.27
Size, in M EUR	107
Number of lines	82
Yield to Maturity	11.0%
⁴ Duration	6.0

BY SECTOR*

	MTD	YTD
Aerospace/Defense	0.0%	0.0%
Basic Materials	-2.5%	-3.7%
Commercial Services	0.0%	0.0%
Communications	0.3%	2.1%
Consumer, Cyclical	0.3%	1.2%
Consumer, Non-cyclical	0.1%	1.3%
Cosmetics/Personal C	0.0%	0.0%
Diversified	0.0%	-0.4%
Electronics	0.0%	0.0%
Energy	0.0%	-0.6%
Financial	0.0%	0.3%
Gas	0.0%	0.0%
Government	0.1%	-0.6%
Healthcare-Services	0.0%	0.0%
Home Furnishings	0.0%	0.0%
Index	0.1%	1.5%
Industrial	0.1%	3.1%
Insurance	0.0%	0.0%
Pharmaceuticals	0.0%	0.0%
Retail	0.0%	0.0%
Software	0.0%	0.0%
Internet	0.0%	0.0%
Technology	1.6%	-0.9%
Utilities	0.0%	0.2%
Total	0.2%	3.5%

Source: Cheyne; data as at 30.11.2022

Performance contribution figures are shown gross of fees.

◆ BY STRATEGY**

	MTD	YTD
Merger Arbitrage	0.1%	2.6%
Mixed Arbitrage ex SPACS	0.0%	3.8%
SPACS***	0.0%	-2.6%
Hedge	0.0%	0.2%
Cash & Other	0.1%	-0.6%
Total	0.2%	3.5%

BY COUNTRY*

• BI COUNTRI		
	MTD	YTD
Australia	0.0%	-3.1%
Belgium	0.0%	0.0%
Bermuda	0.0%	-4.6%
Britain	0.1%	-4.9%
Canada	0.4%	0.7%
Caymanislands	0.0%	0.0%
Denmark	0.0%	-4.7%
France	0.0%	0.1%
Germany	0.0%	-1.6%
Hongkong	0.0%	0.0%
Israel	-3.6%	-5.0%
Italy	0.0%	-0.5%
Japan	0.0%	0.0%
Luxembourg	0.0%	0.0%
Malaysia	0.0%	0.0%
Netherlands	0.0%	2.5%
Newzealand	0.0%	0.3%
Norway	0.0%	-0.4%
Portugal	0.0%	0.0%
Singapore	0.0%	0.0%
Southafrica	0.0%	0.0%
Spain	0.0%	0.7%
Sweden	0.0%	0.6%
Switzerland	0.0%	0.1%
Taiwan	1.5%	-2.9%
Unitedstates	1.7%	26.2%
Total	0.2%	3.5%

TOP POSITIONS

Top 5 Positions

Strategy	Gross % of total Gross
Silicon Motion Technology	12.65%
Shaw Communication Inc	10.09%
Activision Blizzard	9.59%
Vmware	8.56%
Tower Semiconductor	8.02%

Source: Cheyne; data as at 30.11.2022

MONTHLY TOP 3 CONTRIBUTORS / DETRACTORS

MAIN CONTRIBUTORS

Strategy	P&L % AUM^
Silicon Motion Technology	1.18%
Tower Semiconductor	0.35%
Shaw Communication Inc	0.25%

MAIN DETRACTORS

Strategy	P&L % AUM^
Roche Holding AG	-2.50%
Vmware	-0.06%
Brookfield Real Assets Income Fund	-0.02%

Source: Cheyne; data as at 30.11.2022

Past performance is not a guide to current or future results. See the disclaimer at the end of this document.

*SPAC is a public company that enables a sponsor to raise capital via an IPO with the purpose of acquiring a private company and taking it public (similar to reverse merger)

PORTFOLIO EXPOSURES *

BY STRATEGY

Strategy	Long %	Short %	Net %	Gross %
	AUM	AUM	AUM	AUM
Merger Arbitrage	78.9%	-11.5%	67.4%	90.4%
Mixed Arbitrage	0.0%	0.0%	0.0%	0.0%
SPACS	3.5%	0.0%	3.5%	3.5%
Grand Total	82.4%	-11.5%	70.8%	93.9%

^{*} Portfolio Exposures are shown excluding cash & others

Source: Cheyne; data as at 30.11.2022

2 | 4

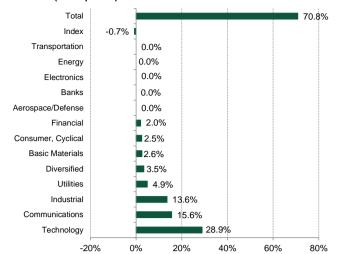
^{*} without financing costs

^{**} including financing costs

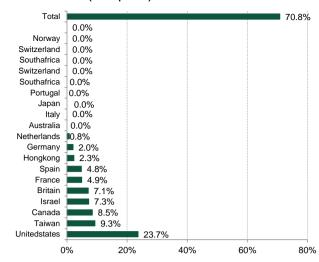
^{***}SPAC is a public company that enables a sponsor to raise capital via an IPO with the purpose of acquiring a private company and taking it public (similar to reverse merger)

[^]Performance figures are shown gross of fees

BY SECTOR (Net Exposure)



BY COUNTRY (Net exposure)

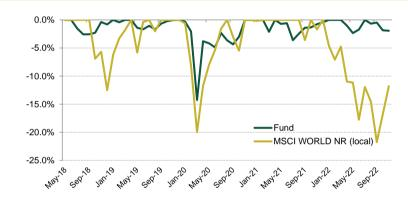


Source: Cheyne; data as at 30.11.2022

HISTORICAL ANALYSIS

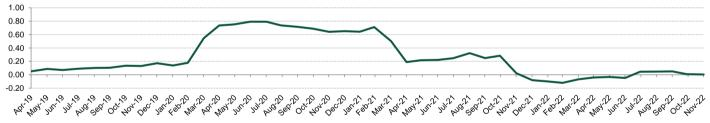
DRAWDOWN ANALYSIS

Peak	Trough	Drawdown	Recovery Time	Recovery Date
31.12.2019	31.03.2020	-14.25%	8	30.11.2020
30.04.2021	30.07.2021	-3.60%	6	31.01.2022
30.06.2018	31.08.2018	-2.58%	5	31.01.2019
31.03.2022	31.05.2022	-2.34%	2	29.07.2022
26.02.2021	31.03.2021	-2.12%	1	30.04.2021
29.07.2022	30.11.2022	-1.93%	≥ 0	
30.04.2019	31.08.2019	-1.68%	4	31.12.2019
31.01.2019	28.02.2019	-0.41%	1	31.03.2019



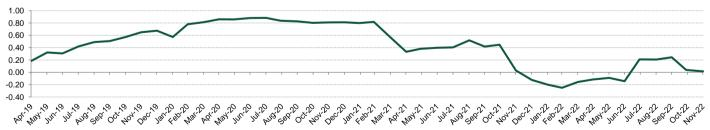
Source: UBP; data as at 30.11.2022

12 MONTH BETA EQUITY EVOLUTION



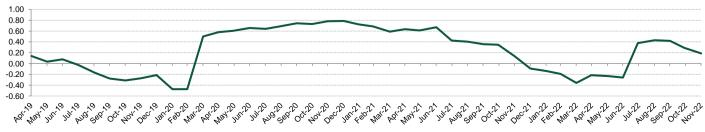
Source: UBP; data as at 30.11.2022

12 MONTH CORRELATION EQUITY EVOLUTION



Source: UBP; data as at 30.11.2022

12 MONTH CORRELATION BOND EVOLUTION



Source: UBP; data as at 30.11.2022

^{*} Portfolio Exposures are shown excluding cash & others

GENERAL INFORMATION

Name	U ACCESS (IRL) Cheyne Arbitrage UCITS	ISIN ⁴ (main share class)	C EUR: IE00BDT6DM21 C GBP: IE00BDT6DQ68 C USD: IE00BDT6DL14 C SEK: IE00BDT6DP51 C CHF: IE00BDT6DN38
Legal form	Irish open-ended umbrella investment company with variable capital and segregated liability between sub-funds. UCITS compliant	Bloomberg Ticker ⁴ (main share class)	C EUR: UAICACE ID C GBP: UAICACG ID C USD: UAICACU ID C SEK: UAICACS ID C CHF: UAICACC ID
Base Currency	EUR	Portfolio Manager	Cheyne Capital Management (UK) LLP
Hedged Share Classes	USD, CHF, GBP, SEK	Principal Investment Manager	Union Bancaire Privée, UBP SA
NAV Valuation Frequency	Daily	Management Company	Carne Global Fund Managers (Ireland) Limited
Inception date	30/04/2018	Depositary Bank	BNY Mellon Trust Company (Ireland) Limited
Subscription / Redemption	Daily, with 2 business days notice	Administrator	BNY Mellon Fund Services (Ireland) Designated Activity Company
Fees Structure (main share class)	1.00% Management Fee ¹ ; 10% Performance Fee with HWM ² , no hurdle	Auditor	KPMG
Registered Countries ³	BE, CH, DE, ES, FI, FR, IE, IT, LU, NL, SE, UK, SG		

¹ Includes the Portfolio Manager Fee and the Investment Manager Fee.

Subscriptions to shares of the Fund can only be made on the basis of the current Key Investor Information Document (KIID), the full prospectus of the Fund, accompanied by the latest available audited annual report and the latest semi-annual report, if published thereafter and available from the fund's headquarters, the general distributor (Union Bancaire Privée, UBP SA, Geneva), or from the local representative for their country.

DISCLAIMER

This is a marketing document and is intended for informational and/or marketing purposes only. It is intended to be used only by the person(s) to whom it was delivered. It may not be reproduced (in whole or in part) or delivered, given, sent or in any other way made accessible, to any other person without the prior written approval of Union Bancaire Privée, UBP SA or any entity of the UBP Group (UBP). This document reflects the opinion of UBP as of the date of issue. This document is for distribution, only to persons who are Professional clients or an equivalent category of investor as defined by the relevant leaves (all such persons beginning to the UBP Circup (UBP). This document is directed only at Relevant Persons and must not be acted on or relied on by mental to direct such a document. In particular, this document may not be distribution, publication, or use, in whole or in part, in any jurisdiction where would be unlawful, on is it directed at any person or entity at which it would be unlawful to direct such a document. In particular, this document may not be distributed in the United States of America and/or to US persons (including US citizens residing outside the United States of America). This document has not been produced by UBP's financial analysts and is not to be considered financial research. It is not subject to any guidelines on financial research and independence of financial analysts. Reasonable efforts have been made to be the third of such and the particular of the desired of the particular of the particular third sources in this document and does not guarantee its accuracy or completeness. UBP makes no representations, provides no warranty and gives no undertaking, express or implied, reparting any of the information, projections or opinions contained herein, nor does it accept any liability whatsoever in any entropy, missions or missistenements. The information contained herein, nor does it accept any liability whatsoever or investment interests. Past performances is not a guide to curr

Pursuant to Regulation (EU) 2019/2088 of the European Parliament and of the Council of 27 November 2019 on sustainability-related disclosures in the financial services sector (the "Disclosures Regulation" or "SFDR"), funds are required to make certain disclosures. Funds falling under the scope of Article 6 of the SFDR are those which have been deemed not to pursue an investment approach that explicitly promotes environmental or social characteristics or has sustainable investment as their objective. The investments underlying this financial product do not take into account the EU criteria for environmentally sustainable economic activities. Notwithstanding this classification, the Investment Managers may take account of certain sustainability risks as turther described in the fund's prospectus. Funds falling under the scope of Articles 8 or 9 of the SFDR are those subject to sustainability in the meaning of the SFDR. The sustainability risks within the meaning of the SFDR. The sustainability risks within the meaning of the SFDR. The sustainability risks and principal adverse impacts as stipulated in the SFDR are described in the prospectus. In addition, unless otherwise specified, all funds apply the UBP Responsible Investment policy, which is available on https://www.ubp.com/en/investment-expertise/responsible-investment

UBP relies on information and data collected from ESG third party data providers which may prove to be incorrect or incomplete. Although UBP applies a proven selection process of such third-party providers, its processes and proprietary ESG methodology may not necessarily capture appropriately the ESG fisks. Indeed, data related to sustainability risks or PAI are today either not available or not yet systematically and fully disclosed by issuers, may be incomplete and may follow various methodologies. Most of the ESG factors information is based on historical data that they may not reflect the future ESG performance or risks of the investments

ESG information providers: Although Union Bancaire Privée, UBP SA, ESG information providers (the "ESG Parties") obtain information from sources they consider reliable, none of the ESG Parties warrants or guarantees the originality, accuracy and/or completeness of any data herein. None of the ESG Parties makes any express or implied warranties of any kind, and the ESG Parties hereby expressly disclaim all warranties of merchantability and fitness for a particular purpose, with respect to any data herein. None of the ESG Parties shall have any liability for any errors or originality, accuracy and/or completeness of any data herein. Further, without limiting any of the foregoing, in no event shall any of the ESG Parties have any liability for any direct, indirect, special, punitive, consequential or any other damages (including lost profits) even if notified of the possibility of such damages.

Any subscriptions not based on the funds' latest prospectus, KIIDs, annual or semi-annual reports or other relevant legal documents (the "Funds' Legal Documents") shall not be acceptable. The Swiss representative is 1741 Fund Solutions AG, Burggraben 16, 9000 St. Gallen, Switzerland. The Swiss paying agent is Telloo AG, Bahnhofstrasses 4, 6430 Schwyz, Switzerland. The Funds' Legal Documents may be obtained free of charge from Union Bancaire Privée, UBP SA, 96-98 rue du Rhône, P.O. Box 1320, 1211 Geneva 1, Switzerland, as well as from the Swiss representative. The English version of the Funds is available on www.ubo.com. The surmary of investor rights associated with an investment is available on carnegroup.com. The fund's management company may decide to terminate or cause to terminate the arrangements made for the marketing of its collective investment undertakings in accordance with Article 93a of Directive 2009/65/EG.

This content is being made available in the following countries:

Switzerland: UBP is authorised and regulated in Switzerland by the Swiss Financial Market Supervisory Authority (FINMA). The head office is Union Bancaire Privée, UBP SA, 96-98 rue du Rhône, P.O. Box 1320, 1211 Geneva 1, Switzerland.

ubp@ubp.com | www.ubp.com

United Kingdom: UBP is authorised in the United Kingdom by the Prudential Regulation Authority (PRA) and is subject to regulation by the Financial Conduct Authority (FCA) and limited regulation by the PRA

France: Sales and distribution are carried out by Union Bancaire Gestion Institutionnelle (France) SAS, a management company licensed by the French Autorité des Marchés Financiers, - licence n° AMF GP98041; 116, av. des Champs Elysées I 75008 Paris, France T +33 1 75 77 80 80 Fax +33 1 44 50 16 19 www.ubpamfrance.com

Luxembourg: through UBP Asset Management (Europe) S.A., a Management Company authorised under Chapter 15 of the Law of 17 December 2010 relating to undertakings for collective investment (the "2010 Law") and an Alternative Investment Fund Manager authorised under the Law of 12 July 2013 (the "AIFM Law"), which manages undertakings for collective investment subject to Part I of the 2010 law and other types of funds which qualify as alternative investment funds. 287-289, route d'Arton P.O. Box 79 1150 Luxembourg T +352 228 007-1 F +352 228 007-2 21.

Hong Kong: UBP Asset Management Asia Limited (CE No.: AOB278) is licensed with the Securities and Futures Commission to carry on Type 1 – Dealing in Securities, Type 4 – Advising on Securities and Type 9 – Asset Management regulated activities. The document is intended only for Institutional or Corporate Professional Investor and not for public distribution. The contents of this document have not been reviewed by the Securities and Futures Commission in Hong Kong, Investment involves risks. Past performance is not indicative of future performance. Investors should refer to the future professional Investor and for top uplic distribution. The contents of this document and any attachments/links contained in this document are for general information only and are not advice. The information does not take into account your specific investment objectives, financial situation and investment needs and is not designed as a substitute for professional advice. You should seek independent professional advice regarding the suitability of an investment product, taking into account your specific investment objectives, financial situation and investment.

The contents of this document and any attachments/links contained in this document have been prepared in good faith. UBP Asset Management Asia Limited (UBP AM Asia) and all of its affiliates accept no liability for any errors or omissions. Please note that the information may also have become outdated since its publication. UBP AM Asia makes no representation that such information is accurate, reliable or complete. In particular, any information sourced from third parties is not necessarily endorsed by UBP AM Asia, and UBP AM Asia has not checked the accuracy or completeness of such third-party information.

Singapore: This document is intended only for accredited investors and institutional investors as defined under the Securities and Futures Act (Cap. 289 of Singapore) ("SFA"). Persons other than accredited investors or institutional investors (as defined in the SFA) are not the intended recipients of this document and must not act upon or rely upon any of the information in this document. The financial products or services to which this material relates will only be made available to clients who are accredited investors or institutional investors under the SFA. This document has not been registered as a prospectus with the MAS. Accordingly, this document and any other document or material in connection with the offer or sale, or invitation for subscription or purchase, of this product may not be circulated or distributed, nor may the product be offered or sold, or be made the subject of an invitation for subscription or purchase, whether directly or indirectly, to persons in Singapore other than (i) to institutional investors under Section 274 or 304 of the Securities and Futures Act (Cap. 289) of Singapore ("SFA"), (ii) to relevant persons pursuant to Section 275(1) or 305(1), or any person pursuant to Section 275(1) or 305(2) of the SFA, and in accordance with the conditions specified in Section 275 or 305 of the SFA, or (iii) otherwise pursuant to, and in accordance with the conditions of, any other applicable provision of the SFA. This advertisement has not been reviewed by the Monetary Authority of Singapore.

² High Water-Mark is the highest peak in value that the investment fund has reached

³ We remind you that depending on the country, certain share classes may or may not be registered. Please inform yourself about them before any subscription.

⁴ Other share classes are available