

# Summary of fund objective

The Fund aims to achieve long-term total returns, integrating a thematic approach. The Fund focuses on the "Belt and Road Initiative" which aims to better connect China, Asia, Europe and Africa and their adjacent seas (the "Belt and Road Region"), through the development of the Silk Road Economic Belt and 21st-Century Maritime Silk Road for closer economic cooperation. For the full objectives and investment policy please consult the current prospectus.

#### Key facts





Yifei Ding Managed fund since November 2018 Norbert Ling Managed fund since December 2021

# Share class launch

U8 November 2018
Original fund launch 08 November 2018
Legal status
Luxembourg SICAV with UCITS status
Share class currency EUR
Share class type Accumulation
Fund size USD 417.51 mn
Bloomberg code INBRZEH LX
ISIN code LU1889098767
<b>Settlement date</b> Trade Date + 3 Days

Risk In Lower ris		r <sup>1</sup>			Hi	gher risk	
1	2	3	4	5	6	7	

# Invesco Belt and Road Debt Fund Z (EUR Hgd)-Acc Shares

31 March 2024

This marketing communication is for Professional investors in Continental European countries as defined in the important information section, and Dubai. Investors should read the legal documents prior to investing. This document may also be used by financial intermediaries in the United States as defined in the important information section.

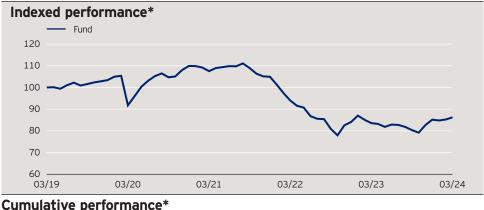
#### **Investment risks**

For complete information on risks, refer to the legal documents. The value of investments and any income will fluctuate (this may partly be the result of exchange rate fluctuations) and investors may not get back the full amount invested. Debt instruments are exposed to credit risk which is the ability of the borrower to repay the interest and capital on the redemption date. Changes in interest rates will result in fluctuations in the value of the fund. The fund uses derivatives (complex instruments) for investment purposes, which may result in the fund being significantly leveraged and may result in large fluctuations in the value of the fund. The Fund may invest in a dynamic way across assets/asset classes, which may result in periodic changes in the risk profile, underperformance and/or higher transaction costs. The fund may invest in distressed securities which carry a significant risk of capital loss. As a large portion of the fund is invested in less developed countries, you should be prepared to accept significantly large fluctuations in the value of the fund. The fund may invest in certain securities listed in China which can involve significant regulatory constraints that may affect the liquidity and/or the investment performance of the fund. Investments in debt instruments which are of lower credit quality may result in large fluctuations in the value of the fund. As this fund is invested in a particular sector, you should be prepared to accept greater fluctuations in the value of the fund than for a fund with a broader investment mandate.

### **Fund Strategy**

We base our investment decisions on five investment themes: improving financial strength; modernising economic corridors; improving commodity production; rising local income and consumption; and expanding infrastructure network. We adopt a flexible management style on risk and duration\* positioning. The fund is overweight in countries that have good diplomatic relations with both China and the west. The fund is overweight in the infrastructure sector. \*Duration is a measurement of interest rate risk. It considers a bond's maturity, yield, coupon and call features.

Past performance does not predict future returns. The performance period shown here starts on the last day of the first indicated month and ends on the last day of the last indicated month.



cumulative periormance										
in %		Y	TD	YTQ	1 mor	nth	1 year	3 уе	ears	5 years
Fund		1.	25	1.25	1.	15	3.17	-19.	.81	-13.78
Calendar	year perfo	rmano	:e*							
in %			2019		2020	2	021	202	2	2023
Fund		9.75		6.29	-4	.51	-19.8	7	1.29	
Standardi	sed rolling	y 12 m	onth p	perfor	mance <sup>,</sup>	*				
	03.14	03.15	03.16	03.17	03.18	03.19	03.20	03.21	03.22	03.23
in %	03.15	03.16	03.17	03.18	03.19	03.20	03.21	03.22	03.23	03.24

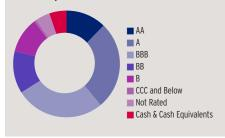
Fund - - - 0.00 -8.21 17.15 -12.57 -11.10 3.17 The performance data shown does not take account of the commissions and costs incurred on the issue and redemption of units. Returns may increase or decrease as a result of currency fluctuations. The investment concerns the acquisition of units in an actively managed fund and not in a given underlying asset.

# Invesco Belt and Road Debt Fund

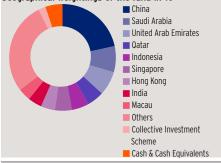
Z (EUR Hgd)-Acc Shares 31 March 2024

Top 10 holdings*	(total holdings: 111)
Holding	%
GreenSaif Pipelines 6.129 Feb 23 38	2.4
United Overseas Bank 3.863 Oct 07 32	2.4
Airport Authority 2.400 Perp	2.4
CBQ Finance 5.375 Mar 28 29	2.4
Abu Dhabi Crude Oil Pipeline 4.600 Nov 02 47	2.2
Nippon Life Insurance 6.250 Sep 13 53	2.0
Oman Government International Bond 6.750 Jan 17 48	1.9
Syngenta Finance 5.182 Apr 24 28	1.7
AVIC International Finance & Investment 3.300 Sep 23 30	1.7
CSSC Capital 3.000 Feb 13 30	1.6

Credit ratings of the fund in %\*



#### Geographical weightings of the fund in %\*



## NAV and fees

Current NAV EUR 9.12
<b>12 month price high</b> EUR 9.12 (28/03/2024)
<b>12 month price low</b> EUR 8.33 (23/10/2023)
Minimum investment <sup>2</sup> EUR 1,000
Entry charge Up to 5.00%
Annual management fee 0.62%
Ongoing charges <sup>3</sup> 0.80%

# Credit ratings\*

#### (average rating: BBB)

	in %
AA	12.2
A	26.7
BBB	27.0
BB	12.8
В	10.8
CCC and Below	0.7
Not Rated	4.4
Cash & Cash Equivalents	5.2

# Maturity distribution\*

in %	
0-1 year	23.0
1-3 years	17.7
3-5 years	15.5
5-10 years	25.3
10-20 years	7.0
20+ years	11.5

# Geographical weightings\*

	in %
China	21.6
Saudi Arabia	7.9
United Arab Emirates	7.3
Qatar	5.2
Indonesia	5.2
Singapore	5.1
Hong Kong	4.3
India	4.2
Macau	3.8
Others	28.0
Collective Investment Scheme	2.2
Cash & Cash Equivalents	5.2

#### Sector weightings\*

, , , , , , , , , , , , , , , , , , ,	in %
Government Bonds	1.4
Government Related	53.0
Corporate Bonds	38.2
Financial Institutions	19.7
Industrial	16.8
Utility	1.6
Equities	0.0
Collective Investment Scheme	2.2
Cash & Cash Equivalents	5.2

# **Duration distribution\***

(average duration: 4.7)

	1.00
Yield %*	
15+ years	3.2
10-15 years	10.9
7-10 years	12.5
5-7 years	14.0
3-5 years	16.6
1-3 years	17.6
0-1 year	25.2
in %	

Gross Current Yield	4.66
Gross Redemption Yield	5.60

#### Important Information

<sup>1</sup>The Risk Indicator is subject to change and is correct based on the data available at the time of publication.

<sup>2</sup>The minimum investment amounts are: USD 1,500 / EUR 1,000 / GBP 1,000 / CHF 1,500 / SEK 10,000. Please contact us or refer to the most up to date Prospectus for details of minimum investment amounts in other currencies.

<sup>3</sup>The Ongoing Charges figure includes the annual management fee and other administrative or operating costs. It is a percentage of the value of your investment per year. This is an estimate based on actual costs over the last year. It excludes portfolio transaction costs except in the case of an entry or exit charge paid by the Fund when buying or selling shares/units in another fund.

This marketing communication is exclusively for use by Professional investors in Continental Europe and Dubai. This communication may also be used by financial intermediaries in the United States as defined below. It is not intended for and should not be distributed to the public. For the purpose of the distribution of this document, Continental Europe is defined as Austria, Belgium, Switzerland, Germany, Spain, Finland, France, Italy, Luxembourg, Netherlands, Norway. By accepting this material, you consent to communicate with us in English, unless you inform us otherwise. Data as at 31 March 2024, unless otherwise stated.

This is marketing material and not financial advice. It is not intended as a recommendation to buy or sell any particular asset class, security or strategy. Regulatory requirements that require impartiality of investment/investment strategy recommendations are therefore not applicable nor are any prohibitions to trade before publication. Views and opinions are based on current market conditions and are subject to change. The yield shown is expressed as a % per annum of the current NAV of the fund. It is an estimate for the next 12 months, assuming that the fund's portfolio remains unchanged and there are no defaults or deferrals of coupon payments or capital repayments. The yield is not guaranteed. Nor does it reflect any charges. Investors may be subject to tax on distributions. For information on our funds and the relevant risks, refer to the Key Information Documents (local languages) and Prospectus (English, French, German, Spanish, Italian), and the financial reports, available from www.invesco.eu. A summary of investor rights is available in English from www.invescomanagement. Not all share classes of this fund may be available for public sale in all jurisdictions and and tall share classes are the same nor do they necessarily suit every investor.

© 2024 Morningstar. All rights reserved. The information contained herein: (1) is proprietary to Morningstar and/or its content providers; (2) may not be copied or distributed; and (3) is not warranted to be accurate, complete or timely. Neither Morningstar nor its content providers are responsible for any damages or losses arising from any use of this information.

Issued by Invesco Management S.A., President Building, 37A Avenue JF Kennedy, L-1855 Luxembourg, regulated by the Commission de Surveillance du Secteur Financier, Luxembourg. **Switzerland:** Issued in Switzerland by Invesco Asset Management (Schweiz) AG, who act as representative for the funds distributed in Switzerland. Paying agent in Switzerland: BNP PARIBAS, Paris, Zurich Branch, Selnaustrasse 16 8002 Zürich. The Prospectus, Key Information Document, and financial reports may be obtained free of charge from the Representative. The funds are domiciled in Luxembourg. **Dubai:** Issued for Professional Clients only by Invesco Asset Management Limited, Index Tower Level 6 - Unit 616, P.O. Box 506599, Al Mustaqbal Street, DIFC, Dubai, United Arab Emirates. Regulated by the Dubai Financial Services Authority. **Additional information for financial intermediaries in the United States:** This document is intended for distribution to US financial intermediaries for informational purposes and in relation to their activities with offshore clients only. The Funds are not registered under any US securities law, and may not be offered or sold directly or indirectly in the US, its territories or possessions, nor to any US persons, citizens or residents. The Fund must not be marketed on US soil. Issued in the US by Invesco Distributors, Inc., 11 Greenway Plaza, Suite 1000, Houston, Texas 77046, USA. Invesco Distributors, Inc. is the appointed US sub-distributor of the Invesco Funds SICAV. All entities are indirect, wholly owned subsidiaries of Invesco Ltd.

#### SFDR (Sustainable Finance Disclosure Regulation)

The Fund complies with Article 8 with respect to the EU's Sustainable Finance Disclosure Regulation\*. As such, the fund promotes, among other characteristics, environmental or social characteristics or a combination of those characteristics. In addition, the companies in which the fund invests follow good governance practices. \*Regulation (EU) 2019/2088 on sustainability – related disclosures in the financial services sector.

#### **Exclusion Framework**

The Fund embeds an exclusionary framework to specific activities based on UN Global Compact, severe governmental sanctions, revenue thresholds for certain activities linked to environmental and/or social criteria, as well as ensuring that companies follow good governance practices. The list of activities and their thresholds are listed below. For further details on the exclusion framework and characteristics applied by the fund please refer to the website of the manager https://www.invescomanagementcompany.lu:

UN Global Compact	- Non-Compliant		
Country sanctions	- Sanctioned investments are prohibited*		
Controversial weapons	<ul> <li>0% of revenue including companies involved in the manufacture of nuclear warheads or whole nuclear missiles outside of the Non-Proliferation Treaty (NPT)</li> </ul>		
Coal	<ul> <li>Thermal Coal extraction: &gt;=5% of revenue</li> <li>Thermal Coal Power Generation: &gt;=10% of revenue</li> </ul>		
Unconventional oil & gas	- >= 5% of revenue on each of the following: Artic oil & gas exploration; Oil sands extraction; Shale energy extraction;		
Торассо	<ul> <li>Tobacco Products production: &gt;=5% of revenue</li> <li>Tobacco related products and services: &gt;=5% of revenue</li> </ul>		
Others	- Recreational cannabis: >=5% of revenue		
Good governance	- Ensure that companies follow good governance practices in the areas of sound management structures, employee relations, remuneration and tax compliance		
Sovereign Exclusions	- Sovereign issuers rated E (on a scale of A-E) by the investment manager's qualitative assessment		

\*At Invesco we continuously monitor any applicable sanctions, including those imposed by the UN/US/EU and UK. These sanctions may preclude investments in the securities of various governments/regimes/entities and as such will be included in our compliance guidelines and workflows (designed to ensure compliance with such sanctions). The wording of international sanctions is something that we pay particular attention to as there are occasions where sanctions can exist in limited form, for example allowing investments in the secondary market. In addition to sanctions targeting entire countries, there are other thematic regimes, which may focus for example on human rights, cyber attacks, terrorist financing and corruption, which may apply to both individuals and/or entities/corporations.

Any investment decision should take into account all the characteristics of the fund as described in the legal documents. For sustainability related aspects, please refer to: https://www.invescomanagementcompany.lu/lux-manco/literature.

#### Invesco's Commitment to ESG

Invesco has an investment-led ESG approach. We provide a comprehensive range of ESG-focused capabilities that enable clients to express their values through investing. We also integrate financially material ESG considerations across our investment platform, taking into account critical factors that help us deliver strong outcomes to clients.