

# **UBAM - HYBRID BOND**

Class I USD (capitalisation share)

# Factsheet | February 2022 For qualified investors only

# **FUND CHARACTERISTICS**

Legal form	UBAM is a Luxembourg SICAV (UCITS, Part I of the Luxembourg law of 17/12/2010)
Fund domicile	LUXEMBOURG
Currency	USD
NAV	122.85
Modified Duration	2.31
Yield to call	5.05 %
Fund's AUM	USD 703.96 mio
Track record since	06 November 2018
Minimum investment	50'000 USD or eq
Subscription	Daily
Redemption	Daily
Price publication	www.ubp.com
Management fee	0.40 %
Number of holdings	100
ISIN	LU1861452677
Telekurs	42925862
Bloomberg ticker	UBHYBIC LX

Lower risk,	Higher risk,
potentially lower rewards	potentially higher rewards

1	2	3	4	5	6	7

# SPECIFIC RISKS

- Credit risk: The Fund invests in bonds, cash or other money market instruments. There is a risk that the issuer may default. The likelihood of this happening will depend on the credit-worthiness of the issuer. The risk of default is usually greatest with bonds that are rated as sub-investment grade.
- Liquidity risk: Liquidity risk exists when particular investments are difficult to purchase or sell. This can reduce the Fund's returns because the Fund may be unable to transact at advantageous times or prices.
- Full details of risks are disclosed in the chapter 'Risk Factors' in the prospectus

	Fund*	Index
ESG Quality Score	10.00	
Environmental	8.13	
Social	5.31	
Governance	5.94	
Weighted Average Carbon Intensity**	51.19	

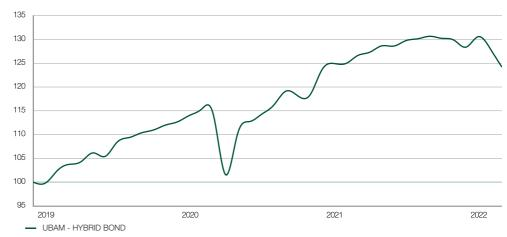
Source: @2019 MSCI ESG Research LLC - Reproduced by permission. The MSCI methodology, used to calculate the ESG quality score, was changed in April 2019. 
\*\*Based on bond holdings only (excluding cash)
\*\*(tons C02e/\$M Sales)

# ABOUT THE FUND

UBAM - Hybrid Bond is an actively managed portfolio that invests primarily in subordinated debt instruments issued by banks, insurance companies and non-financial companies.

Investments in banking subordinated debt will typically range from Tier 2 to Additional Tier 1 debt (AT1 - "CoCo"). Exposure to AT1 can be up to 100%.

# PERFORMANCE EVOLUTION USD (NET OF FEES)



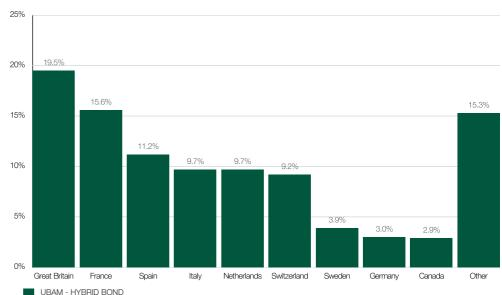
Performance over 5 years or since inception. Source of data: UBP. Exchange rate fluctuations can have a positive or a negative impact on performance. Past performance is not a reliable indicator of future results. The value of investments can fall as well as rise.

# PERFORMANCE HISTORY USD (NET OF FEES)

	YTD	2021	2020	2019	2018	
UBAM - HYBRID BOND	-4.84 %	4.53 %	9.54 %	14.26 %	-1.32 %	
	February 2022	3 months	1 year	3 years	5 years	Since inception
UBAM - HYBRID BOND	-2.87 %	-3.21 %	-1.84 %	19.81 %		22.85 %

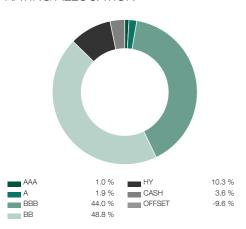
Since launch. Source of data: UBP. Exchange rate fluctuations can have a positive or a negative impact on performance. Past performance is not a reliable indicator of future results. The value of investments can fall as well as rise. Past performance figures are stated in the currency of the share class and calculated with dividends reinvested; they are free of ongoing charges. The calculation does not take into account sales commissions and other fees, taxes and applicable costs to be paid by the investor. For example, with an investment of EUR 100, the actual investment would amount to EUR 99 in the case of an entrance fee of 1%. At investor level, additional costs may also be incurred (e. g. front-end load or custody fee charged by the intermedian).

# COUNTRY BREAKDOWN



Source of data: UBF

### **RATING ALLOCATION**



Source of data: UBF

# TOP TEN BOND HOLDINGS

Asset	Coupon	Maturity	Fund weight	
STANDARD CHARTERED PLC	6.0%	31.12.2049	2.3%	
KBC GROEP NV	4.3%	31.12.2049	2.1%	
BNP PARIBAS SA	7.0%	31.12.2049	1.8%	
SVENSKA HANDELSBANKEN AB	6.3%	31.12.2049	1.8%	
UNICREDIT SPA	7.5%	31.12.2049	1.8%	
SKANDINAVISKA ENSKILDA BANKEN AB	5.1%	31.12.2049	1.8%	
INTESA SANPAOLO SPA	7.8%	31.12.2049	1.8%	
BANCO BILBAO VIZCAYA ARGENTARIA SA	6.0%	31.12.2049	1.7%	
SOCIETE GENERALE SA	8.0%	31.12.2049	1.6%	
UNICREDIT SPA	5.4%	31.12.2049	1.6%	

\*Next call date or maturity for senior bullet debt

### PORTFOLIO COMPOSITION MONTHLY EVOLUTION

	February	January	December	November	October
Weight of the top ten holdings	18.13 %	18.63 %	18.58 %	18.58 %	18.83 %
Number of holdings	100	101	106	108	106
				Sou	urce of data: UBP

#### **ADMINISTRATION**

#### **Management Company**

UBP Asset Management (Europe) S.A., 287-289, route d'Arlon, L-1150 Luxembourg

#### General distributor, Swiss representative and Swiss paying agent

Union Bancaire Privée, UBP SA, 96-98 rue du Rhône, CH-1211 Geneva 1

#### Administrative agent, registrar and transfer agent

CACEIS Bank Luxembourg Branch, 5, allée Scheffer L-2520 Luxembourg

#### Custodian bank

BNP Paribas Securities Services Luxembourg Branch 60 avenue J.F. Kennedy, L-1855 Luxembourg

Deloitte Audit S.à.r.l, 20 Boulevard de Kockelscheuer, L-1821 Luxembourg

# Legal form

UBAM is a Luxembourg SICAV (UCITS, Part I of the Luxembourg law of 17/12/2010)

#### REGISTRATION AND DOCUMENTATION

#### Countries where Distribution is Authorised

Depending on the country, certain share classes may or may not be registered for public distribution. The registered share classes are recorded in a Key Investor Information Document (KIID). Investors are invited to inform themselves about the registered share classes or to request copies of the relevant KIIDs from the fund's headquarters, the general distributor (Union Bancaire Privée, UBP SA, Geneva), or from the local representative for their country.

Registered Office UBP Asset Management (Europe) S.A., 287-289, route d'Arlon, L-1150 Luxembourg

Representatives

Austria Erste Bank der Österreichischen Sparkassen AG, 21 Graben, A-1010 Wien

Caceis Belgium Fund Administration Service & Technology Network Belgium, Avenue du Port 86 C, b320, B-1000 Bruxelles Belgium

Caceis Bank, 1-3, Place Valhubert, F-75206 Paris Cedex 13 France

Germany Sal. Oppenheim Jr. & Cie. KGaA, 4 Unter Sachsenhausen, D-50667 Köln Italy

State Street Bank S.p.A., con sede legale in Via Ferrante Aporti, 10, 20125 Milano Allfunds Bank S.A., via Santa Margherita 7, 20121 Milano BNP Paribas Securities Services, Succursale di Milano, con sede in Milano, Piazza Lina Bo

Bardi 3, 20124 Milano

Portugal BEST - Banco Electronico de Serviço Total S.A., Praça Marquês de Pompal, no. 3 - 3° 1250

- 161 Lisboa

Singapore Union Bancaire Privée, UBP SA, Singapore branch, Level 38, One Raffles Quay, North Tower, Singapore 048583

Spain

Allfunds Banks S.a., 57 Nuria, E-28034 Madrid UBP Gestion Institutional S.A., Avenida Diagonal 520 2°, 2a-B, E-08006 Barcelona

Sweden Skandinaviska Enskilda Banken AB (PUBL) ("SEB"), 106 40 Stockholm Switzerland Union Bancaire Privée, UBP SA, 96-98 rue du Rhône, CH-1211 Genève 1 United Kingdom Union Bancaire Privée, 26 St James's Square, London SW1Y 4JH

OTHER COUNTRIES Countries where distribution is authorised: Finland, Netherlands

# **GLOSSARY**

# **Additional Tier 1**

Additional Tier 1
Additional Tier 1 (also known as CoCo bonds) are typically perpetual debt. Issuers can repay the debt on pre-defined dates ("call dates") during the life of the instrument. An AT1, in the same fashion as other hybrid securities, has both debt and equity-like features embedded within its structure. AT1 debt pay coupons. Coupon payments are discretionary. They can be suspended by the issuer without triggering a credit event. AT1 are instruments that can transform into shares of equity or can be written off upon a triggering event. The trigger is a pre-defined limit expressed as a threshold of the issuing bank's capital ratio: typically low trigger (5.125%) and high trigger (7% or 8%). The trigger can also be activated by the relevant regulatory authority, if it considers that the bank faces risks of becoming non-viable, even though the trigger has not yet been reached: PONV (Point of Non Viability).

Duration assesses the sensitivity of interest rate changes or credit spread changes on the price of a bond or of the NAV of a bond fund: e. g. 3-year interest rate duration means that the value of a bond would increase by 3% if interest rates decrease by 1% and vice versa, 3-year credit spread duration means that the value of a bond would increase by 3%

if credit spread decrease by 1% and vice versa.

# Investment grade

A rating provides information about the creditworthiness of a debtor. The higher the rating, the less likely the debtor is to default. A distinction is made between high-quality (investment grade) and speculative bonds (high-yield or junk bonds). For investment-grade bonds, Standard & Poor's issues ratings from AAA to BBB, while Moody's ratings range from Aaa to Baa.

#### High-vield bonds

High-yield bonds pay a higher coupon than investment grade bonds because they are viewed

by rating agencies and investors as more likely to default than investment grade bonds. For high yield bonds, Standard & Poor's issues ratings from BB to C, while Moody's ratings range from Ba1 to C.

#### Subordinated debt

A subordinated debt ranks lower than senior debt in case of liquidation. A subordinated debt ranks higher than equity in case of liquidation.

THIS IS A MARKETING DOCUMENT. It reflects the opinion of Union Bancaire Privée, UBP SA or any entity of the UBP Group (hereinafter "UBP") as of the date of issue. It is not intended for distribution, publication, or use in any jurisdiction where such distribution, publication, or use would be unlawful, nor is it directed at any person or entity at which it would be unlawful to direct such a document.

This document has been made on a best-effort basis, is furnished for information purposes only and does not constitute an offer or a recommendation to purchase or sell any security, unless

otherwise provided for in the present disclaimer. The opinions herein do not take into account individual investors' circumstances, objectives, or needs. Each investor must make his own independent decisions regarding any security into account individual investors' circumstances, objectives, or needs. Each investor must make his own independent decisions regarding any securities or financial instruments mentioned herein. Before entering into any transaction, each investor is urged to consider the suitability of the transaction in relation to his particular circumstances and to independently review, with professional advisors as necessary, the specific risks incurred, in particular at financial, regulatory and tax levels. The information and analysis contained herein has been based on sources believed to be reliable. However, UBP does not guarantee its timeliness, accuracy, or completeness, nor does it accept any liability for any loss or damage resulting from its use. All information and opinions are subject to change without notice. PAST PERFORMANCE IS NO GUARANTEE OF CURRENT OR FUTURE RETURNS. This document has not been produced by UBP's financial analysts and is not to be considered as financial research. The investments mentioned

#### **UBAM - HYBRID BOND**

herein may be subject to risks that are difficult to quantify and to integrate into the valuation of investments.

herein may be subject to risks that are difficult to quantify and to integrate into the valuation of investments.

The present document constitutes neither an offer nor a solicitation to subscribe for shares in the fund(s) or sub-fund(s) mentioned, in any jurisdiction where such an offer or solicitation would not be authorised, or to any person to whom it would be unlawful to make such an offer or solicitation. It does not replace the prospectus or any other legal documents that can be obtained free of charge from the registered office of the funds.

Any subscriptions not based on the fund's latest prospectus, KIID or annual or semi-annual reports shall not be acceptable. This document is confidential and intended only for the use of the person to whom it was delivered. This document may not be reproduced (in whole or in part) or delivered to any other person without the prior written approval of UBP.

The Swiss representative and paying agent is Union Bancaire Privée, UBP SA, 96-98, rue du Rhône, P.O. Box 1320, 1211 Geneva 1, Switzerland (UBP). The prospectus, articles of association, KIID and annual and semi-annual reports may be obtained free of charge from UBP as well as from UBP Asset Management (Europe) SA, 287-289 route d'Arlon, 1150 Luxembourg, Grand Duchy of Luxembourg.

In Switzerland, UBP is authorised and regulated by the Swiss Financial Market Supervisory Authority (FINMA); in the United Kingdom, it is authorised by the Prudential Regulation Authority (PRA) and regulated by the Financial Conduct Authority (FCA).