This is a marketing communication. Please refer to the prospectus/information document of the fund and to the KIID/KID (as applicable) before making any final investment decisions. For professional investors only.

For information purposes only, this presentation should not be used as a basis for investment decision.

Asset Management March 31, 2024



CSIF (Lux) Bond Government Emerging Markets Local QB USD

Fund information						
406'282'1 Fund total net assets in USD						
Share class TNA, USD	Share class NAV, USD	Ongoing charges ¹				
17'463'030	1'013.98	0.35%				
MTD (net) return	OTD (net) return	YTD (net) return				
-0.01%	-2.16%	-2.16%				
Bench0.06%	Bench2.20%	Bench2.20%				

Fund details

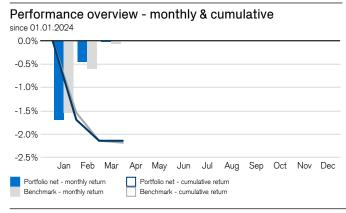
Investment Manager	Credit Suisse Asset Management (Schweiz) AG, Index Solutions Team
Fund launch date	05.06.2018
Share class launch date	20.12.2018
Share class	QB
Share class currency	USD
Distribution policy	Accumulating
Fund domicile	Luxembourg
Benchmark	JPM GBI-EM Global Diversified Tax Adjusted

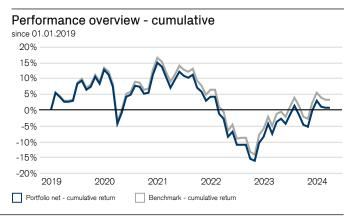
Investment Policy

The fund is managed with an indexed method and is distinguished by broad diversification, low tracking errors, and low-cost management. The investment objective is to replicate the reference index as closely as possible and to minimize performance deviations from the benchmark. The JPM GBI-EM Global Diversified Index is the accepted industry standard to track performance in local emerging markets. The unique diversification scheme ensures that weights among the index countries are more evenly distributed by reducing the weight of large countries and redistributing the excess to the smaller weighted countries.

The fund follows the exclusion recommendations of the Swiss Association for Responsible Investments (www.svvk-asir.ch). The recommendations affect issuers whose conduct or products violate the normative criteria of SVVK-ASIR, e.g. violations of international conventions or production of controversial weapons. This fund is not a sustainable fund and it does not integrate any environmental, social and governance (ESG) considerations into its investment process. The fund does not meet Credit Suisse Asset Management (CSAM) Sustainable Investing Policy, nor any specific client or investor sustainability preferences.

Investing involves risk including the risk of loss of capital. Past performance does not predict future returns. Neither simulated nor historical performance is a reliable indicator for current or future performance.





Performance overview - monthly & YTD

since 01.01.2024, in %

	Jan	Feb	Mar	Apr	May	Jun	Jul	Aug	Sep	Oct	Nov	Dec	YTD
Portfolio net	-1.70	-0.46	-0.01										-2.16
Benchmark	-1.55	-0.60	-0.06										-2.20
Relative net	-0.14	0.14	0.05										0.04

3 years

10.70

10.63

0.34

Annualized risk, in %

ITD

11.42

11.49

0.34

5 years

11.43

11.49

0.34

Performance overview

since 01.01.2019, in %

	Rolling	Returns			Annualized	Returns
	1 months	3 months	1 year	3 years	5 years	ITD
Portfolio net	-0.01	-2.16	4.56	-2.06	-0.41	0.11
Benchmark	-0.06	-2.20	4.54	-1.75	0.04	0.59
Relative net	0.05	0.04	0.02	-0.32	-0.45	-0.48

Performance overview - yearly

since 01.01.2019, in %

	2019	2020	2021	2022	2023	2024	ITD
Portfolio net	12.75	1.79	-9.28	-12.12	12.36	-2.16	0.60
Benchmark	13.47	2.69	-8.75	-11.69	12.31	-2.20	3.15
Relative net	-0.72	-0.90	-0.53	-0.43	0.05	0.04	-2.55

Asset breakdown by JPM CEMBI country

In % of total economic exposure

	Portfolio	Benchmark	Po Benc
Mexico	10.08	10.01	
China	10.01	10.01	
Malaysia	9.97	10.05	
Indonesia	9.92	10.01	
Brazil	9.85	9.89	
Others	50.16	50.03	

Asset breakdown by rating bucket

In % of total economic exposure

			Portfo
	Portfolio	Benchmark	Benchma
AA	6.48	6.48	
A	19.54	19.63	
BBB	49.38	49.42	
BB	23.43	23.47	
В	0.86	0.87	
Cash and Cash Equivalents	0.26	-	
Others	0.06	0.13	

Asset breakdown by duration

Risk overview - ex post

1 year

9.34

9.31

0.39

since 01.01.2019, in %

Portfolio volatility

Benchmark volatility Tracking error

In % of total economic	exposure		
	Portfolio	Benchmark	Portfolio Benchmark
<1 year	4.15	4.03	
1-3 years	27.59	27.95	
3-5 years	21.24	21.06	
5-7 years	23.91	23.94	
7-10 years	16.39	16.33	
>10 years	6.72	6.69	

Asset breakdown by JPM CEMBI sector

In % of total economic exposure

Portfolio	Benchmark	Portfoli Benchmarl
99.69	99.87	
0.26	-	
0.06	0.13	
	99.69 0.26	99.69 99.87 0.26 -

Potential Risks

The Fund's risk and reward profile does not reflect the risk inherent in future circumstances that differ from what the Fund has experienced in the recent past. This includes the following events which are rare but can have a large impact.

- Credit risk: Issuers of assets held by the Fund may not pay income or repay capital when due. Part of the Fund's investments may
 have considerable credit risk.
- Liquidity risk: Assets cannot necessarily be sold at limited cost in an adequately short timeframe. The Fund's investments may be
 prone to limited liquidity. The Fund will endeavor to mitigate this risk by various measures.
- Counterparty risk: Bankruptcy or insolvency of the Fund's derivative counterparties may lead to payment or delivery default. The Subfund will endeavor to mitigate this risk by the receipt of financial collateral given as guarantees.
- Operational risk: Deficient processes, technical failures or catastrophic events may cause losses.
- Political and Legal risks: Investments are exposed to changes of rules and standards applied by a specific country. This includes
 restrictions on currency convertibility, the imposing of taxes or controls on transactions, the limitations of property rights or other
 legal risks.
- Sustainability risks: Sustainability risks are environmental, social or governance events or conditions can have a material negative effect on the return, depending on the relevant sector, industry and company exposure.

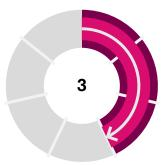
The product's investment objectives, risks, charges and expenses, as well as more complete information about the product, are provided in the prospectus (or relevant offering document), which should be read carefully before investing.

Investors may lose part or all of their invested amount.

The full offering documentation including complete information on risks may be obtained free of charge from a Credit Suisse client advisor, representative, or, where applicable, via Fundsearch (credit-suisse.com/fundsearch).

The investment promoted in this marketing material concerns the acquisition of units or shares in a fund and not of any underlying assets. The underlying assets are owned by the fund only.





Larger values (up to 7) indicate higher risk while lower values (up to 1) indicate lower risk.

² The risk indicator assumes you keep the Product for 5 years. The actual risk can vary significantly if you redeem at an early stage and you may get back less. The Summary Risk Indicator is a guide to the level of risk of this Product compared to other products. It shows how likely it is that the Product will lose money because of movements in the markets. Be aware of currency risk if your reference currency differs from the currency of the Product. You may receive payments in a different currency, so the final return you will get depends on the exchange rate between the two currencies. Investors shall note that the Product may be exposed to further risks such as operational, counterparty, political, sustainability and legal risks that are not included in the Summary Risk Indicator. This Product does not include any protection from future market performance so you could lose some or all of your investment.

Top 10 positions

In % of total economic exposure				
Instrument Name ³	ISIN	Coupon p.a.	Maturity date	Weight
BRAZIL FEDERATIVE REPUBLIC OF (GOV	BRSTNCLTN848		01.07.2026	1.55%
BRAZIL FEDERATIVE REPUBLIC OF (GOV	BRSTNCLTN7U7		01.01.2026	1.46%
BRAZIL FEDERATIVE REPUBLIC OF (GOV	BRSTNCNTF1Q6	10.00%	01.01.2029	1.35%
SOUTH AFRICA (REPUBLIC OF)	ZAG000016320	10.50%	21.12.2026	1.32%
BRAZIL FEDERATIVE REPUBLIC OF (GO	BRSTNCNTF1P8	10.00%	01.01.2027	1.28%
BRAZIL FEDERATIVE REPUBLIC OF	BRSTNCNTF170	10.00%	01.01.2025	1.18%
SOUTH AFRICA (REPUBLIC OF)	ZAG000106998	8.00%	31.01.2030	1.10%
MEXICO (UNITED MEXICAN STATES) (GO	MX0MG00000Y4	5.75%	05.03.2026	1.07%
MEXICO (UNITED MEXICAN STATES) (GO	MX0MG00000P2	7.75%	29.05.2031	1.06%
BRAZIL FEDERATIVE REPUBLIC OF (GOV	BRSTNCLTN7Z6		01.07.2025	1.01%

Top 10 issuers

In % of total economic exposure	
Issuer name ³	Weight
MEXICO (UNITED MEXICAN STATES) (GOVERNMENT)	10.08%
CHINA PEOPLES REPUBLIC OF (GOVERNMENT)	10.01%
MALAYSIA (GOVERNMENT)	9.97%
INDONESIA (REPUBLIC OF)	9.86%
THAILAND KINGDOM OF (GOVERNMENT)	9.81%
BRAZIL FEDERATIVE REPUBLIC OF (GOVERNMENT)	9.24%
SOUTH AFRICA (REPUBLIC OF)	8.26%
POLAND (REPUBLIC OF)	7.82%
CZECH REPUBLIC	6.48%
COLOMBIA (REPUBLIC OF)	4.28%

Key risk figures

	Portfolio	Benchmark
Percentage of top 10 positions	12.38%	12.16%
Modified duration	5.06	5.05
Yield to maturity	6.57%	6.60%
Yield to worst	6.57%	6.60%

	Portfolio	Benchmark
Number of securities	348	335
Linear weighted average credit rating	BBB	BBB

Risk overview - ex post

	3 years	5 years
	Portfolio	Portfolio
Beta	1.01	0.99

Key identifiers

Instrument Name	CSIF (Lux) Bond Government Emerging Markets Local QB USD
ISIN	LU1808484791
Valor no.	41361870
Bloomberg ticker	CSBGQBU LX
Benchmark	JPM GBI-EM Global Diversified Tax Adjusted
Benchmark Bloomberg ticker	JGENKUAA
Other share classes	LU1808484791, LU1808484445, LU2054449801, LU1884803575, LU1831055824, LU1928509592, LU1808484957

Key facts

Fund management company	Credit Suisse Fund Management S.A.
UCITS	Yes
Fund of funds	No
SFDR Classification	Article 6
Accounting year end	31. December
Securities lending	Yes
Subscription notice period	daily
Subscription settlement period	T + 3
Redemption notice period	daily
Redemption settlement period	T + 3
Subscription spread (remains within the fund)	0.30%
Redemption spread (remains within the fund)	0.05%
Cut-off time	15:00 CET

Glossary

Accumulating	Indicates a regular reinvestment of the dividends received in the portfolio itself
Beta	A measure of the volatility, or systematic risk, of a single security or fund in comparison to the market as a whole.
Distribution policy	Indicates whether the fund distributes or reinvests the dividends received from underlying securities (Accumulating)
Ex post	Refers to metrics based on historical data
ITD	Inception-to-date
MTD	Month-to-date
NAV	Net Asset Value
Ongoing Charges	The calculation of the ongoing charge is based on the Committee of European Securities Regulators/10-674 Directive. For a maximum of 12 months from fund fiscal year end and since inception, the ongoing charges figure is based on estimated expenses. After that, the ongoing charges correspond to the TER of the last annual report. It excludes performance fees and portfolio transaction costs, except in the case of an entry/exit charge paid by the fund when buying or selling shares/units in another collective investment undertaking.
QTD	Quarter-to-date
Rating	A measure of creditworthiness of a financial instrument (e.g. bond) or their issuer (e.g. corporate or sovereign). They are published by credit rating agencies and can be combined into a single representative metric.
Sustainable Finance Disclosure Regulation (SFDR)	Regulation (EU) 2019/2088 of the European Parliament and of the Council of 27 November 2019 on sustainability-related disclosures in the financial services sector
TNA	Total Net Assets
Tracking error	Measure of the deviation of the return of a fund compared to the return of a benchmark over a fixed period of time.
YTD	Year-to-date

Warning statements

Asset breakdown	Indicative allocation may change over time. All holdings are shown strictly for information purposes only and do not constitute investment recommendations of Credit Suisse. Please note that this does not constitute an offer or a solicitation to buy or sell any interest or any investment.
Performance start date	Performance calculation and presentation start with the first full month of an invested strategy. This can lead to a difference in launch and performance start dates.
PRIIP SRI	The Summary Risk Indicator is a guide to the level of risk of this Product compared to other products. It shows how likely it is that the Product will lose money because of movements in the markets.
Yield to maturity/Yield to worst	The shown yield to maturity/yield to worst is calculated as of 31.03.2024 and does not take into account costs, changes in the portfolio, market fluctuations and potential defaults. The yield to maturity / yield to worst is an indication only and is subject to change.

Want to learn more?

Visit: https://credit-suisse.com/fundsearch

Important information

Source: Credit Suisse, unless otherwise specified

This material constitutes marketing material of Credit Suisse AG and/or its affiliates (hereafter "CS").

This material does not constitute or form part of an offer or invitation to issue or sell, or of a solicitation of an offer to subscribe or buy, any securities or other financial instruments, or enter into any other financial transaction, nor does it constitute an inducement or incitement to participate in any product, offering or investment.

This marketing material is not a contractually binding document or an information document required by any legislative provision.

Nothing in this material constitutes investment research or investment advice and may not be relied upon. It is not tailored to your individual circumstances, or otherwise constitutes a personal recommendation, and is not sufficient to take an investment decision.

The information and views expressed herein are those of CS at the time of writing and are subject to change at any time without notice. They are derived from sources believed to be reliable. CS provides no guarantee with regard to the content and completeness of the information and where legally possible does not accept any liability for losses that might arise from making use of the

information. If nothing is indicated to the contrary, all figures are unaudited. The information provided herein is for the exclusive use of the recipient.

The information provided in this material may change after the date of this material without notice and CS has no obligation to update the information.

This material may contain information that is licensed and/or protected under intellectual property rights of the licensors and property right holders. Nothing in this material shall be construed to impose any liability on the licensors or property right holders. Unauthorised copying of the information of the licensors or property right holders is strictly prohibited. The full offering documentation including, the prospectus or offering memorandum, the Key Investor Information Document (KID), the Key Information Document (KID), the fund rules, as well as

The full offering documentation including, the prospectus or offering memorandum, the Key Investor Information Document (KID), the Key Information Document (KID), the fund rules, as well as the annual and bi-annual reports ("Full offering documentation"), as the case may be, may be obtained free of charge in one of the languages listed below from the legal entity/entities indicated below and where available via FundSearch (credit-suisse.com/fundsearch).

Information on your local distributors, representatives, information agent, paying agent, if any, and your local contacts in respect of the investment product(s) can be found below.

The only legally binding terms of any investment product described in this material, including risk considerations, objectives, charges and expenses are set forth in the prospectus, offering memorandum, subscription documents, fund contract and/or any other fund governing documents.

For a full description of the features of the products mentioned in this material as well as a full description of the opportunities, risks, and costs associated with the respective products, please refer to the relevant underlying securities prospectuses, sales prospectuses, or other additional product documents, which we will be pleased to provide to you at any time upon request.

The investment promoted in this marketing material concerns the acquisition of units or shares in a fund and not of any underlying assets. The underlying assets are owned by the fund only.

This material may not be forwarded or distributed to any other person and may not be reproduced. Any forwarding, distribution or reproduction is unauthorized and may result in a violation of the U.S. Securities Act of 1933, as amended (the "Securities Act"). The securities referred to herein have not been, and will not be, registered under the Securities Act, or the securities laws of any states of the United States and, subject to certain exceptions, the securities may not be offered, pledged, sold or otherwise transferred within the United States or to, or for the benefit or account of, U.S. persons.

In addition, there may be conflicts of interest with regard to the investment.

In connection with the provision of services, Credit Šuisse AG and/or its affiliates may pay third parties or receive from third parties, as part of their fee or otherwise, a one-time or recurring fee (e.g., issuing commissions, placement commissions or trailer fees).

Prospective investors should independently and carefully assess (with their tax, legal and financial advisers) the specific risks described in available materials, and applicable legal, regulatory, credit, tax and accounting consequences prior to making any investment decision.

The alternative investment fund manager or the (UCITS) management company, as applicable, may decide to terminate local arrangements for the marketing of the shares/units of a fund, including terminating registrations or notifications with the local supervisory authority.

A summary of investor rights for investing into European Economic Area domiciled investment funds managed or sponsored by Credit Suisse Asset Management can be obtained in English via www.credit-suisse.com/am/regulatory-information, local laws relating to investor rights may apply.

Spain

Regulator / Supervisor legal entity: Comisión Nacional del Mercado de Valores ("CNMV"), Edison, 4, 28006 Madrid Spain, Tel: 34 91 585 15 00, Website: www.cnmv.es Distributor - if this material is distributed by: Credit Suisse AG, Sucursal en España*, Calle Ayala 42, 28001 Madrid, España

* Legal entity, from which the full offering documentation, the key investor information document (KIID), the fund rules, as well as the annual and bi-annual reports, if any, may be obtained free of charge.

Language versions available: English, German, French or Italian

Copyright © 2024 CREDIT SUISSE. All rights reserved.