# Monthly Factsheet | 28 FEBRUARY 2022

For professional and accredited investors only. Not for further distribution. Marketing communication. Refer to the Fund prospectus, KIID and/or offering documents before making investment decisions.

# Wellington Global Impact Bond Fund

WELLINGTON MANAGEMENT<sup>®</sup>

**USD S Accumulating Unhedged** 

# **RISK AND REWARD PROFILE**

1	2	3	4	5	6	7
Lowes	t Risk				Highe	st Risk

Capital at risk: please refer to the bottom of this page for details about the Risk & Reward Profile.

# **FUND DETAILS**

Fund Inception: April 2019 Share Class Inception: April 2019 Fund Assets: USD 330.7 million NAV-LISD 10 91

# **KEY INFORMATION**

Domicile: Ireland
Regulatory Regime: UCITS
Legal Structure: Public Limited Company
Dealing Frequency: Daily
Country Registration: Austria, Denmark, Finland,
France, Germany, Ireland, Italy, Luxembourg,
Netherlands, Norway, Singapore *, Spain, Sweden,
Switzerland, United Kingdom.
ISIN: IE00BH3Q9069
Bloomberg: WLGBIBS ID
Sedol: BH3Q906
Lipper: 68530604
WKN: A2PBJ8
*Restricted scheme

## FUND CHARACTERISTICS

Average Quality *:	A+
Effective Duration:	7.2 yrs
Yield to Worst:	2.8%
Option Adjusted Spread:	120 bps

\*Quality ratings are based on the middle of Moody's, S&P, and Fitch (split low). Ratings do not apply to the Fund itself. Ratings may change.

# FEES AND PRICING

Minimum Investment: USD 1 million						
Management Fee: 0.30% p.a.						
0 · · · · · · · · · · · · · · · · · · ·						

Ongoing Charges Figure \*: 0.40%

The Ongoing Charges Figure represents all annual expenses and additional charges taken from the fund. A more detailed description of the charges that apply to the Fund is set out in the section "Charges of the Umbrella Fund" in the Prospectus. The ongoing charges figure may change over time. Charges applied will reduce the return potential of investments

Charges applied will reduce the return potential of investments

For more information, please visit

www.wellingtonfunds.com

# SUMMARY OF INVESTMENT OBJECTIVE

The Wellington Global Impact Bond Fund is actively managed and seeks to understand the world's social and environmental problems and to identify and invest primarily in debt issued by companies and organisations that we believe are addressing these needs in a differentiated way through their core products, services and projects, Through the Fund's investments, we seek to improve access to. and the quality of, basic life essentials, reduce inequality and mitigate the effects of climate change. The Fund seeks to deliver long term total returns in excess of the Bloomberg Global Aggregate Index (USD Hedged).

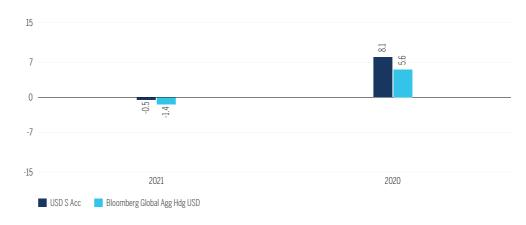
# **FUND PERFORMANCE (%)**

Past performance does not predict future returns.

# TOTAL DETLIDNS NET OF FEES AND EXDENSES

	YTD	1 MO	3 MOS	1 YR	3 YRS	5 YRS	10 YRS	SINCE INCEPTION
USD S Acc	-3.4	-1.7	-3.9	-2.5	-	-	-	3.1
Bloomberg Global Agg Hdg USD	-2.9	-1.3	-3.3	-2.2	-	-	-	2.1

# CALENDAR YEAR RETURNS



### DISCRETE ANNUAL PERFORMANCE

								• MAR '14 - FEB '15		MAR '12 - FEB '13
USD S Acc	-2.5	3.3	-	-	-	-	-	-	-	-
Bloomberg Global Agg Hdg USD	-2.2	0.3	-	-	-	-	-	-	-	-

Past results are not necessarily indicative of future results and an investment can lose value. The inception date of the USD S Acc share class is 30 April 2019. | Periods greater than one year are annualised. | If an investor's own currency is different from the currency in which the fund is denominated, the investment return may increase or decrease as a result of currency fluctuations. | Fund returns shown are net of USD S Acc share class fees and expenses. Fund returns shown are net of durated (but not necessarily maximum) withholding and capital gains tax but are not otherwise adjusted for the effects of taxation and assume reinvestment of dividends and capital gains. The index returns, where applicable, are shown net of maximum withholding tax and assume reinvestment of dividends. | Please note the fund has a swing pricing mechanism in place. | If the last business day of the month is not a business favor the fund enformance is calculated using the last validable NAU. business day for the Fund, performance is calculated using the last available NAV. This may result in a performance differential between the fund and the index. | Source: Fund - Wellington Management. Index - Bloomberg.

# **FUND MANAGEMENT**



Wellington Management Company LLP (WMC) is an independently owned investment adviser registered with the US Securities and Exchange Commission. WMC, along with its affiliates (collectively. Wellington Management), provides investment and investment advisory services to institutions around the world. | This material and its contents may not be reproduced or distributed, in whole or in part, without the express written consent of Wellington Management. MARKETING COMMUNICATION. Nothing in this document should be interpreted as advice, nor is it a recommendation to buy or sell shares in Wellington Management Funds (Ireland) plc (the Fund. Investment in the Fund may not be suitable for all investors. The Fund only accepts professional clients or investment through financial intermediaries. Fund shares are made available only in jurisdictions where such offer or solicitation is lawful. Please read the latest Key Investor Information Document (KIID) Prospectus, and latest annual report (and semi-annual report) before investing. For each country where the Fund is registered for sale, the prospectus, complaints procedure and summary of investor rights in faglish, and the KIID in English and an official language, are available for all from the Fund Stransfer Agent or by email to WellingtonGlobalTA@statestreet.com. The Fund is authorised and regulated as a UCIT Scheme by the Central Bank of Ireland. The Fund may decide to terminate marketing arrangements for shares in an EU Member State by giving 30 working days' notice. In Switzerland, the Fund offering documents can be obtained form the local Representative and Paying Agent, BNP Paribas Securities Services, Selnaustrasse 16, 8002 Zurich, Switzerland. The Fund service of current ratings. J Risk and the amagement State by giving 30 working days' notice. I Manager ratings provided by Citywire © tor rolling 3-year risk-adjusted performance. Citywire's ratings are provided after month-end, therefore please review Citywire's website for current ratings. J Risk and Reast Paste page 2 for more details about risks

# WHAT ARE THE RISKS?

BELOW INVESTMENT GRADE: Lower rated or unrated securities may have a significantly greater risk of default than investment grade securities, can be more volatile, less liquid, and involve higher transaction costs. CAPITAL: Investment markets are subject to economic, regulatory, market sentiment and political risks. All investors should consider the risks that may impact their capital, before investing. The value of your investment may become worth more or less than at the time of the original investment. The Fund may experience a high volatility from time to time.

**CONCENTRATION:** Concentration of investments within securities, sectors or industries, or geographical regions may impact performance.

**CREDIT**. The value of a bond may decline, or the issuer/guarantor may fail to meet payment obligations. Typically lower-rated bonds carry a greater degree of credit risk than higher-rated bonds.

**CURRENCY:** The value of the Fund may be affected by changes in currency exchange rates. Unhedged currency risk may subject the Fund to significant volatility.

EMERGING MARKETS: Emerging markets may be subject to custodial and political risks, and volatility. Investment in foreign currency entails exchange risks. HEDGING: Any hedging strategy using derivatives may not achieve a perfect hedge.

INTEREST RATES: The value of bonds tends to decline as interest rates rise. The change in value is greater for longer term than shorter term bonds.

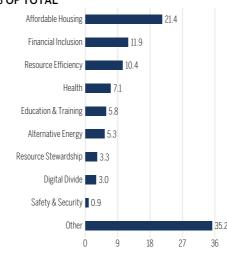
LEVERAGE: The use of leverage can provide more market exposure than the money paid or deposited when the transaction is entered into. Losses may therefore exceed the original amount invested. SUSTAINABILITY RISK: A Sustainability Risk can be defined as an environmental, social or governance event or condition that, if it occurs, could cause an actual or potential material negative impact on the value of an

investment. Before subscribing, please refer to the Fund offering documents/prospectus for further risk factors and pre-investment

documents/prospectus for further risk factors and pre-investment disclosures. For the latest NAV, please visit www.fundinfo.com.

# THEME DISTRIBUTION

### % OF TOTAL

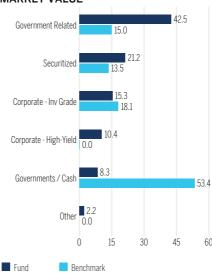


### Fund

Totals may not add up to 100% due to rounding. | Chart excludes cash and cash equivalents.

### SECTOR DISTRIBUTION

### % MARKET VALUE



Totals may not add up to 100% due to rounding.

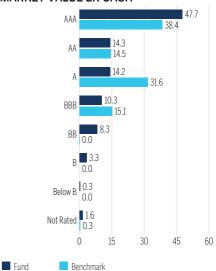
### **GEOGRAPHIC DISTRIBUTION**



Totals may not add up to 100% due to rounding. ] EE stands for Emerging Europe & ME stands for Middle East.

### QUALITY DISTRIBUTION

### % MARKET VALUE EX CASH



Totals may not add up to 100% due to rounding. | Quality ratings are based on the middle of Moody's, S&P, and Fitch (split low). | Ratings do not apply to the Fund itself. Ratings may change.

In the following countries, this material is provided by: Canada: Wellington Management Canada ULC registered in the provinces of Alberta, British Columbia. Manitoba, Nova Scotia, New Brunswick, Newfoundland and Labrador, Ontario, Prince Edward Island, Quebec and Saskatchewan in the categories of Portfolio Manager and Exempt Market Dealer. In the UK, Wellington Management International Limited (WML), a firm authorised and regulated by the Financial Conduct Authority (Ref: 208573). In EEA countries where the Fund is registered: Wellington Management Lorope GmbH which is authorised and regulated by the the Mee German Federal Financial Supervisory Authority, (Barin). Shares of the Fund may not be distributed or marketed in any way to German retail or semi-professional investors if the Fund is not admitted for distribution to these investor categories by BaFin. Hong Kong: Wellington Management Hong Kong, Limited (WM Singapore), Registration No 201415544E), regulated by the Kencer Commission. Wellington Investment Management Australia is a wholly-owned entity and subsidiary of WM Hong Kong. Singapore: Wellington Management Singapore Australia: Wellington Management Australia), for use solely by wholesale clients (as defined in the Corporations Act 2001). WMC is exemptify the financial ascrives. WMC is regulated by the SE cunder the laws applying in Australia. Japan: Wellington Management Japan Tel Ltd (WM Japan) (Registration No 199504987R) is registered as a Financial Instruments Firm with registered number: Director General of Kanto Local Finance Bureau (Kin-Sho) Number 428, a member of the Japan Investment Advisers Association, the Investment Trusts Association, Japan (TA) and the Type II Financial Instruments Firm Sasociation (TSPFA). WML WM Hong Kong, WM Japan and WM Singapore are also registered as investment Advisers with the SEC; however, they will comply with the substantive provisions of the US Investment Advisers with the SEC to only with respect to their US clients (2021) Wellington Management. All right