





# **ELEVA Leaders Small & Mid Cap Europe - Class I**

30/12/2022 Monthly report

# Investment objective and approach

- Aiming to achieve superior long-term risk adjusted
- Investing primarily in small and mid-cap European companies which aim to deliver profitable growth over the long term.
- Conviction investing using bottom-up stock picking with high active weight
- Dynamic and pragmatic approach with a growth bias
- · Using a macroeconomic overlay to support sector
- Recommended investment horizon : ≥ 5 years

#### **Key figures**

Net Asset Value 1 566.27 € Total Fund Assets 307 843 497 €

### Risk and return profile

LOWER RISK HIGHER RISK						
1	2	3	4	5		7
Potentially lower reward Potentially higher reward						

#### **Fund characteristics**

Managers: Diane Bruno, Ingrid Pfyffer-Edelfelt,

Ouentin Hoareau

Legal structure: Luxembourg SICAV - UCITS

Fund launch date: 18/12/2018 Share class launch date: 18/12/2018

ISIN Code: LU1920216006 **Bloomberg Ticker: ELSMIEA LX** Classification: European Equity

Benchmark: STOXX Europe Small 200 Index

Net Return - SCXR Reference currency: EUR **Distribution policy:** Accumulation Valuation frequency: Daily

#### **Administrative information**

Custodian: HSBC Continental Europe, Luxembourg Fund admin: HSBC Continental Europe, Luxembourg **Management company: ELEVA Capital SAS** Subscription / redemption cutoff: 12:00 CET Subscription / redemption settlement: T+2

#### Fees

Subscription fees: Up to 3% Redemption fees: 0% Management fees: 0.9%

Performance fees: 15% of the outperformance to the SCXR with a relative HWM over 5 rolling years

#### **Contact**

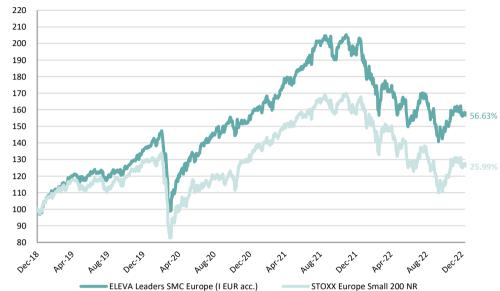
Axel Plichon, Head of Business Development axel.plichon@elevacapital.com

This document should be read in conjunction with the prospectus and relevant KIIDs which are available on our website www.elevacapital.com.

Past performance is no guarantee of future results. The UCITS Fund does not benefit from any guarantee or protection, so the initial invested capital may not be fully repaid.

#### **Performance**





#### Calendar year performance\* Cumulative performance Fund 2018 -0.25% -0.26% 1 month -2.08% -2.01% 2019 37.02% 29.09% 3 months 8.76% 11.87% 2020 16.45% 4.78% 6 months 2.04% 0.73% 2021 27.61% 22.85% 9 months -10.17% -15.11% 2022 -22.89% -23.99% -22.89% -23.99% 1 vear 2 years -1.59% -6.62% 14.60% -2.15% 3 years Since inception 56.63% 25.99%

(\*) Class I (EUR) acc: Share class launch 18/12/2018 - Past performance is not a reliable indicator of future results.

#### **Monthly Comment**

2022 ended on a gloomy note: the Stoxx Europe Small 200 Net Return lost 2% in December (vs -3.4% for the Stoxx Europe 600 NR). China's reopening continues despite a worrying rise in Covid infections. Solid data from the US economy seems to point to higher rates for longer, while core inflation in Europe continues to be elevated, which also argues for a continuation of the rate hike trajectory.

ELEVA Leaders Small Mid Cap Europe declined over the month in line with its index: while stocks sensitive to the recent drop in gas prices (Verallia, Elis) or positively correlated to rates (Rilba) regained ground, the best performers of the last two months were sold by the market (ASML, Watches of Switzerland).

Along these lines, the markets have had a difficult time in 2022 digesting the paradigm shift in monetary policy, an uncertain geopolitical context, and an unresolved health situation in China. However, companies continue to surprise with their ability to adapt and are expected to report historic results in 2022!

2022 has therefore created numerous opportunities in the small and mid-cap universe: ELEVA Leaders Small Mid Cap Europe is positioned in 57 companies that we believe will be able to seize the challenges and opportunities of the new year. As the Eleva Capital Index has recovered, ELEVA Leaders Small Mid Cap Europe holds nearly 50% cyclical growth companies.

Since inception, ELEVA Leaders Small & Mid Cap Europe is up 56.63%, vs an index up 25.99%, an outperformance of 3,064 basis points.

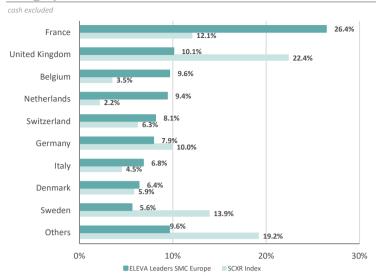
# **ELEVA Leaders Small & Mid Cap Europe - Class I**

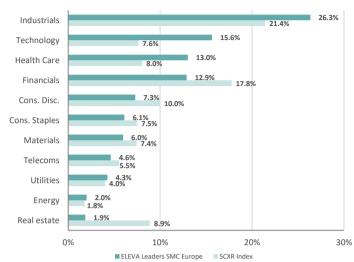
# Portfolio analysis

# Geographic breakdown

# Sector breakdown

ash excluded





# **Market capitalisation**

# **Risk Indicators**



	Fund	Benchmark
Active Weight	89.69%	
Volatility (3 years)	19.30%	22.52%
Beta (3 years)	0.78	
Tracking Error (3 years)	9.22%	
Sharpe ratio (3 years)	0.26	-0.02
Sortino Ratio (3 years)	0.32	-0.02
Information Ratio (3 years)	0.58	
'	'	

# **Top 5 Holdings**

Company	Sector	Country	Weight	ESG Score*
SPIE SA	Industrials	France	3.55%	70
QIAGEN N.V.	Health Care	Netherlands	3.39%	58
EDENRED	Technology	France	2.85%	65
D'IETEREN SA/NV	Cons. Disc.	Belgium	2.74%	54
ELIS SA	Industrials	France	2.65%	70

<sup>\*</sup> ELEVA proprietary score from 0 to 100

# **Top 3 contributors**

# Top 3 detractors

Company	Absolute Contribution	Company	Absolute Contribution
AIB GROUP PLC	29 bps	WATCHES OF SWITZERLAND GROUP	-33 bps
ELIS SA	25 bps	GAZTRANSPORT ET TECHNIGA SA	-21 bps
VERALLIA	20 bps	CARL ZEISS MEDITEC AG - BR	-20 bps
		•	

#### Additional data

Share class	Launch date	ISIN	Bloomberg Ticker	Distribution policy	NAV
I (CHF) acc. Hdg	17/01/2020	LU1920216345	ESMEIHC LX	Accumulation	1112.45
I (USD) acc. Hdg	03/02/2020	LU1920216188	ESMEIHU LX	Accumulation	1190.44

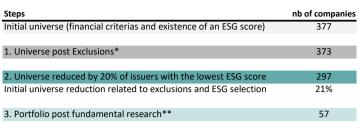


# **ELEVA Leaders Small & Mid Cap Europe - Class I**

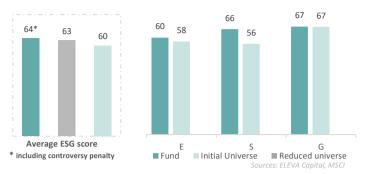
#### **ESG** data

# **Investment process**

# Average scores of the three pillars with their initial universe



- \* Tobacco / Nuclear weapons / Controversial weapons / Violation of the UN Global Compact / Coal (threshold defined by ELEVA's coal policy)
- \*\* Fundamental analysis, ESG analysis (ELEVA Capital methodology) & valuation



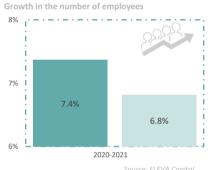
#### The three best ESG ratings of the sub-fund

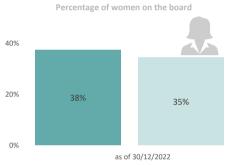
# The three worst ESG ratings of the sub-fund

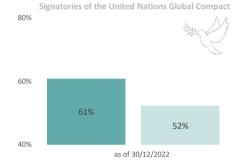
Name	Sector	Country	ESG Score
ASML HOLDING NV	Technology	Netherlands	84
TECAN GROUP AG-REG	Health Care	Switzerland	79
ARCADIS NV	Industrials	Netherlands	77

Name	Sector	Country	ESG Score
COMPUGROUP MEDICAL SE & CO K	Health Care	Germany	53
SCHOELLER-BLECKMANN OILFIELD	Energy	Austria	54
D'IETEREN SA/NV	Cons. Disc.	Belgium	54

# **ESG Performances**



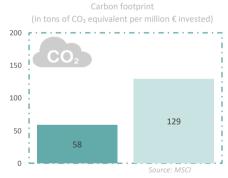


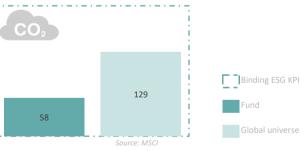




200







#### Coverage rate of ESG indicators

	Growth in the number of employees	% women on the board	% Signatories of the United Nations Global Compact	Carbon intensity	Scope 1 et 2 CO2 emissions
Fund	99%	100%	99%	97%	97%
Initial universe	95%	98%	97%	99%	99%

#### Legal disclaimer

This document is distributed for information purposes only and is primarily intended for subscribers of the UCI(s) presented. This is by no means a marketing document, and can not be equated with a recommendation or investment advice. This document may not be copied, distributed or communicated, directly or indirectly, to another person without the express consent of Eleva Capital. The sources used to carry out this reporting are considered reliable, however Eleva Capital declines all responsibility for any omission, error or inaccuracy. Eleva Capital accepts no responsibility for any direct or indirect losses caused by the use of the information provided in this document. The information presented in this document is simplified, for more information please refer to the KIID and the prospectus of the relevant UCI available on our website (www.elevacapital.com). The figures quoted relate to past years and past performance is not a reliable indicator of future performance. The STOXX Europe Small 200 Index is the intellectual property (including registered trademarks) of STOXX Limited, Zurich, Switzerland ("STOXX"), Deutsche Börse Group or their licensors, which is used under license. The ELEVA Leaders Small & Mid Cap Europe fund is neither sponsored nor promoted, distributed or in any other manner supported by STOXX, Deutsche Börse Group or their licensors, research partners or data providers and STOXX, Deutsche Börse Group and their licensors, research partners or data providers do not give any warranty, and exclude any liability (whether in negligence or otherwise) with respect thereto generally or specifically in relation to any errors, omissions or interruptions in the STOXX Europe Small 200 Index or its data. The I share classes are not registered for marketing in Belgium and are offered under the private placement regime. The representative and paying agent in Switzerland is Société Générale, Paris, Zurich branch, Talacker 50, PO Box 5070, 8021 Zurich, Switzerland. The prospectus, the key investor information (KIID), the articles, and the annual and semi-annual reports are available free of charge from the representative in Switzerland

