**FACTSHEET** 

Marketing Communication

30/04/2024

### **DIVERSIFIED**

### **Objective and Investment Policy**

The Sub-Fund is a financial product that promotes ESG characteristics pursuant to Article 8 of the Disclosure Regulation.

The Sub-Fund seeks to increase the value of your investment over the recommended holding period. More precisely, the sustainable investment objective of the fund is to invest in economic activities that contribute to a Sustainable Future, addressing some of the global challenges in order to achieve sustainable growth.

Investments: The Sub-Fund invests mainly in a broad range of securities from around the world and which contribute to a sustainable future, as measured according to the environmental, social and governance challenges indicators. This may include (i) euro denominated investment grade bonds, across the full range of maturities, issued by governments of OECD countries or supranational entities and or corporate entities. At least 10% of the sub-fund's assets are invested in green, social and sustainable bonds, aiming to finance energy transition and social progress and that meet the criteria and guidelines of the Green Bond, Social Bonds and Sustianble Bonds Principles as published by the ICMA; (ii) inflation linked bonds; (iii) up to 10% of the sub-fund's assets in contingent convertible bonds and up to 40% of the sub-fund's assets in equities.

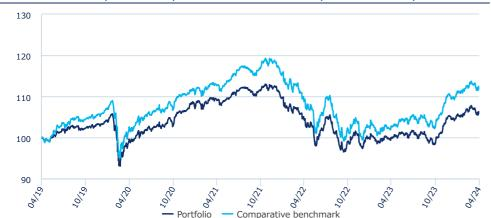
The Sub-Fund makes use of derivatives to reduce various risks, for efficient portfolio management and as a way to gain exposure (long or short) to various assets, markets or other investment opportunities (including derivatives which focus on equities).

Benchmark: The Sub-Fund is actively managed and uses the MSCI Daily Net Total Return World Euro Index (30%) Bloomberg EuroAgg Total Return Index Value Unhedged EUR Index (70%) Index a posteriori as an indicator for assessing the Sub-Fund's performance and, as regards the performance fee, as a benchmark used by relevant share classes, for calculating the performance fees. There are no constraints relative to any such Benchmark restraining portfolio construction.

Management Process: The Sub-Fund integrates Sustainability Factors in its investment process as outlined in more detail in section "Sustainable Investing" of the Prospectus. The sustainable investment objective is achieved by investing in companies and issuers, on both global equity and fixed income markets, which contribute to creating a positive long-term environmental or social contribution to a Sustainable Future. The selection of the securities results from a traditional financial analysis coupled with an extra-financial analysis aiming to assess the actual contribution and commitment to a sustainable future. The Sub-Fund applies supplemental and specific exclusion criteria on companies and public issuers on the basis of controversial activities and controversial behaviour. The Sub-Fund's investable universe (as represented by the Benchmark) is reduced by a minimum of 20% due to exclusion of securities with a lower ESG rating.

# Returns (Source: Fund Admin) - Past performance does not predict future returns

### Performance evolution (rebased to 100) from 30/04/2019 to 30/04/2024\* (Source: Fund Admin)



### Cumulative Returns \* (Source: Fund Admin)

Since	<b>YTD</b> 29/12/2023	1 month 28/03/2024	3 months 31/01/2024	1 year 28/04/2023	3 years 30/04/2021	<b>5 years</b> 30/04/2019	<b>Since</b> 18/04/2019
Portfolio	0.66%	-1.82%	0.37%	5.84%	-2.93%	5.83%	6.13%
Comparative benchmark	1.42%	-1.70%	0.77%	8.77%	-0.76%	11.79%	12.37%
Comparative Spread	-0.76%	-0.12%	-0.40%	-2.93%	-2.17%	-5.95%	-6.24%

### Calendar year performance \* (Source: Fund Admin)

	2023	2022	2021	2020	2019
Portfolio	8.05%	-13.31%	4.76%	4.18%	-
Comparative benchmark	10.83%	-15.84%	6.58%	5.66%	-
Comparative Spread	-2.78%	2.52%	-1.83%	-1.48%	-

<sup>\*</sup> Source: Fund Admin. The above results pertain to full 12-month period per calendar year. All performances are calculated net income reinvested and net of all charges taken by the Sub-Fund and expressed with the round-off superior. The value of investments may vary upwards or downwards according to market conditions.

## Key Information (Source: Amundi)

Net Asset Value (NAV): 1,061.28 ( EUR )

NAV and AUM as of: 30/04/2024

Assets Under Management (AUM): 970.09 (million EUR)

ISIN code: **LU1941682178** 

Benchmark : **None**Morningstar Overall Rating © : **4** 

Morningstar Category © :

**EUR CAUTIOUS ALLOCATION - GLOBAL** 

Number of funds in the category: 2229

Rating date : 31/03/2024

Share-class inception date: 18/04/2019

Risk Indicator (Source: Fund Admin)



Lower Risk

Higher Risk

1 The risk indicator assumes you keep the product for 4 ars.

The summary risk indicator is a guide to the level of risk of this product compared to other products. It shows how likely it is that the product will less manay because of We have classified this product as 3 out of 7, which is medium-low risk class. This rates the potential losses from future performance at a medium-low level, and poor market conditions are unlikely impact our capacity to pay you. Additional risks: Market liquidity risk could amplify the variation of product performances. This product does not include any protection from future market performance so you could lose some or all of your investment. Beside the risks included in the risk indicator, other risks may affect the Sub-Fund's performance. Please refer to the Amundi Funds prospectus.















Enrico Bovalini
Head of Balanced Strategies



Amélie Derambure
Co-portfolio Manager

## Portfolio Breakdown (Source: Amundi)

- · · · · · · · · · · · · · · · · · · ·	
Performance analytics (Source: Fund Admin)	
Maximum drawdown	-14.61%
Recovery period (days)	-
Worst month	03/2020
Lowest return	-5.50%
Best month	07/2022
Highest return	4.93%

## Risk analysis (rolling) (Source: Fund Admin)

	1 year	3 years	5 years
Portfolio volatility	5.37%	5.91%	6.19%
Sharpe ratio	0.42	-0.40	0.08

\* Volatility is a statistical indicator that measures an asset's variations around its average value. For example, market variations of +/- 1.5% per day correspond to a volatility of 25% per year.

### Top 10 Holdings (Source: Amundi)

	PORTFOLIO *
SPAIN 4.20% 01/37	2.12%
NEDERLD 0.5% 01/40	2.06%
SPAIN 1% 07/42	1.82%
IRELAND 3% 10/43	1.80%
BTPS 4% 04/35 13Y	1.67%
BTPS 3% 08/29 10Y	1.58%
MICROSOFT CORP	1.57%
SPGB IE IE 0.7% 11/33	1.34%
BTPS 2% 02/28 10Y	1.33%
AUSTRIA 2.4% 05/34	1.30%

<sup>\*</sup> The main lines in portfolio are presented except money market

The holdings listed should not be considered recommendations to buy or sell any particular security listed.

## Sub-Fund Statistics (Source: Amundi)

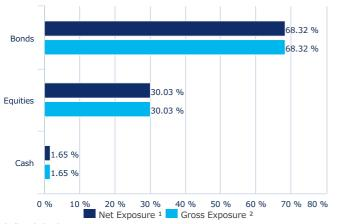
	Portfolio
Number of Lines	217
Modified Duration	3.94
Spread Duration	3.67
Average rating	Α
Yield	2.51%

Modified duration (in points) estimates a bond portfolio's percentage price change for 1% change in yield

Average Rating calculated of the three agencies: Fitch, Moody's and Standard & Poor's

© 2023 Morningstar. All Rights Reserved. The information, data, analyses and opinions ("Information") contained herein: (1) include the proprietary information of Morningstar and Morningstar's third party licensors; (2) may not be copied or redistributed except as specifically authorised; (3) do not constitute investment advice; (4) are provided solely for informational purposes; (5) are not warranted to be complete, accurate or timely; and (6) may be drawn from fund data published on various dates. Morningstar is not responsible for any trading decisions, damages or other losses related to the Information or its use. Please verify all of the Information before using it and don't make any investment decision except upon the advice of a professional financial adviser. Past performance is no guarantee of future results. The value and income derived from investments may go down as well as up.

## Asset Allocation (Source: Amundi)



<sup>&</sup>lt;sup>1</sup> Including derivatives



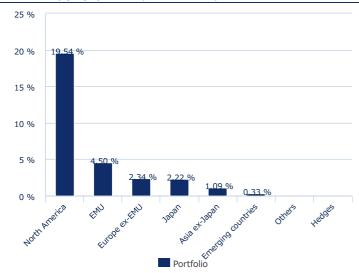
<sup>&</sup>lt;sup>2</sup> Excluding derivatives



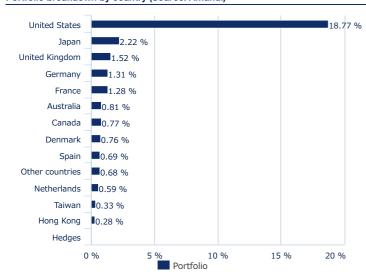
# Portfolio breakdown - Equities analysis (Source: Amundi)



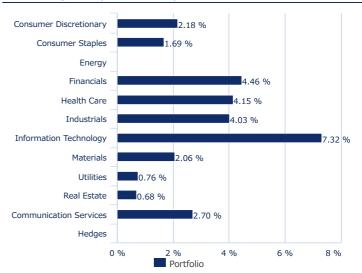




## Portfolio breakdown by country (Source: Amundi)



### Breakdown by sector (Source: Amundi)



Breakdown by market capitalisation (Source: Amundi)



Small Cap <= 2 Billions Euros
Mid Cap between 2 Billions and 7 Billion Euros
Large Cap > 7 Billions Euros
Amount in Reference currency of class

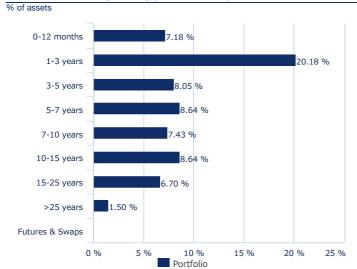




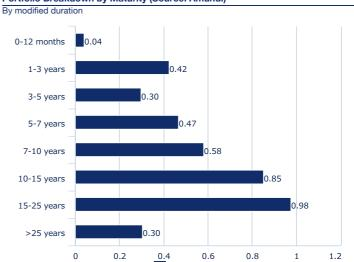
# Portfolio Breakdown - Bonds and Money Market Analysis (Source: Amundi)







### Portfolio Breakdown by Maturity (Source: Amundi)

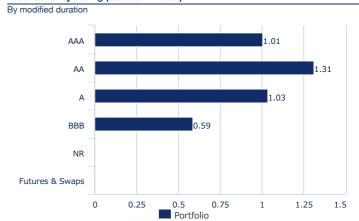


Portfolio

# Breakdown by Rating (Source: Amundi)



## Breakdown by Rating (Source: Amundi)







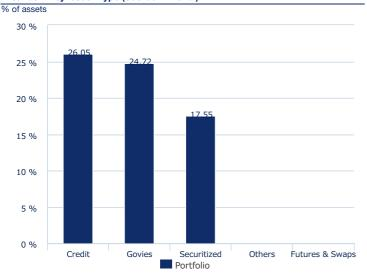
# Breakdown by Issuer Type (Source: Amundi)

FACTSHEET

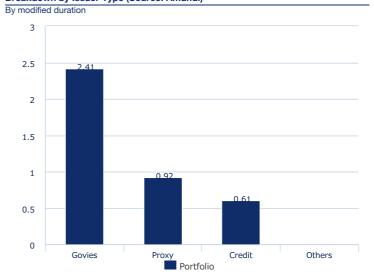
Marketing

Communication

30/04/2024

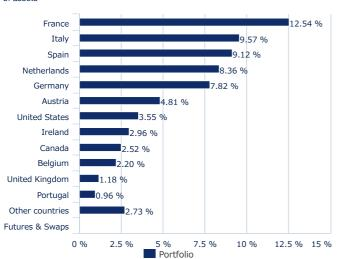


# Breakdown by Issuer Type (Source: Amundi)

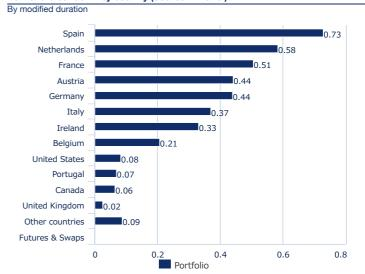


## Portfolio breakdown by country (Source: Amundi)





## Portfolio breakdown by country (Source: Amundi)

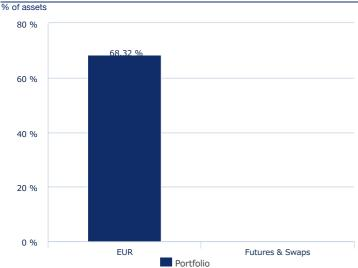




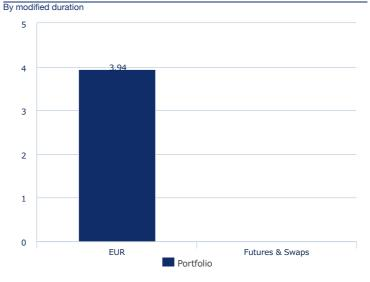
# DIVERSIFIED

# Marketing Communicatio 30/04/2024





# Currency Breakdown (Source: Amundi)









# Information (Source: Amundi)

Fund structure	SICAV	
Applicable law	under Luxembourg law	
Management Company	Amundi Luxembourg SA	
Fund manager	Amundi Austria GmbH	
Custodian	CACEIS Bank, Luxembourg Branch	
Share-class inception date	18/04/2019	
Share-class reference currency	EUR	
Type of shares	Accumulation	
ISIN code	LU1941682178	
Bloomberg code	AFMASIE LX	
Minimum first subscription / subsequent	5,000,000 Euros / 1 thousandth(s) of (a) share(s)	
requency of NAV calculation	Daily	
Dealing times	Orders received each day D day before 2pm CET	
Entry charge (maximum)	0.00%	
Performance fees	Yes	
Maximum performance fees rate (% per year)	20.00%	
Exit charge (maximum)	0.00%	
Management fees and other administrative or operating costs	0.61%	
Fransaction costs	0.07%	
Conversion charge	1.00 %	
Minimum recommended investment period	4 years	
Benchmark index performance record	18/04/2019: None	
JCITS compliant	UCITS	
Current/Forward price	Forward pricing	
Redemption Date	D+3	
Subscription Value Date	D+3	
Characteristic	No	



### **DIVERSIFIED**

# Marketing Communicatio 30/04/2024

## **SRI Terminology**

### Socially Responsible Investment (SRI)

The SRI expresses sustainable development objectives in investment decisions by adding Environmental, Social and Governance (ESG) criteria in addition to the traditional financial criteria.

SRI thus aims to balance economic performance and social and environmental impact by financing companies and public entities which contribute to sustainable development whatever their business sector. By influencing the governance and behaviour of stakeholders, SRI promotes a responsible economy.

### **ESG** criteria

The criteria are extra-financial criteria used to assess the Environmental, Social and Governance practices of companies, states or local authorities:

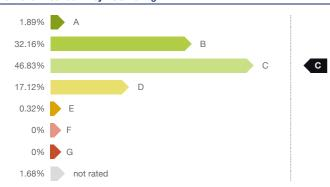
- "E" for Environment (energy and gas consumption levels, water and waste management, etc.).
- "S" for Social/Society (respect for human rights, health and safety in the workplace, etc.).
- "G" for Governance (independence of board of directors, respect for shareholders' rights, etc.)

# AVERAGE ESG RATING (source : Amundi)

Environmental, social and governance rating

**ESG Reference Universe (Benchmark):** The Fund is actively managed and there are no constraints relative to its ESG Reference Universe restraining portfolio construction. In order to assess the Fund alignment with its ESG commitment, it is compared to its representative investment universe. The investment universe is defined as 70% BLOOMBERG EURO AGGREGATE (E) + 30% MSCI WORLD (MANAGEMENT).

### Portfolio Breakdown by ESG Rating<sup>1</sup>



### **ESG Scores and Ratings**

	Portfolio	Benchmark
E Score	0.96	0.51
S Score	1.09	0.86
G Score	0.96	0.78
ESG Score	1.11	0.72
ESG Rating	С	С

### Coverage of ESG analysis (Source: Amundi)

Number of issuers in the portfolio 166
% of the portfolio with an ESG rating² 100%

Source Morningstar ©

### **ISR Label**



# Sustainability Level (source : Morningstar)











analysis provided by Sustainalytics used in the calculation of Morningstar's sustainability score.

© 2024 Morningstar. All rights reserved. The information contained here: (1) is owned by Morningstar and / or its content providers; (2) may not be reproduced or redistributed; and (3) are not guaranteed to be accurate, complete or timely. Neither Morningstar nor its content providers are responsible for any damages or losses arising from the use of this information. Past performance is no guarantee of future results. For more information on the Morningstar Rating, please see their website www.morningstar.com.

Sustainability Score - based on corporate ESG risk

Rating date : 31/03/2024

The decision of the investor to invest in the promoted fund should take into account all the characteristics or objectives of the fund.



The sustainability level is a rating produced by Morningstar that aims to independently measure the level of responsibility of a fund based on the values in the portfolio. The rating ranges from very low (1 Globe) to very high (5 Globes).

<sup>&</sup>lt;sup>1</sup> Outstanding securities in terms of ESG criteria excluding cash assets.



## Focus on Environmental, Social and Governance key performance indicators



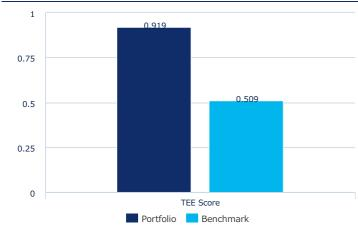
In addition to the overall ESG assessment of the portfolio and the E, S and G dimensions, the manager uses impact indicators to assess the ESG quality of his portfolio. Four representative indicators of Environment, Social, Human Rights and Governance have been identified. The manager's minimum objective is to deliver a quality score higher than that of the index on at least four of the indicators.

For these 4 indicators, the total for the portfolio/investment universe is equal to the companies' average for these indicators adjusted for their weight in the portfolio/investment universe.

\*In accordance with French SRI certification (Label ISR) rules, it is nonetheless possible that this target may occasionally not be achieved.

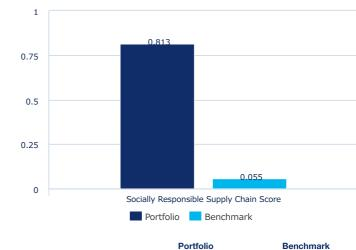
**ESG Reference Universe (Benchmark):** The Fund is actively managed and there are no constraints relative to its ESG Reference Universe restraining portfolio construction. In order to assess the Fund alignment with its ESG commitment, it is compared to its representative investment universe. The investment universe is defined as 70% BLOOMBERG EURO AGGREGATE (E) + 30% MSCI WORLD (MANAGEMENT).

# Environment - Energy and Ecology Transition<sup>1</sup>





# Social - Socially Responsible Supply Chain<sup>2</sup>

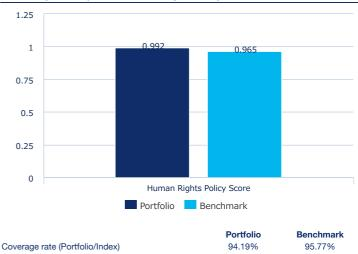


Portfolio Benchmark
Coverage rate 100% 96.12%

## Governance - Corporate ESG Strategy<sup>3</sup>



# Human Rights Compliance - Human Rights Policy<sup>4</sup>



## Sources and definitions











<sup>&</sup>lt;sup>1</sup> The criteria refers to a combined assessment of the emissions and energy use or the company's direct impact (consumption of natural resources, greenhouse gas emissions) together with the use of renewable energy. Source: Amundi

<sup>&</sup>lt;sup>2</sup> The criteria assesses the interests of the company's stakeholders and the responsible behaviour to suppliers. Source: Amundi

<sup>&</sup>lt;sup>3</sup> The criteria assesses the level of integration in terms of environmental, social and governance factors into the company's strategy and the operating procedures of its management bodies. Source: Amundi

<sup>&</sup>lt;sup>4</sup> Percentage of companies with policies that exclude forced or obligatory child labor or that guarantee freedom of association, applied universally regardless of local laws. Source: Refinitiv.





This material is solely for the attention of institutional, professional, qualified or sophisticated investors and distributors. It is not to be distributed to the general public, private customers or retail investors in any jurisdiction whatsoever nor to "US Persons". Moreover, any such investor should be, in the European Union, a "Professional" investor as defined in Directive 2004/39/EC dated 21 April 2004 on Markets In Financial Instruments ("MiFID") or as the case may be in each local regulations and, as far as the offering in Switzerland is concerned, a "Qualified Investor" within the meaning of the provisions of the Swiss Collective Investment Schemes Act of 23 June 2006 (CISA), and its implementing Ordinance of 22 November 2006 (CISO) and the FINMA's 2013/9 on distribution within the meaning of the legislation on Collective Investment. In no event may this material be distributed in the European Union to non "Professional" investors as defined in the MIFID or in each local regulation, or in Switzerland to investors who do not comply with the definition of "qualified investors" as defined in the applicable legislation and regulation.

### Important information

Issued by Amundi Asset Management SAS. AMUNDI FUNDS (the "Fund") is a Luxembourg registered umbrella fund organised under the laws of the Grand Duchy of Luxembourg and is regulated by the Commission de Surveillance du Secteur Financier ("CSSF"), number of registration B68.806.
This is a marketing communication. Please refer to the prospectus / information document and to the KIID before making any final investment decisions

This material is for information purposes only, is not a recommendation, financial analysis or advice, and does not constitute a solicitation, invitation or offer to purchase or sell the Fund in any jurisdiction where such offer, solicitation or invitation would be unlawful.

This information is not for distribution and does not constitute an offer to sell or the solicitation of any offer to buy any securities or services in the United States or in any of its territories or possessions subject to its jurisdiction to or for the benefit of any U.S. Person (as defined in the prospectus of the Fund). The Fund have not been registered in the United States under the Investment Company Act of 1940 and units of the Funds are not registered in the United States under the Securities Act of 1933. Accordingly, this material is for distribution or to be used solely in jurisdictions where it is permitted and to persons who may receive it without breaching applicable legal or regulatory requirements, or that would require the registration of Amundi or its affiliates in these countries

Please note that the management company may de-notify arrangements made for marketing as regards units/shares of the Fund in a Member State of the EU in respect of which it has made a notification.

Investment involves risk. The decision of an investor to invest in the Funds should take into account all the characteristics or objectives of the Funds. Past performance does not predict future results. Investment return and the principal value of an investment in the Fund may go up or down and may result in the loss of the amount originally invested. All investors should seek professional advice prior to any investment decision, in order to determine the risks associated with the investment and its suitability. It is the responsibility of investors to read the legal documents in force in particular the current prospectus of the Fund. Subscriptions in the Fund will only be accepted on the basis of their latest prospectus and/or, as applicable, the Key Investor Information Document ("KIID") available in local language in EU countries of registration. A summary of information about investors rights' and collective redress mechanisms can be found in English on the regulatory page at https://about.amundi.com/Metanav-Footer/Footer/Quick-Links/Legal-documentation.

Information on sustainability-related aspects can be found at https://about.amundi.com/Metanav-Footer/Footer/Quick-Links/Legal-documentation.

The information in this document is as at the date shown at the top of the document, except where otherwise stated.

© 2024 Morningstar. All Rights Reserved. The information contained herein: (1) is proprietary to Morningstar and/or its content providers; (2) may not be copied or distributed; (3) are not warranted to be accurate, complete or timely. Neither Morningstar nor its content providers are responsible for any damages or losses arising from any use of this Information.

Austria: The prospectus of the Fund, along with the Key Investor Information Document (as applicable) available in German, the current annual and semi-annual report, can be obtained, free of charge, at Amundi Luxembourg S.A., 5 Allée Scheffer, L-2520 Luxembourg or at www.amundi.at.

Bulgaria: The prospectus of the Fund, along with the Key Investor Information Document (as applicable), the current annual and semi-annual report, can be obtained, free of charge, at Amundi Luxembourg S.A., 5 Allée Scheffer, L-2520 Luxembourg or at www.amundi.bg

Belgium: The prospectus of the Fund, along with the Key Investor Information Document (as applicable), the current annual and semi-annual report, can be obtained, free of charge, at Amundi Luxembourg S.A., 5 Allée Scheffer, L-2520 Luxembourg or at www.amundi.be

Czech Republic:The prospectus of the Fund, along with the Key Investor Information Document (as applicable), the current annual and semi-annual report, can be obtained, free of charge, at Amundi Luxembourg S.A., 5 Allée Scheffer, L-2520 Luxembourg or at www.amundi.cz

Cyprus: The prospectus of the Fund, along with the Key Investor Information Document (where applicable), the current annual and semi-annual report, can be obtained, free of charge, at Amundi Luxembourg S.A., 5 Allée Scheffer, L-2520 Luxembourg or at www.amundi.com.cy

Denmark: The prospectus of the Fund, along with the Key Investor Information Document (as applicable), the current annual and semi-annual report, can be obtained, free of charge, at Amundi Luxembourg S.A., 5 Allée Scheffer, L-2520 Luxembourg or at www.amundi.dk

Finland: The prospectus of the Fund, along with the Key Investor Information Document (as applicable), the current annual and semi-annual report, can be obtained, free of charge, at Amundi Luxembourg S.A., 5 Allée Scheffer, L-2520 Luxembourg or at www.amundi.fi

France: The prospectus of the Fund, along with the Key Investor Information Document (as applicable), the current annual and semi-annual report, can be obtained, free of charge, at Amundi Luxembourg S.A., 5 Allée Scheffer, L-2520 Luxembourg or at www.amundi.fr or, for Luxembourg funds, at www.amundi.lu or at the centralising correspondence for Amundi Funds and Amundi Index Solutions: CACEIS Bank, 89-91, rue Gabriel Péri, 92120 Montrouge, France / or for First Eagle Amundi: Société Générale Bank & Trust, 9, Boulevard Haussmann, 75009 Paris, France.

Germany: The prospectus of the Fund, along with the Key Investor Information Document (as applicable), the current annual and semi-annual report, can be obtained, free of charge, at Amundi Luxembourg S.A., 5 Allée Scheffer, L-2520 Luxembourg or at www.amundi.lu and at www.amundi.de

Greece: The prospectus of the Fund, along with the Key Investor Information Document (as applicable), the current annual and semi-annual report, can be obtained, free of charge, at Amundi Luxembourg S.A., 5 Allée Scheffer, L-2520 Luxembourg or at www.amundi.gr Hong Kong: The prospectus of the Fund, along with the Key Facts Statement, the current annual and semi-annual report, can be obtained, free of charge, at Amundi Hong Kong Limited, 9th

Floor One Pacific Place, 88 Queensway, Hong Kong or at www.amundi.com.hk

Hungary: The prospectus of the Fund, along with the Key Investor Information Document (as applicable), the current annual and semi-annual report, can be obtained, free of charge, at Amundi Luxembourg S.A., 5 Allée Scheffer, L-2520 Luxembourg or at www.amundi.hu

Ireland: The prospectus of the Fund, along with the Key Investor Information Document (as applicable), the current annual and semi-annual report, can be obtained, free of charge, at Amundi Luxembourg S.A., 5 Allée Scheffer, L-2520 Luxembourg or at www.amundi.ie Italy: The prospectus of the Fund, along with the Key Investor Information Document, the current annual and semi-annual report, can be obtained, free of charge, at Amundi Luxembourg S.A.,

5 Allée Scheffer, L-2520 Luxembourg or at www.amundi.lu and at www.amundi.it

Japan: The prospectus of the Fund, along with the Fact Statement, the current annual and semi-annual report can be obtained, free of charge, from the approved distributors of the funds or, together with and all applicable regulatory information, at www.amundi.co.jp Liechtenstein: The prospectus of the Fund, along with the Key Investor Information Document (as applicable), the current annual and semi-annual report, can be obtained, free of charge, at

Amundi Luxembourg S.A., 5 Allée Scheffer, L-2520 Luxembourg or at www.amundi.lu Luxembourg: The prospectus of the Fund, along with the Key Investor Information Document (as applicable), the current annual and semi-annual report, can be obtained, free of charge, at

Amundi Luxembourg S.A., 5 Allée Scheffer, L-2520 Luxembourg or at www.amundi.lu Macau: The prospectus of the Fund, along with the Key Facts Statement, the current annual and semi-annual report, can be obtained, free of charge, at Amundi Hong Kong Limited, 9th Floor

One Pacific Place, 88 Queensway, Hong Kong or at www.amundi.com.hk Netherlands: The prospectus of the Fund, along with the Key Investor Information Document (as applicable), the current annual and semi-annual report, can be obtained, free of charge, at

Amundi Luxembourg S.A., 5 Allée Scheffer, L-2520 Luxembourg or at www.amundi.nl Norway: The prospectus of the Fund, along with the Key Investor Information Document (as applicable), the current annual and semi-annual report, can be obtained, free of charge, at Amundi Luxembourg S.A., 5 Allée Scheffer, L-2520 Luxembourg or at www.amundi.no

Portugal: Any investment in the Fund or their respective sub-funds must be made through an authorised distributor registered with the Portuguese Securities Market Commission (Comissão de Mercado de Valores Mobiliários or CMVM). The latest copy of the prospectus of the Fund, along with the Key Investor Information Document (as applicable), the current annual and semiannual report, can be obtained, free of charge, at Amundi Luxembourg S.A., 5 Allée Scheffer, L-2520 Luxembourg or at www.amundi.pt

Romania: The prospectus of the Fund, along with the Key Investor Information Document (as applicable), the current annual and semi-annual report, can be obtained, free of charge, at Amundi Luxembourg S.A., 5 Allée Scheffer, L-2520 Luxembourg or at www.amundi.ro

Singapore: The prospectus of the Fund, along with the Product Highlight Sheet, the current annual and semi-annual report, can be obtained, free of charge, at Amundi Luxembourg S.A., 5 Allée Scheffer, L-2520 Luxembourg or at www.amundi.com.sg





## Important information



Slovakia: The prospectus of the Fund, along with the Key Investor Information Document (as applicable), the current annual and semi-annual report, can be obtained, free of charge, at Amundi Luxembourg S.A., 5 Allée Scheffer, L-2520 Luxembourg or at www.amundi.sk

Slovenia: The prospectus of the Fund, along with the Key Investor Information Document (as applicable), the current annual and semi-annual report, can be obtained, free of charge, at Amundi Luxembourg S.A., 5 Allée Scheffer, L-2520 Luxembourg or at www.amundi.si

South Korea: The prospectus of the Fund, along with the Key Facts Statement, the current annual and semi-annual report, can be obtained, free of charge, at Amundi Hong Kong Limited, 9th Floor One Pacific Place, 88 Queensway, Hong Kong or at www.amundi.com.hk

Spain: Any investment in the Funds or their respective sub-funds must be made through a registered Spanish distributor. Amundi Iberia SGIIC SAU is the main distributor for the Funds in Spain, registered with number 31 in the CNMV's SGIIC registry, with address at P° de la Castellana 1, Madrid 28046. A list of all Spanish distributors may be obtained from the CNMV at www.cnmv.es. The latest copy of the prospectus of the Fund, the Key Investor Information Document (as applicable) available in Spanish and the other legal documentation can be obtained, free of charge, at the registered office of the management company or at www.amundi.es

Sweden: The prospectus of the Fund, along with the Key Investor Information Document (as applicable), the current annual and semi-annual report, can be obtained, free of charge, at Amundi Luxembourg S.A., 5 Allée Scheffer, L-2520 Luxembourg or at www.amundi.se

Switzerland: The Representative and Paying Agent for Funds registered for public offer in Switzerland are, in respect of Amundi Funds and First Eagle Amundi: Representative - CACEIS (Switzerland) SA and Paying Agent - CACEIS Bank, Nyon Branch both at 35 Route de Signy, Case postale 2259, CH-1260 Nyon; KBI Institutional Fund ICAV: Representative - ACOLIN Fund Services AG, Affolternstrasse 56, CH-8050 Zurich and Paying Agent - NPB Neue Privat Bank AG, Limmatquai 1, CH-8001 Zurich. Free copies of the prospectus, key investor information documents (as applicable), annual and semi-annual reports, management regulations and other information are available at the representative's address shown above.

Taiwan: The Chinese translation of the prospectus of the Fund, along with the Investor Brochure and the current annual and semi-annual report, can be obtained, free of charge, at www.amundi.com.tw

United Kingdom: The AMUNDI FUNDS MULTI-ASSET SUSTAINABLE FUTURE (the "Sub-Fund") is a sub-fund of the Fund and has been recognised for public marketing in the United Kingdom by the Financial Conduct Authority (the "FCA"). A distributor or platform may obtain the latest Fund prospectus, the KIID (as applicable), the articles of incorporation as well as the annual and semi-annual reports free of charge from the facilities agent (Amundi (UK) Limited, 77 Coleman Street, London, EC2R 5BJ, United Kingdom) and at www.amundi.lu. The latest available prospectus, including the Sub-Fund's risk factors, as well as the KIID, as applicable, should be consulted before considering any investment in the Fund. Amundi (UK) Limited is authorised and regulated by the FCA under number 114503. This may be checked at https://register.fca.org.uk/ and details about the extent of regulation by the FCA are available on request. Amundi (UK) Limited does not have the permissions to sell to retail investors. Any retail investor shall invest through a duly appointed distributor or platform and obtain the above-detailed Fund and Sub-Fund information from such distributor or platform. UK investors will not have any protection under the UK Financial Services Compensation Scheme. There will be no right to cancel an agreement to purchase Fund units under section 15 of the FCA's Conduct of Business Sourcebook.

In Chile and Peru, this document is approved for use by Administradora de Fondos de Pensiones/Pension Fund Administrators and other institutional investors.

In Mexico, this document is approved for use with institutional investors. It may not be distributed to third parties or to the public

US and US-Offshore (permitted jurisdictions): Amundi Distributor US, Inc., 60 State Street, Boston, MA 02109 a U.S.-registered broker-dealer, provides marketing services in connection with the distribution of products managed by Amundi Asset Management or its affiliates. Amundi Distributor US, Inc. markets these products to financial intermediaries, both within and outside of the U.S. (in jurisdictions where permitted to do so), who in turn offer such products for sale to persons who are not United States persons. Amundi Distributor US, Inc. engages with financial intermediaries only and does not engage in retail business. Individuals are encouraged to seek advice from their financial, legal, tax and other appropriate advisers before making any investment or financial decisions or purchasing any financial, securities or investment-related product or service, including any product or service described in these materials. Amundi US does not provide investment advice or investment recommendations.

Please check the prospectus for Unit / Share classes suitable for Professional or Retail Clients.

