# Allianz Thematica - RT - EUR





#### **Investment Objective**

The fund invests primarily in global equity markets striving to build a diversified portfolio with a focus on theme, sector and stock selection. The fund includes environmental and social factors in its investment decisions and engages specifically with high carbon emitters in order to promote climate consciousness. The exposure to the Emerging Markets is restricted to 50 % while convertible bonds may not exceed 15 % of the fund's assets. Its investment objective is to attain capital growth over the long term.

### **Fund Manager**

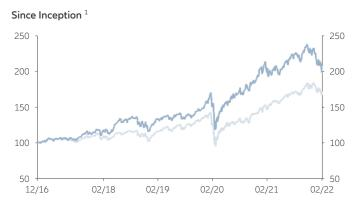




Andreas Fruschki (since 12/08/2016)

Gunnar Miller (since 12/08/2016)

#### **Performance**



# Fund (base value = 100) Benchmark (base value = 100)

## Annual Performance (%) 1

	Fund	Benchmark
12/08/2016 - 02/28/2017	5.70	5.26
02/28/2017 - 02/28/2018	11.55	3.50
02/28/2018 - 02/28/2019	13.21	6.21
02/28/2019 - 02/29/2020	12.52	7.69
02/29/2020 - 02/28/2021	32.44	17.87
02/28/2021 - 02/28/2022	4.39	16.51

#### Performance History (%) 1

	YTD	1M	3M	6M	1Y	3Y	3Y p.a.	5Y	5Y p.a.	S. Inc.	S. Inc. p.a.	2017	2018	2019	2020	2021
Fund	-10.60	-1.64	-9.04	-7.97	4.39	55.55	15.87	96.45	14.46	107.65	15.01	15.50	1.84	27.16	29.63	20.43
Benchmark	-6.21	-2.77	-3.46	-0.44	16.51	47.89	13.93	62.56	10.21	71.12	10.83	8.89	-4.85	28.93	6.65	27.54

Past performance does not predict future returns.

### **Key Information**

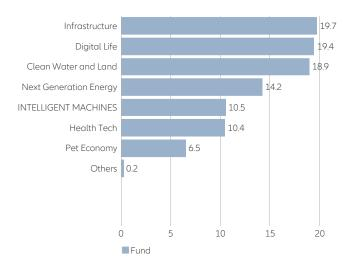
LU2009012159 / A2P LUM
ALTHRTE LX / ALLIANZGI01
MSCI AC World (ACWI) Total Return Net (in EUR)
Article 8
Allianz Global Investors GmbH
State Street Bank International GmbH - Luxembourg branch
06/28/2019
3,250.20 mn. EUR
33.61 mn. EUR
9/30/
AE, AT, BG, BN, CH, CZ, DE, ES, FI, FR, GB, GR, HK, HR, LU, MO, NL, SE, SG, SK

## Risk/ Return Ratios <sup>1</sup>

	3 Years	5 Years		
Alpha (%)	1.93	4.25		
Beta	0.79	0.89		
Coefficient of correlation	0.84	0.85		
Information ratio	0.23	0.55		
Sharpe ratio <sup>3</sup>	1.15	1.05		
Treynor ratio	20.58	16.77		
Tracking error (%)	8.25	7.67		
Volatility (%) <sup>4</sup>	14.14	14.11		
Active share (%) <sup>5</sup>		81.77		

# Portfolio Structure <sup>6</sup>

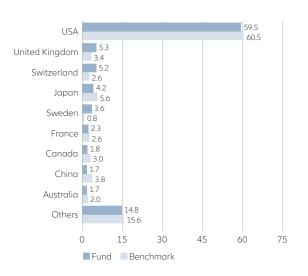
## Theme allocation (%)



ON SEMICONDUCTOR	0.97
NORSK HYDRO ASA	0.93
PERKINELMER INC	0.92
BAKER HUGHES CO	0.89
BOLIDEN AB	0.89
FIRST QUANTUM MINERALS LTD	0.88
SCHLUMBERGER LTD	0.87
MICROSOFT CORP	0.84
MERCK & CO. INC.	0.84
VEOLIA ENVIRONNEMENT	0.84
Total	8.87

Top 10 Holdings (%)

## Country/Location Breakdown (%)



## **Fee Structure**

All-in fee in % p.a. <sup>7</sup>	currently 1.18 (max. 1.60)
TER (%) <sup>8</sup>	1.23

#### **Opportunities**

- + High return potential of stocks in the long run
- + Particular potential of investments in thematic and sector ideas
- + Currency gains against investor currency possible
- + Focus on sustainable investments
- + Broad diversification across numerous securities
- + Possible extra returns through single security analysis and active management

#### **Risks**

- High volatility of stocks, losses possible. The volatility of fund unit prices may be strongly increased.
- Underperformance of investments in thematic and sector ideas possible
- Currency losses against investor currency possible
- Sustainability approach narrows the investment universe
- Limited participation in the yield potential of single securities
- Success of single security analysis and active management not guaranteed

## FOR FUND DISTRIBUTORS AND PROFESSIONAL INVESTORS ONLY

- 1) Calculated at the net asset value, excl. front-end load, distributions reinvested. Calculation according to method as defined by BVI, the German Fund Companies Association. Any front-end loads reduce the capital employed and the performance. All performance data since 08/12/2016 of Allianz Thematica RT EUR prior to the launch date, 28/06/2019 refer to another share class of the same investment fund. This does not imply that Allianz Thematica RT EUR will experience a similar performance in the future. All share classes/investment funds mentioned above are based on the same investment objectives and strategies as well as risk profiles and fee structures. Past performance is not a reliable indicator of future results.
- 2) SFDR: EU Sustainable Finance Disclosure Regulation. Information accurate at time of publishing.
- 3) The Sharpe ratio states the relationship between the return generated by the fund and the investment risk. The fund's excess return versus the risk-free market rate is compared to volatility. Negative values are not meaningful.
- Volatility measures the fluctuation range of the fund's performance over a specified period of time.
- 6) Measure of the proportion of fund assets that is invested differently from the benchmark.
- 6) This is for guidance only and not indicative of future allocation.
- 7) The all-in fee includes the expenses previously called management, administration and distribution fees. Any payment of a trail fee by the management company to a distribution partner will be effected from the all-in fee.
- 8) TER generally: Total cost (except transaction costs) charged to the fund during the last financial year. TER for funds-of-funds: The costs incurred by the fund itself (except transaction costs). Since the fund held other investment units ("target funds") in the reporting period, further costs, charges and fees may have been incurred at the level of the target fund.

#### Disclaimer

Investing involves risk. The value of an investment and the income from it may fall as well as rise and investors might not get back the full amount invested. Allianz Thematica is a sub-fund of Allianz Global Investors Fund SICAV, an open-ended investment company with variable share capital organised under the laws of Luxembourg. The value of the units/shares which belong to the Unit/Share Classes of the Sub-Fund that are not denominated in the base currency may be subject to a strongly increased volatility. The volatility of other Unit/Share Classes may be different. Past performance does not predict future returns. If the currency in which the past performance is displayed differs from the currency of the country in which the investor resides, then the investor should be aware that due to the exchange rate fluctuations the performance shown may be higher or lower if converted into the investor's local currency. This is for information only and not to be construed as a solicitation or an invitation to make an offer, to conclude a contract, or to buy or sell any securities. The products or securities described herein may not be available for sale in all jurisdictions or to certain categories of investors. This is for distribution only as permitted by applicable law and in particular not available to residents and/or nationals of the USA. The investment objectives, financial situation, knowledge, experience or specific needs of any particular person and are not guaranteed. The Management Company may decide to terminate the arrangements made for the marketing of its collective investment undertakings in accordance with applicable de-notification regulation. The views and opinions expressed herein, which are subject to change without notice, are

those of the issuer companies at the time of publication. The data used is derived from various sources, and assumed to be correct and reliable at the time of publication. The conditions of any underlying offer or contract that may have been, or will be, made or concluded, shall prevail. For a free copy of the sales prospectus, incorporation documents, daily fund prices, key investor information, latest annual and semi-annual financial reports, contact the management company Allianz Global Investors GmbH in the fund's country of domicile, Luxembourg, or the issuer at the address indicated below or regulatory allianzgi.com. Austrian investors may also contact the Austrian information agent Allianz Investmentbank AG, Hietzinger Kai 101-105, A-1130 Vienna. Please read these documents, which are solely binding, carefully before investing. This is a marketing communication issued by Allianz Global Investors GmbH, www.allianzgi.com, an investment company with limited liability, incorporated in Germany, with its registered office at Bockenheimer Landstrasse 42-44, 60323 Frankfurt/M, registered with the local court Frankfurt/M under HRB 9340, authorised by Bundesanstalt für Finanzdienstleistungsaufsicht (www.bafin.de). Allianz Global Investors GmbH has established branches in the United Kingdom, France, Italy, Spain, Luxembourg, Sweden, Belgium and the Netherlands. Contact details and information on the local regulation are available here (www.allianzgi.com/Info). The Summary of Investor Rights is available in English, French, German, Italian and Spanish at https://regulatory.allianzgi.com/en/investors-rights. The duplication, publication, or transmission of the contents, irrespective of the form, is not permitted; except for the case of explicit permission by Allianz Global Investors GmbH.