

Summary of fund objective

The Fund aims to achieve long term capital growth. The Fund seeks to achieve its objective by investing a minimum of 80% of the NAV of the Fund in equity and equity-related securities of companies, whose principal activities are in or are economically tied to a developing market. For the full objectives and investment policy please consult the current prospectus.

Key facts



Justin Leverenz Managed fund since August 2019

Share class launch 18 September 2019

Original fund launch 26 August 2019

Legal status

Luxembourg SICAV with UCITS status

Share class currency EUR

Share class type Accumulation

Fund size USD 26.14 mn

Bloomberg code INDMEZE LX

ISIN code LU2040200516

Settlement date Trade Date + 3 Days

Invesco Developing Markets Equity Fund

Z (EUR Hgd)-Acc Shares

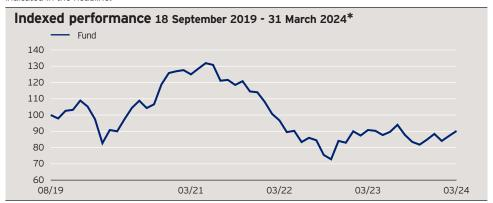
31 March 2024

This marketing communication is for Professional investors in Continental European countries as defined in the important information section, and Dubai. Investors should read the legal documents prior to investing. This document may also be used by financial intermediaries in the United States as defined in the important information section.

Investment risks

For complete information on risks, refer to the legal documents. The value of investments and any income will fluctuate (this may partly be the result of exchange rate fluctuations) and investors may not get back the full amount invested. As a large portion of the fund is invested in less developed countries, you should be prepared to accept significantly large fluctuations in the value of the fund. The fund may invest in certain securities listed in China which can involve significant regulatory constraints that may affect the liquidity and/or the investment performance of the fund. The fund invests in a limited number of holdings and is less diversified. This may result in large fluctuations in the value of the fund.

Past performance does not predict future returns. Each period starts at the end of the indicated month. The first indicated month may not represent a full month and may start only on the launch/restructuring date indicated in the headline.



Cumulative p	erformance*					
in %	YTD	YTQ	1 year	3 years	5 years	Since inception
Fund	2.04	2.04	-0.66	-27.84	-	-9.80
Calendar year	r performance*	¢				
in %		2019	2020	2021	2022	2023
Fund		-	15.52	-9.38	-27.19	6.51
Standardised	rolling 12 mor	th nerf	rmance*			

otaliaal aloca			O11611 P	,	IIGIIGG					
	03.14	03.15	03.16	03.17	03.18	03.19	03.20	03.21	03.22	03.23
in %	03.15	03.16	03.17	03.18	03.19	03.20	03.21	03.22	03.23	03.24
Fund	-	-	-	-	-	0.00	51.15	-22.64	-6.10	-0.66

The performance data shown does not take account of the commissions and costs incurred on the issue and redemption of units. Returns may increase or decrease as a result of currency fluctuations. The investment concerns the acquisition of units in an actively managed fund and not in a given underlying asset.

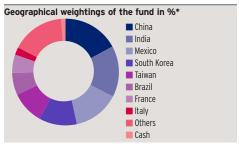
Invesco Developing Markets Equity Fund


Z (EUR Hgd)-Acc Shares

31 March 2024

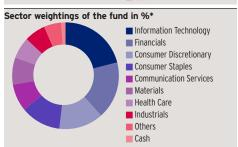
Issuers and active weights*	
Top 10 issuers	%
Taiwan Semiconductor Manufacturing Co Ltd	9.6
Samsung Electronics Co Ltd	6.7
Grupo Mexico SAB de CV	6.0
Kotak Mahindra Bank Ltd	5.4
H World Group Ltd	4.8
Tencent Holdings Ltd	4.3
HDFC Bank Ltd	4.2
Pernod Ricard SA	3.5
Tata Consultancy Services Ltd	3.3
Wal-Mart de Mexico SAB de CV	2.8

		(tota	al holdings: 76)
Top 10 overweight	+	Top 10 underweight	-
Grupo Mexico SAB de CV	5.8	Alibaba Group Holding Ltd	2.0
Kotak Mahindra Bank Ltd	5.0	Reliance Industries Ltd	1.5
H World Group Ltd	4.7	ICICI Bank Ltd	0.9
Pernod Ricard SA	3.5	Petroleo Brasileiro SA	0.9
HDFC Bank Ltd	3.5	Meituan	0.9
Tata Consultancy Services Ltd	2.7	Infosys Ltd	0.8
Wal-Mart de Mexico SAB de CV	2.5	China Construction Bank Corp	0.8
ZTO Express Cayman Inc	2.5	Hon Hai Precision Industry Co Ltd	8.0 b
Fomento Economico Mexicano SAB de	2.5	MediaTek Inc	0.7
CV		Al Rajhi Bank	0.6
Yum China Holdings Inc	2.3	S	









F	'ina	ncia	char	acter	istics*
---	------	------	------	-------	---------

Average weighted market capitalisation	EUR 135.37 bn
Median market capitalisation	EUR 19.93 bn

NAV and fees

IAAV alla lees
Current NAV EUR 9.02
12 month price high EUR 9.41 (01/08/2023)
12 month price low EUR 8.07 (26/10/2023)
Minimum investment ² EUR 1,000
Entry charge Up to 5.00%
Annual management fee

Ongoing charges ³

1.00%

0.75%

Invesco Developing Markets Equity Fund

Z (EUR Hgd)-Acc Shares

31 March 2024

Important Information

¹The Risk Indicator is subject to change and is correct based on the data available at the time of publication.

²The minimum investment amounts are: USD 1,500 / EUR 1,000 / GBP 1,000 / CHF 1,500 / SEK 10,000. Please contact us or refer to the most up to date Prospectus for details of minimum investment amounts in other currencies.

³The Ongoing Charges figure includes the annual management fee and other administrative or operating costs. It is a percentage of the value of your investment per year. This is an estimate based on actual costs over the last year. It excludes portfolio transaction costs except in the case of an entry or exit charge paid by the Fund when buying or selling shares/units in another fund.

This marketing communication is exclusively for use by Professional investors in Continental Europe and Dubai. This communication may also be used by financial intermediaries in the United States as defined below. It is not intended for and should not be distributed to the public. For the purpose of the distribution of this document, Continental Europe is defined as Austria, Belgium, Switzerland, Germany, Spain, Finland, France, Italy, Luxembourg, Netherlands, Portugal. By accepting this material, you consent to communicate with us in English, unless you inform us otherwise. Data as at 31 March 2024, unless otherwise stated.

This is marketing material and not financial advice. It is not intended as a recommendation to buy or sell any particular asset class, security or strategy. Regulatory requirements that require impartiality of investment/investment strategy recommendations are therefore not applicable nor are any prohibitions to trade before publication. Views and opinions are based on current market conditions and are subject to change. For information on our funds and the relevant risks, refer to the Key Information Documents/Key Investor Information Documents (local languages) and Prospectus (English, French, German, Spanish, Italian), and the financial reports, available from www.invesco.eu. A summary of investor rights is available in English from www.invescomanagementcompany.lu. The management company may terminate marketing arrangements. Not all share classes of this fund may be available for public sale in all jurisdictions and not all share classes are the same nor do they necessarily suit every investor. Whilst the fund manager considers ESG aspects they are not bound by any specific ESG criteria and have the flexibility to invest across the ESG spectrum from best to worst in class.

© 2024 Morningstar. All rights reserved. The information contained herein: (1) is proprietary to Morningstar and/or its content providers; (2) may not be copied or distributed; and (3) is not warranted to be accurate, complete or timely. Neither Morningstar nor its content providers are responsible for any damages or losses arising from any use of this information.

Issued by Invesco Management S.A., President Building, 37A Avenue JF Kennedy, L-1855 Luxembourg, regulated by the Commission de Surveillance du Secteur Financier, Luxembourg. **Portugal:** The issuer is authorized to provide financial services in Portugal and is regulated by the Commission de Surveillance du Secteur Financier, Luxembourg. **Switzerland:** Issued in Switzerland by Invesco Asset Management (Schweiz) AG, who act as representative for the funds distributed in Switzerland. Paying agent in Switzerland: BNP PARIBAS, Paris, Zurich Branch, Selnaustrasse 16 8002 Zürich. The Prospectus, Key Information Document, and financial reports may be obtained free of charge from the Representative. The funds are domiciled in Luxembourg. **Dubai:** Issued for Professional Clients only by Invesco Asset Management Limited, Index Tower Level 6 - Unit 616, P.O. Box 506599, Al Mustaqbal Street, DIFC, Dubai, United Arab Emirates. Regulated by the Dubai Financial Services Authority. **Additional information for financial intermediaries in the United States:** This document is intended for distribution to US financial intermediaries for informational purposes and in relation to their activities with offshore clients only. The Funds are not registered under any US securities law, and may not be offered or sold directly or indirectly in the US, its territories or possessions, nor to any US persons, citizens or residents. The Fund must not be marketed on US soil. Issued in the US by Invesco Distributors, Inc., 11 Greenway Plaza, Suite 1000, Houston, Texas 77046, USA. Invesco Distributors, Inc. is the appointed US subdistributor of the Invesco Funds SICAV. All entities are indirect, wholly owned subsidiaries of Invesco Ltd.