GAM Star European Equity R EUR Acc

Marketing Material - Data as of 30.09.2023 NAV per share EUR 14.7406



Investment objective and overview

The investment objective of the Fund is to achieve capital appreciation. The Fund seeks to achieve this objective by investing primarily in quoted equity securities (e.g. shares) issued by companies with principal offices in the EU, Iceland, Norway, Russia, Switzerland and Turkey

Opportunities

The Fund invests in a broadly diversified equity universe and seeks opportunities for returns wherever they exist

The objective is to identify the potential investments that, in the Investment manager's opinion, are attractive and could generate positive

A highly qualified and experienced management team actively manages the Fund on the basis of a fundamental valuation approach.

Risk factors

Capital at Risk: all financial investments involve an element of risk. Therefore, the value of the investment and the income from it will vary and the initial investment amount cannot be guaranteed.

Currency Risk - Non Base Currency Share Class: non-base currency share classes may or may not be hedged to the base currency of the Fund. Changes in exchange rates will have an impact on the value of shares in the Fund which are not denominated in the base currency. Where hedging strategies are employed, they may not be fully effective.

Equity: investments in equities (directly or indirectly via derivatives) may be subject to significant fluctuations in value

Fund performance

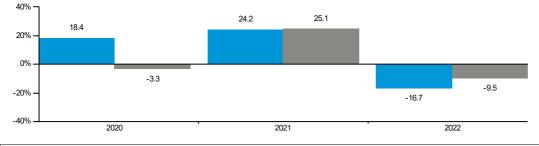
| Performance in % | | Cumulative | | | | | | | Annualised | | |
|---------------------|-------|------------------|-------|-------------|-------|-------------|-----------------|-------------|-------------|-----------------|--|
| | YTD | 1M | 3M | 1Y | 3Y | 5Y | Since launch | 3Y | 5Y | Since launch | |
| Fund | 11.42 | -2.03 | -0.82 | 22.71 | 33.40 | n.a. | 47.41 | 10.09 | n.a. | 10.31 | |
| Benchmark | 8.83 | -1.56 | -2.06 | 19.22 | 36.56 | n.a. | 26.08 | 10.96 | n.a. | 6.04 | |
| Rolling performance | | | | | | | | | | | |
| Sep - Sep (%) | | 2018 - 2019 | | 2019 - 2020 | | 2020 - 2021 | | 2021 - 2022 | 2022 - 2023 | | |
| Fund | | n.a. | | n.a. | | 34.79 | | -19.35 | 22.71 | | |
| Benchmark | | | n.a. | | n.a. | 28 | .76 | -11.04 | | 19.22 | |
| Performance - % Gro | | Fund statistics* | | | | | | | | | |





**Risk free rate is Average EUR 1 Month

Calendar year performance in %



Risk profile



Fund facts

Fund management company: GAM Fund Management Limited Investment management company: GAM

International Management Limited

Fund managed by: Niall Gallagher, Christopher

Sellers, Chris Legg
Legal structure: PLC (IE)

Domicile: Ireland
Benchmark: MSCI Europe in EUR Net Total Return Benchmark 2: Average EUR 1 Month Deposit Rate Return

IA Sector: Europe Including UK Inception date of the fund: 01.02.1990 Inception date of the class: 17.10.2019 Total fund assets: EUR 489.58 m Base currency of the class: EUR Currency hedging: not hedged against base

currency
Min investment of the class: EUR 10,000

Dealing day: Daily Subscriptions (Cut off): Daily (12:00 GMT

Standard Time Redemptions (Cut off): Daily (12:00 GMT Standard

Investment manager and sponsor fees: 0.75%

Please see the current fund prospectus for further details on fees and charges. Ongoing charge: 1.02%, 30.06.2023 ISIN: IE00BF5GGT87 Bloomberg: GASEERA ID SEDOL: BF5GGT8

Valoren: 48186569 WKN: A2PSFP Data sources: RIMES

Contact details

GAM Fund Management Limited Dockline Mayor Street,

IFSC, Dublin, Ireland Freephone: 0800 919 927 (UK only) Tel: +353 (0) 1 6093927 Fax: +353 (0) 1 6117941

For updates on this fund see www.gam.com. Access may be subject to certain restrictions

Key to charts and tables:

Fund: GAM Star European Equity R EUR Acc Benchmark: MSCI Europe in EUR Net Total Return Benchmark 2: Average EUR 1 Month Deposit Rate Return

Past performance is not an indicator of future performance and current or future trends. The performance values refer to the net asset value and are calculated without the commission and costs incurred on issue, redemption or swapping (e.g. transaction and custody costs of the investor). The fund does not include the security of capital which is characteristic of a deposit with a bank or building society. The indications are based on figures denominated in EUR. If this currency is different from the currency of the country in which the investor is resident, the return may increase or decrease as a result of currency fluctuations. Indices cannot be purchased directly

Before subscribing, please read the prospectus and the KIID which are available at www.gam.com or from your distributor.



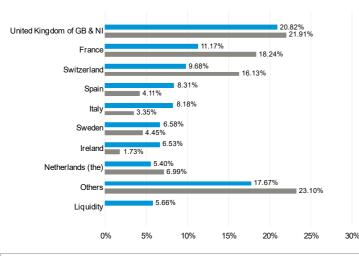


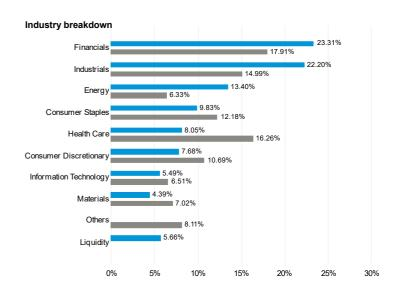
Asset allocation

Top 10 holdings

| Name | % of Fund |
|---------------------------------|-----------|
| Nestle SA | 5.95 |
| London Stock Exchange Group PLC | 5.06 |
| Linde PLC | 4.39 |
| CaixaBank SA | 4.33 |
| Atlas Copco AB | 4.06 |
| Industria de Diseno Textil SA | 3.98 |
| Novo Nordisk A/S | 3.94 |
| TotalEnergies SE | 3.68 |
| Equinor ASA | 3.62 |
| Shell PLC | 3.56 |
| Total | 42.57 |

Geographic breakdown





Key to charts and tables:

Fund: GAM Star European Equity R EUR Acc Benchmark: MSCI Europe in EUR Net Total Return

Allocations and holdings are subject to change. Geographic breakdown is classified using country of domicile. Past performance is not an indicator of future performance and current or future frends.

Glossary

Ongoing charge: the ongoing charge is a measure of the annual expenses incurred by a fund and is expressed as a percentage. It allows an accurate comparison of the costs of funds from different companies to be made.

companies to be made.

Risk rating: The summary risk indicator is a combination of a market risk measure and credit risk measure. The market risk measure is based on an annualized volatility measure, calculated over the last 5 years of history if available. Where 5 years' performance history is not available the data is supplemented by proxy fund, benchmark data or a simulated historical series as appropriate. This profile is determined using historical data, as such may not be a reliable indication for the future risk profile. The credit risk measure is assessing credit and concentration risk within the portfolio. The indicators are not guaranteed and may shift over time. The lowest category does not mean 'risk free'.

Important legal information

Source: GAM, unless otherwise stated. (Where applicable and, unless otherwise noted, performance is shown net of fees, on a NAV to NAV basis). GAM has not independently verified the information from other sources and GAM gives no assurance, expressed or implied, as to whether such information is accurate, true or complete. This document is not inflended for distribution to or use by persons or entities with nationality of or with their residence, domicial or registered office in a State or Country in which such distribution, publication, publication, and is a such as a



Exchange AB, Linnégatan 9-11, SE-114 47 Stockholm or on the internet at www.gam.com. UK: As far as UCITS domiciled in Ireland described herein are recognised schemes under section 264 of the Financial Services and Markets Act 2000: Copies of the legal documents can be obtained in English, free of charge, from the Facilities Agent GAM Sterling Management Limited, 8 Finsbury Circus, London EC2M 7GB (authorised and regulated by the FCA) or on the internet at www.gam.com. Investments in the funds are not protected by the Financial Services Compensation Scheme. ITALY: This document shall not be used as advertising material for public distribution or any other kind of public offering of the funds, their sub-funds or share categories. The Prospectus, the Key Investor Information Document - KIID, the annual, the semi-annual reports as well as the subscription form and the Italian distribution partners'list of each subfund are not included in the above mentioned restriction. The English version of the prospectus and the Italian distribution partners'list of each subfund are not included in the above mentioned restriction. The English version of the prospectus and the Italian distribution partners'list of each subfund are not included in the above mentioned restriction. The English version of the prospectus and the Italian distribution partners'list of each subfund are not included in the above mentioned restriction. The English version of the prospectus and the Italian distribution partners'list of each subfund are not included in the above mentioned restriction. The English version of the prospectus and the Italian distribution partners'list of each subfund are not included in the above mentioned restriction. The English version of the prospectus and the Italian distribution in excending the funds mentioned the distributed in accordance with the applicable laws in the relevant jurisdiction. HONG KONG: In Hong Kong, this material is restricted to professional investors (as defined in the Securities and Investors on July