Mirabaud - Emerging Market 2025 Fixed Maturity EURO I cap. EUR



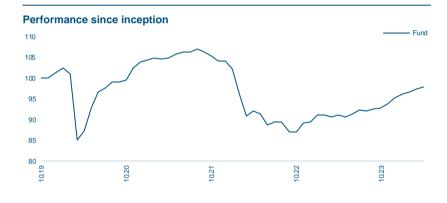
30 April 2024

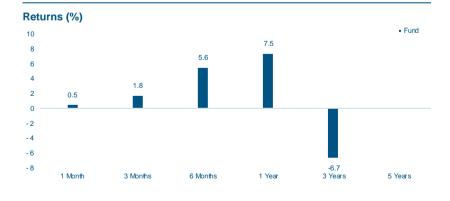
Investment Overview

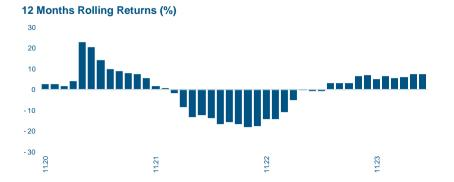
We invest in a diversified portfolio of emerging market fixed income debt securities, seeking to generate an attractive total return during the life of the fund, until termination at the end of 2025. The focus is on EUR and USD denominated debt instruments (maturing before the end of 2025) in emerging market sovereign and corporate debt. With an active, unconstrained approach, we do not reference any benchmark.

Approach to Sustainability

We encourage responsible and sustainable industry practices, and assess how material ESG issues can positively and negatively impact the overall credit profile. The integration of ESG and extra-financial considerations into financial analysis is key to the understanding of risk and long-term opportunity. We engage with issuers to support their commitment to improve their ESG practices. We follow a three step process: 1. Exclusion – we apply an exclusion filter for controversial activities; 2. ESG integration – we assign a credit-specific ESG score to companies; 3. Engagement (post-investment), the investment and SRI teams continue to monitor issuers and ensure compliance with ESG standards, including climate goals, through engagement and dialogue.







Classification

SFDR1: Article 8

Summary Risk Indicator²: 3 Asset Class: Fixed Income Region: Emerging Markets

Fund Facts

| Portfolio Manager(s) | Daniel Moreno / Puneet Singh |
|-----------------------------------|-------------------------------------|
| NAV | 97.97 |
| Share Class Currency | EUR |
| Share Class Inception Date | 25.11.2019 |
| Registration | CH/DE/ES/FR/UK/IE/IT/ LU |
| Quotation | Daily |
| Domicile | Luxembourg |
| ISIN | LU2051644487 |
| Bloomberg | MIE25IC LX |
| Valoren / WKN | 49911206 / A2PTC7 |
| Lipper ID | - |
| Target Clients | Institutionals |
| Subscription / Redemption | Daily / Daily |
| Subscription: Notice / Settlement | 0 Business Day / 2 Business Days |
| Redemption: Notice / Settlement | 0 Business Day / 2 Business Days |
| Mgmt. Fee | 0.41% |
| Minimum Investment | 1'000'000 EUR |
| Fund Size (in share class ccy) | 84.84 million EUR |
| Fund Legal Type | SICAV |
| Legal Status | Open-ended |
| Dividends Distribution Policy | Capitalised |
| Benchmark | - |
| TER 31.12.2023 | 0.60% |

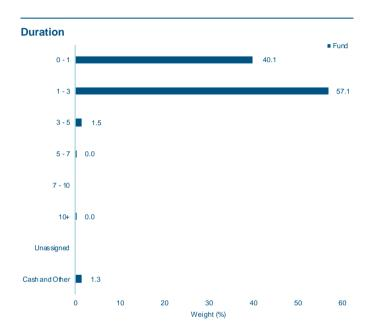
| Statistics | Fund |
|---|-------|
| Last Month Return (%) | 0.48 |
| Last 3 Months Return (%) | 1.77 |
| YTD Return (%) | 2.90 |
| Return since inception (%) | -2.03 |
| Annualized Return (since inception) (%) | -0.46 |
| Effective Duration | 1.10 |
| Yield to Maturity (%) | 6.79 |
| Current Yield (%) *Resed on daily data | 4.87 |

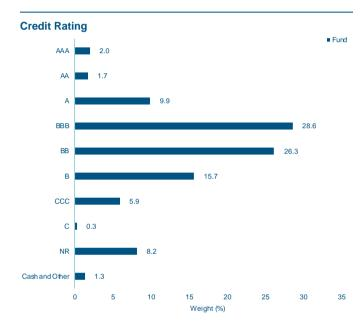
¹ SFDR: Regulation (EU) 2019/2088 on sustainability-related disclosures in the financial services sector

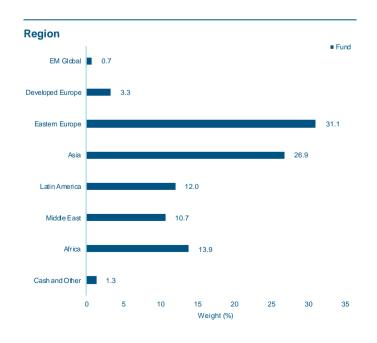
² Scale runs from 1 to 7, with 1 being the lowest and 7 being the highest

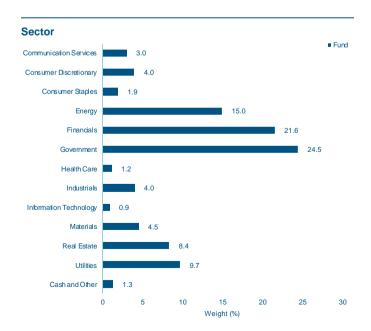
| Monthly & Yearly Performances (%) | | | | | | | | | | | | | |
|-----------------------------------|-------|-------|--------|------|-------|-------|-------|-------|-------|-------|-------|------|--------|
| | Jan | Feb | Mar | Apr | May | Jun | Jul | Aug | Sep | Oct | Nov | Dec | Year |
| Fund 2024 | 1.11 | 0.48 | 0.80 | 0.48 | | | | | | | | | 2.90 |
| Fund 2023 | 2.13 | -0.14 | -0.56 | 0.66 | -0.55 | 0.84 | 0.89 | -0.13 | 0.45 | 0.30 | 0.99 | 1.57 | 6.59 |
| Fund 2022 | -1.80 | -5.99 | -5.47 | 1.12 | -0.62 | -3.07 | 0.90 | -0.10 | -2.69 | -0.03 | 2.57 | 0.25 | -14.30 |
| Fund 2021 | 0.39 | 0.59 | -0.22 | 0.24 | 0.77 | 0.56 | -0.10 | 0.72 | -0.77 | -0.86 | -1.11 | 0.04 | 0.24 |
| Fund 2020 | 1.21 | -1.42 | -15.77 | 2.40 | 6.54 | 4.21 | 1.03 | 1.42 | -0.08 | 0.64 | 2.75 | 1.53 | 2.70 |
| Fund 2019 | | | | | | | | | | | 0.00 | 1.24 | 1.24 |

Portfolio Breakdowns









Top Holdings (total 111 holdings)

| Name | Weight (%) |
|---|------------|
| PETROLEOS MEXICANOS 3.625% 2025-11 | 2.1 |
| PERUSAHAAN LISTRIK NEGAR 2.875% 2025-10 | 2.0 |
| GENEL ENERGY FIN IV 9.25% 2025-10 | 1.8 |
| CESKA SPORITELNA AS 6.693% 2025-11 | 1.8 |
| FORTUNE STAR BVI LTD 5.95% 2025-10 | 1.8 |
| BAYPORT MANAGEMENT 13% 2025-05 | 1.7 |
| CTP NV 2.125% 2025-10 | 1.7 |
| LEVIATHAN BOND LTD 6.125% 2025-06 | 1.6 |
| SINOCHEM OFFSHORE CAPITA 0.75% 2025-11 | 1.6 |
| REPUBLIC OF INDONESIA 3.375% 2025-07 | 1.6 |

Fund Information

Fund Inception Date: 25/11/2019

Management Company

Mirabaud Asset Management (Europe) SA

Custodian: Pictet & Cie (Europe) SA

Auditor: Ernst & Young Luxembourg

Transfer Agent: FundPartner Solutions (Europe) SA **Administrator:** FundPartner Solutions (Europe) SA

Representative (Switzerland)

Mirabaud Asset Management (Suisse) SA, 29, Boulevard Georges-

Favon, 1204 Geneva, Switzerland

Paying Agent (Switzerland)

Mirabaud & Cie SA, 29, Boulevard Georges-Favon, 1204 Geneva,

Switzerland

Email: marketing@mirabaud-am.com
Website: https://www.mirabaud-am.com/

| Information per Share Class Name | NAV | Currency | ISIN |
|--|-------|----------|--------------|
| Mirabaud - Emerging Market 2025 Fixed Maturity EURO A cap. EUR | 95.89 | EUR | LU2051644214 |
| Mirabaud - Emerging Market 2025 Fixed Maturity EURO A dist. EUR | 79.46 | EUR | LU2051644305 |
| Mirabaud - Emerging Market 2025 Fixed Maturity EURO I cap. EUR | 97.97 | EUR | LU2051644487 |
| Mirabaud - Emerging Market 2025 Fixed Maturity EURO I dist. EUR | 79.42 | EUR | LU2051644560 |
| Mirabaud - Emerging Market 2025 Fixed Maturity EURO IH dist. CHF | 76.78 | CHF | LU2104107169 |
| Mirabaud - Emerging Market 2025 Fixed Maturity EURO N cap. EUR | 97.63 | EUR | LU2051644644 |
| Mirabaud - Emerging Market 2025 Fixed Maturity EURO N dist. EUR | 79.44 | EUR | LU2051644727 |
| Mirabaud - Emerging Market 2025 Fixed Maturity EURO NH dist. CHF | 80.78 | CHF | LU2104107326 |

Risk Information

Investments in debt securities are subject to interest rate, credit and default risk. The fund will primarily invest in emerging markets that may be more volatile and generate higher operational risks than equity markets of well established economies. The fund may invest in lower rated securities that are subject to higher credit risk and are more volatile than higher rated securities. The fund may invest in asset backed instruments that would lose their value if their underlying assets value was to diminish or if their issuer was to default and be unable to meet its contractual obligations. The fund may invest in securities that are less liquid because buyers/sellers are not always in sufficient numbers to trade these securities readily. Financial derivative instruments may be used as part of the investment process, which may increase the fund volatility and expose the fund to the risk of default of its counterparties. Currency forwards will be used to reduce the currency risk generated by investments in share-classes or instruments that are not denominated in the fund base currency. The effectiveness of that hedging process will be subject to counterparty and operational risk. Cash placed in time deposits or money market funds are exposed to their issuer default risk.

IMPORTANT INFORMATION

This marketing material contains or may incorporate by reference information concerning certain collective investment schemes ("funds") which are only available for distribution in the registered countries. It is for your exclusive use only and it is not intended for any person who is a citizen or resident of any jurisdiction where the publication, distribution or use of the information contained herein would be subject to any restrictions. It may not be copied or transferred.

This material is provided for information purposes only and shall not be construed as an offer or a recommendation to subscribe, retain or dispose of fund units or shares, investment products or strategies. Before investing in any fund or pursuing any investment strategy, potential investors should take into account all their characteristics or objectives as well as consult the relevant legal documents. Potential investors are recommended to seek prior professional financial, legal and tax advice. The sources of the information contained within are deemed reliable. However, the accuracy or completeness of the information cannot be guaranteed and some figures may only be estimates. In addition, any opinions expressed are subject to change without notice. There is no guarantee that objectives and targets will be met by the portfolio manager.

All investment involves risks, returns may decrease or increase because of currency fluctuations and investors may lose the amount of their original investment. Past performance is not indicative or a quarantee of future returns.

This communication may only be circulated to Eligible Counterparties and Professional Investors and should not be circulated to Retail Investors for which it is not suitable.

Issued by: in the UK: Mirabaud Asset Management Limited which is authorised and regulated by the Financial Conduct Authority. In Switzerland: Mirabaud Asset Management (Suisse) SA, 29, boulevard Georges-Favon, 1204 Geneva, as Swiss representative. Swiss paying agent: Mirabaud & Cie SA, 29, boulevard Georges-Favon, 1204 Geneva. In France: Mirabaud Asset Management (France) SAS., Spaces 54-56, avenue Hoche, 75008 Paris. In Luxembourg, Italy and Spain: Mirabaud Asset Management (Europe) SA, 6B, rue du Fort Niedergruenewald, 2226 Luxembourg. The Prospectus, the Articles of Association, the Key Investor Information Document (KIID) as well as the annual and semi-annual reports (as the case may be), of the funds may be obtained free of charge from the above-mentioned entities and on the webpage: https://www.mirabaud-am.com/en/funds-list/.Further information on sustainability is available at the following link: https://www.mirabaud-am.com/en/responsibly-sustainable.