# Schroders capital **Schroder International Selection Fund Alternative Securitise**

## IZ Distribution CHF Hedged | Data as at 28.02.2022

### Fund objectives and investment policy

The fund aims to provide income and capital growth of ICE BofA 3 Month US Treasury Bill Index + 3.5% before fees have been deducted\* over a three to five year period by investing in securitised bonds issued by entities worldwide.\*For the target return after fees for each Share Class please visit the Schroder website: https://www.schroders.com/en/lu/private-investor/investing-with-us/after-fees-performance-targets/

For details of the fund's investment policy please refer to the fund's Key Investor Information Document (KIID).

Relevant risks associated with an investment in this fund are shown overleaf and should be carefully considered before making any investment. Above is the Investment Objective of the fund. For details on the fund's Investment Policy please see the KIID.

Past Performance is not a guide to future performance and may not be repeated. The value of investments and the income from them may go down as well as up and investors may not get back the amounts originally invested. Exchange rate changes may cause the value of any overseas investments to rise or fall.

### Share class performance (%)

Cumulative performance	1 month	3 months	YTD	1 year	3 years	5 years	Since inception
CHF Hedged	-0,6	-0,5	-0,4	0,6	-	-	-3,5
USD Unhedged	-0,5	-0,1	-0,3	1,7	-	-	-0,5
Target USD	0,3	0,9	0,6	3,6	-	-	8,8
Comparator USD	-0,7	-0,6	-0,6	0,0	-	-	2,8

	Discrete yearly performance - Feb			Calendar year performance						
12 month performance	2017 - 2018	2018 - 2019	2019 - 2020	2020 - 2021	2021 - 2022	2017	2018	2019	2020	2021
CHF Hedged	-	-	-	-4,2	0,6	-	-	-	-4,5	1,6
USD Unhedged	-	-	-	-2,7	1,7	-	-	-	-2,8	2,7
Target USD	-	-	-	3,9	3,6	-	-	-	4,2	3,6
Comparator USD	-	-	-	2,0	0,0	-	-	-	2,1	1,3

## Performance over 5 years (%)



Schroder International Selection Fund Alternative Securitised Income IZ Distribution USD QV ICE BofA 3 Month US Treasury Bill Index +3.5% ICE BofA US FI Rate ABS TR USD

### **Fund facts**

Fund manager Managed fund since Fund management company Domicile Fund launch date Share class launch date Fund base currency Share class currency Fund size (Million) Number of holdings	Michelle Russell-Dowe 17.12.2019 Schroder Investment Management (Europe) S.A. Luxembourg 17.12.2019 17.12.2019 USD CHF USD 579,48 203
Number of holdings Target	203 ICE BofA 3 Month US Treasury Bill Index +3.5%
Comparator	ICE BofA US FI Rate ABS TR USD
Unit NAV Dealing frequency Distribution frequency	CHF 91,6215 Daily Quarterly

## **Fees & expenses**

Ongoing charge	0,56%	
Redemption fee	0,00%	
Entry charge up to	0,00%	

### **Purchase details**

Minimum initial subscription	USD 100M or their near equivalent in any other freely convertible currency.
Codes	
ISIN Bloomberg SEDOL	LU2084128094 SASIIZC LX BK6FBX8

# **Schroders** capital **Schroder International Selection Fund Alternative Securitise**

IZ Distribution CHF Hedged | Data as at 28.02.2022

## **Risk considerations**

ABS and MBS risk: The underlying borrowers of these securities may not be able to pay back the full amount that they owe, which may result in losses to the fund.

Liquidity risk: In difficult market conditions, the fund may not be able to sell a security for full value or at all. This could affect performance and could cause the fund to defer or suspend redemptions of its shares.

Please see the KIID and Prospectus for a full list of risk considerations applicable to this fund.

### Synthetic risk & reward indicator (SRRI)



The risk category was calculated using historical performance data and may not be a reliable indicator of the fund's future risk profile. The fund's risk category is not guaranteed to remain fixed. Please see the Key Investor Information Document for more information.

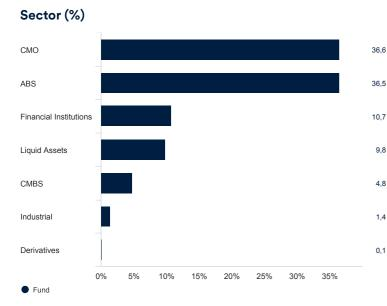
## **Risk statistics & financial ratios**

	Fund	Target
Effective duration (years)	0,1	-
Current yield (%)	3,8	-
Yield to maturity	3,9	-

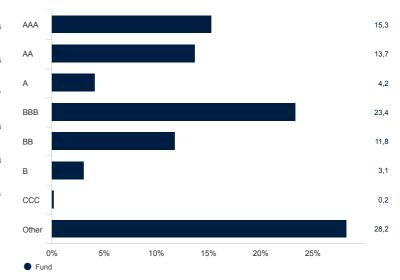
Source: Morningstar. The above ratios are based on bid to bid price based performance data.

## **Asset allocation**

Source: Schroders. Top holdings and asset allocation are at fund level.



## Credit quality (%)

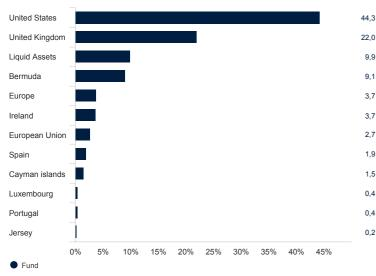


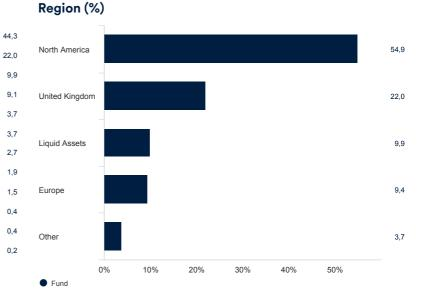
Marketing material for professional clients only

# **Schroders** capital Schroder International Selection Fund Alternative Securitise

IZ Distribution CHF Hedged | Data as at 28.02.2022

## **Geographical Breakdown (%)**





# Top 10 holdings (%)

Holding name	%
TREASURY BILL 0.0000 01/03/2022 SERIES GOVT	4,9
FORMT_22-1 FRN 28/07/2047 - REGS	2,7
TREASURY BILL 0.0000 22/03/2022 SERIES GOVT	2,7
BLUE MOTOR FINANCE B1 FRN 3.0501 01/09/2025	2,2
STRA_21-2X FRN 3.3416 20/07/2060 - REGS	1,6
MOTR 2020-1 D	1,5
YRKCL_19-1 FRN 5.0719 20/03/2029	1,5
BMIR_21-3A FRN 3.1987 25/09/2031 - 144A	1,5
PRPM_21-9 2.3630 25/10/2026 - 144A	1,5
ALBA 2007-1 A3 FRN 17/03/2039 - REGS	1,4

## **Contact information**

Schroder Investment Management (Europe) S.A. 5, rue Höhenhof Sennigerberg Luxembourg L-1736 Tel: +352 341 342 202 Fax: +352 341 342 342

For your security, communications may be taped or monitored.

Marketing material for professional clients only

# Schroders capital Schroder International Selection Fund Alternative Securitise

## IZ Distribution CHF Hedged | Data as at 28.02.2022

## Information relating to changes in fund manager, investment objective, benchmark and corporate action information

Some performance differences between the fund and the benchmark may arise because the fund performance is calculated at a different valuation point from the benchmark. The full track record of the previous index has been kept and chain linked to the new one. The fund's performance should be assessed against its target benchmark, being to deliver ICE BofA 3 Month US Treasury Bill Index + 3.5% and compared against the ICE BofA Merrill Lynch US Floating Rate Asset Backed Securities index. The comparator benchmark is only included for performance comparison purposes and does not have any bearing on how the investment manager invests the fund's assets. Whilst the fund's investments are generally expected to deviate significantly from the components of the comparator benchmark, dependent on the investment manager's views, the fund's investments may overlap with them. The investment manager invests on a discretionary basis and there are no restrictions on the extent to which the fund's portfolio and performance may deviate from the comparator benchmark. The investment manager will invest in companies or sectors not included in the comparator benchmark. The target benchmark has been selected because the target return of the fund is to deliver the return of that benchmark as stated in the investment objective. The comparator benchmark has been selected because the investment manager believes that the benchmark is a suitable comparison for performance purposes given the fund's investment objective and policy. On 01.05.2021 the ICE BofA 3 Month US Treasury Bill Index +3.5% replaced the 3-month USD LIBOR +3.5%.

### **Benchmarks:**

The investment manager invests on a discretionary basis and there are no restrictions on the extent to which the fund's portfolio and performance may deviate from the benchmark. The investment manager will invest in companies or sectors not included in the benchmark in order to take advantage of specific investment opportunities.

### Source and ratings information

Source of all performance data, unless otherwise stated: Morningstar, bid to bid, net income reinvested, net of fees.

### Important information

#### Costs

Certain costs associated with your investment in the fund may be incurred in a different currency to that of your investment. These costs may increase or decrease as a result of currency and exchange rate fluctuations.

If a performance fee is applicable to this fund, details of the performance fee model and its computation methodology can be found in the fund's prospectus. This includes a description of the performance fee calculation methodology, the dates on which the performance fee is paid and details of how the performance fee is calculated in relation to the fund's performance fee benchmark, which may differ from the benchmark in the fund's investment objective or investment policy.

For further information regarding the costs and charges associated with your investment, please consult the funds' offering documents and annual report.

### General

This document does not constitute an offer to anyone, or a solicitation by anyone, to subscribe for shares of Schroder International Selection Fund (the"Company"). Nothing in this document should be construed as advice and is therefore not a recommendation to buy or sell shares. The Company is registered at the Comisión Nacional del Mercado de Valores (CNMV), under the number 135. Subscriptions for shares of the Company can only be made on the basis of its latest prospectus and the Key Investor Information Document together with the latest audited annual report (and subsequent unaudited semi-annual report, if published), copies of which can be obtained, free of charge, from the Spanish representative, Schroder Investment Management Limited Sucursal en España, from the CNMV, as well as from the Spanish distributors. The Company is a Luxembourg-registered UCITS. An investment in the Company entails risks, which are fully described in the prospectus. As the Company invests in international markets, the exchange rate variation can cause a decrease or increase in value. Schroders has expressed its own views and opinions in this document and these may change. This document is issued by Schroder Investment Management (Europe) S.A., 5, rue Höhenhof, L-1736 Senningerberg, Luxembourg. Registered No. B 37.799. Schroders will be a data controller in respect of your personal data. For information on how Schroders might process your personal data, please view our Privacy Policy available at www.schroders.com/en/privacy-policy or on request should you not have access to this webpage. Third party data is owned or licensed by the data provider and may not be reproduced or extracted and used for any other purpose without the data provider's consent. Third party data is provided without any warranties of any kind. The data provider and issuer of the document shall have no liability in connection with the third party data. The Prospectus and/or www.schroders.com contains additional disclaimers which apply to the third party data.