#### QUARTERLY INVESTMENT REPORT

This is a marketing communication. For Professional Clients only and, in Switzerland, for Qualified Investors only. In the Middle East, provided solely for use by the intended recipient. BNY Mellon Investments Switzerland GmbH is a financial services provider in Switzerland and is required to categorise clients, excluding financial intermediaries, in accordance with the Financial Services Act (FinSA). For the purposes of this communication, we have categorised you as a professional client. Professional clients are entitled to provide notification in writing if they wish to be re-categorised.

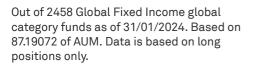
# BNY Mellon Sustainable Global Dynamic Bond Fund



Newton Investment Management: Newton aims to deliver outcomes for its clients across active equities, income, absolute return, multi-asset, thematic and sustainable strategies. Its capabilities are driven by its global investment research platform which harnesses a breadth of both fundamental and quantitative research. FUND RATINGS



Source & Copyright: Morningstar ratings © 2024 Morningstar. All Rights Reserved. Ratings are collected on the first business day of the month.



#### PERFORMANCE BENCHMARK

The Fund will measure its performance against 1-month EURIBOR + 2% per annum (the "Cash Benchmark"). The Cash Benchmark is used as a target against which to measure the performance of the Fund over 5 years before fees. EURIBOR is the Euro Interbank Offer Rate and is a reference rate that is constructed from the average interest rate at which Eurozone banks offer unsecured short-term lending on the inter-bank market. The Fund is actively managed, which means the Investment Manager has discretion over the selection of investments, subject to the investment objective and policies disclosed in the Prospectus.

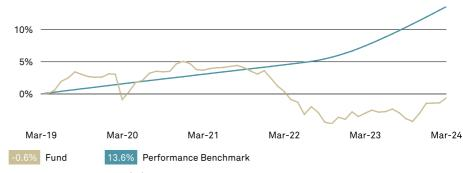
#### PERFORMANCE DISCLOSURE

Past performance is not a guide to future performance. The value of investments can fall. Investors may not get back the amount invested. Income from investments may vary and is not guaranteed. Please refer to the prospectus and the KID/KIID before making any investment decisions. Documents are available in English and an official language of the jurisdictions in which the Fund is registered for public sale. Go to www.bnymellonim.com. For a full list of risks applicable to this fund, please refer to the Prospectus or other offering documents.

#### QUARTERLY HIGHLIGHTS

- Performance: The Fund generated a positive return, net of fees, during the quarter.
- Activity: Having started the quarter with low duration, we increased duration in late January, and again in March following the rise in yields.
- Outlook & Strategy: The prospects for bond markets appear to have improved as inflation falls back towards target.





PERFORMANCE SUMMARY (%)

|                       |      |      |      |      |      |      |       | Annua | lised |       |
|-----------------------|------|------|------|------|------|------|-------|-------|-------|-------|
|                       | 1M   |      | 3M   | YTD  | 1    | YR   | 2YR   | 3Y    | R     | 5YR   |
| Eur W (Acc.)          | 0.77 | (    | 0.86 | 0.86 | 2.   | 43   | -0.50 | -1.4  | -0    | -0.13 |
| Performance Benchmark | 0.49 |      | 1.46 | 1.46 | 5.   | 69   | 4.24  | 3.2   | 9     | 2.58  |
|                       | 2014 | 2015 | 2016 | 2017 | 2018 | 2019 | 2020  | 2021  | 2022  | 2023  |
| Fund                  | -    | -    | -    | -    | -    | -    | 2.38  | -1.39 | -7.29 | 2.57  |
| Perf. B'mark          | 2.14 | 1.93 | 1.66 | 1.63 | 1.63 | 1.59 | 1.49  | 1.43  | 2.08  | 5.29  |

Source: Lipper as at 31 March 2024. Fund performance EUR W (Acc.) calculated as total return, based on net asset value, including charges, but excluding initial charge, income reinvested gross of tax, expressed in share class currency. The impact of the initial charge, which may be up to 5%, can be material on the performance of your investment. Performance figures including the initial charge are available upon request. **Returns may increase or decrease as a result of currency fluctuations.** 

The benchmark was updated on 01/11/2021, performance prior to the change is shown using the previous benchmark. The share class can be different to that of the base currency of the fund. For CHF it is SARON CHF, For EUR it is EURIBOR, For GBP it is GBP SONIA, For USD it is USD SOFR, For SGD it is SIBOR SGD.

BNY MELLON INVESTMENT MANAGEMENT EMEA LIMITED - CLIENT SERVICES Tel: +44 20 7163 2367 Fax: +44 20 7163 2039 Email:internationalsales@bnymellon.com Web: www.bnymellonim.com

## PERFORMANCE COMMENTARY

In a risk-on environment, at the index level, emerging market sovereigns and high yield credit were the strongest performers of the four asset classes in which the Fund invests. Investment grade credit also delivered a positive return, although to a lesser extent.

THE FUND'S NET DEVELOPED MARKET GOVERNMENT BOND EXPOSURE WAS THE LARGEST POSITIVE CONTRIBUTOR IN LOCAL CURRENCY TERMS

Returns from developed market government bonds ended the period in negative territory. It was a tough start to the year for sovereign bonds, as major central banks continued to signal delays to the start of the new easing cycle, resulting in a rise in yields as expectations of interest rate cuts were scaled back.

A stronger-than-expected US non-farm payroll report in February, as well as sticky inflation data, further supported yield rises. However, towards the end of March, yields declined as the US Federal Reserve maintained that it envisages three rate cuts as a realistic scenario for this year. German Bunds and UK Gilts moved in tandem with US Treasuries throughout the quarter.

The US dollar gained ground against all the major G10 currencies. The US dollar was supported by strong labour market data and market expectations of fewer rate cuts.

Turning to the Fund's performance, in local currency terms the net developed market government bond exposure was the largest positive contributor. This was mainly driven by gains made on short futures positions on the US and German government curves. A gain was also made on holdings of physical government bonds, with US Treasury floating rate notes and long-dated UK Gilts the top performers. Long positions in two-year and five-year US Treasury futures detracted, as did holdings of long-dated Japanese government bonds and the put options on US Treasuries.

With risk assets performing well in the first quarter, emerging market bonds and high yield corporate bond holdings also delivered positive returns. The local currency Brazil bonds were strong, followed by local currency Mexico bonds. In high yield credit, European real estate hybrid bonds Heimstaden and SBB, as well as Barclays and Investec additional tier 1 (AT1) bank bonds, contributed much of the return.

Investment grade credit also made a positive contribution, with small gains across a number of holdings, including the Coventry Building Society AT1 bond.

Active currency returns were positive, helped by short positions in the New Zealand dollar, Swedish krona and Swiss franc, and long positions in the Mexican peso and Uruguayan peso. Positive carry on these positions also boosted returns.

# **ACTIVITY REVIEW**

Having started the quarter with low duration, we increased duration in late January, and again in March following the rise in yields. Much of the increase in government duration came from adding UK Gilts and Gilt futures, and in Japan, where we reduced the size of the short position in Japan ten-year futures and added more longdated bonds.

# HEADLINE EMERGING MARKET BOND EXPOSURE WAS REDUCED

We increased the weightings in both investment grade and high yield credit. In investment grade, we participated in various new issues such as American Medical Systems, auto parts manufacturer Autoliv, and auto parts distributor LKQ. In high yield credit, we added to a variety of bonds including leisure company Center Parcs, grocery technology company Ocado Group, and telecommunications company Telefonica.

Headline emerging market bond exposure was reduced, as we trimmed a Peruvian local currency bond position and sold a local currency Colombia bond. These reductions were partly offset by starting a new position in a hard currency bond from Benin.

In currencies, we moved from a short US dollar position to a long position over the period, funded from Canadian dollar, Swiss franc and Czech koruna short positions. We also built up a long position in the Indian rupee and closed out the long Colombian peso position.

# **INVESTMENT STRATEGY AND OUTLOOK**

In our opinion, the prospects for bond markets appear to have improved as inflation falls back towards target, allowing central banks to consider cutting interest rates later in the year. This should increase the chances of an economic soft landing. That said, a modest uptick in volatility in the second quarter of 2024 would not surprise us.

# WE ARE KEEPING AN EYE OUT FOR OPPORTUNITIES TO CAUTIOUSLY ADD DURATION

With market pricing of expected further rate cuts becoming less aggressive, we are keeping an eye out for opportunities to cautiously add duration. We favour markets where yields are higher, curves are steeper and issuance pressures are lower.

We are less inclined to increase exposure to credit given that spreads remain at tight levels, so priced for a soft landing. However, we remain open to participating in attractively priced new issues and have become slightly more constructive on high yield credit in the short term until we see clear signals of an economic deterioration.

#### **CREDIT QUALITY BREAKDOWN (%)**

|                      | Fund  |
|----------------------|-------|
| AAA                  | 26.0  |
| AA                   | 19.5  |
| A                    | 8.7   |
| BBB                  | 30.7  |
| BB                   | 13.0  |
| В                    | 3.2   |
| СС                   | 0.1   |
| Derivatives          | -10.8 |
| Currency Hedging     | 0.4   |
| Notional Cash Offset | 11.0  |
| Cash                 | -1.8  |
|                      |       |

#### **CURRENCY BREAKDOWN (%)**

|                 | Fund  |
|-----------------|-------|
| (after hedging) |       |
| EUR             | 94.0  |
| USD             | 7.1   |
| BRL             | 2.5   |
| INR             | 2.1   |
| AUD             | 2.0   |
| JPY             | 2.0   |
| MXN             | 1.6   |
| UYU             | 0.9   |
| GBP             | 0.0   |
| NOK             | 0.0   |
| Others          | -12.3 |

#### **DURATION DISTRIBUTION (%)**

| 0-1 yr               | 23.7  |
|----------------------|-------|
| 1-3 yrs              | 20.9  |
| 3-5 yrs              | 13.8  |
| 5-7 yrs              | 19.2  |
| 7-10 yrs             | 11.7  |
| 10-15 yrs            | 3.8   |
| 15-20 yrs            | 3.2   |
| 20-30 yrs            | 3.2   |
| 30+ yrs              | 1.8   |
| Currency Hedging     | 0.4   |
| Derivatives          | -10.8 |
| Notional Cash Offset | 11.0  |
| Cash                 | -1.8  |
|                      |       |

Source: BNY Mellon Investment Management EMEA Limited

#### **MATURITY DISTRIBUTION (%)**

| Years                | Fund  |
|----------------------|-------|
| 0-3 yrs              | 34.5  |
| 3-5 yrs              | 15.8  |
| 5-10 yrs             | 27.6  |
| 10-15 yrs            | 2.5   |
| 15-20 yrs            | 4.3   |
| 20-30 yrs            | 4.1   |
| 30+ yrs              | 12.6  |
| Derivatives          | -10.8 |
| Currency Hedging     | 0.4   |
| Notional Cash Offset | 11.0  |
| Cash                 | -1.8  |

#### **GEOGRAPHIC BREAKDOWN (%)**

|                | Fund |
|----------------|------|
| United States  | 24.3 |
| United Kingdom | 10.9 |
| Supranational  | 8.4  |
| Mexico         | 5.4  |
| New Zealand    | 4.9  |
| Japan          | 4.0  |
| Australia      | 3.9  |
| Canada         | 3.8  |
| Indonesia      | 3.7  |
| Germany        | 3.1  |
| Colombia       | 3.1  |
| Others         | 24.6 |

#### ASSET ALLOCATION (%)

|                         | Fund  |
|-------------------------|-------|
| Government              | 44.9  |
| Investment Grade Credit | 24.8  |
| EM Sovereign            | 19.9  |
| High Yield Corp         | 11.6  |
| Currency Hedging        | 0.4   |
| Derivative Instruments  | -10.8 |
| Notional Cash Offset    | 11.0  |
| Cash                    | -1.8  |

#### PORTFOLIO CHARACTERISTICS

|                             | Fund  |
|-----------------------------|-------|
| Duration (in years)         | 3.9   |
| Yield to Worst              | 4.4   |
| Current yield (%)           | 4.0   |
| Average Rating              | A     |
| Average maturity (in years) | 11.5  |
| Yield to maturity (%)       | 4.7   |
| No. of issuers              | 117.0 |
| No. of Securities           | 146.0 |

### **KEY RISKS ASSOCIATED WITH THIS FUND**

- Where the Fund invests significantly in a single market, this may have a material impact on the value of the Fund.
- There is no guarantee that the Fund will achieve its objectives.
- This Fund invests in international markets which means it is exposed to changes in currency rates which could affect the value of the Fund.
- Derivatives are highly sensitive to changes in the value of the asset from which their value is derived. A small movement in the value of the underlying asset can cause a large movement in the value of the derivative. This can increase the sizes of losses and gains, causing the value of your investment to fluctuate. When using derivatives, the Fund can lose significantly more than the amount it has invested in derivatives.
- Investments in bonds/money market securities are affected by interest rates and inflation trends which may negatively affect the value of the Fund.
- Bonds with a low credit rating or unrated bonds have a greater risk of default. These investments may negatively affect the value of the Fund.
- The issuer of a security held by the Fund may not pay income or repay capital to the Fund when due.
- Emerging Markets have additional risks due to less-developed market practices.
- Contingent Convertible Securities (CoCo's) convert from debt to equity when the issuer's capital drops below a pre-defined level. This may result in the security converting into equities at a discounted share price, the value of the security being written down, temporarily or permanently, and/or coupon payments ceasing or being deferred.
- The Fund follows an ESG investment approach. This means factors other than financial performance are considered as part of the investment process. This carries the risk that the Fund's performance may be negatively impacted due to restrictions placed on its exposure to certain sectors or types of investments. The approach taken may not reflect the opinions of any particular investor. In addition, in following an ESG investment approach, the Fund is dependent upon information and data from third parties (which may include providers for research reports, screenings, ratings and/or analysis such as index providers and consultants). Such information or data may be incomplete, inaccurate or inconsistent.
- The insolvency of any institutions providing services such as custody of assets or acting as a counterparty to derivatives or other contractual arrangements, may expose the Fund to financial loss.
- If this share class is denominated in a different currency from the base currency of the Fund. Changes in the exchange rate between the share class currency and the base currency may affect the value of your investment.
- For hedged share classes the hedging strategy is used to reduce the impact of exchange rate movements between the share class currency and the base currency. It may not completely achieve this due to factors such as interest rate differentials.
- A complete description of risk factors is set out in the Prospectus in the section entitled "Risk Factors".

#### BNY MELLON SUSTAINABLE GLOBAL DYNAMIC BOND FUND // AS AT 31 MARCH 2024

#### INVESTMENT OBJECTIVE

To maximize the total return from income and capital growth by investment primarily (meaning at least three-quarters of the Fund's Net Asset Value) in a globally diversified portfolio of debt and debt-related securities issued by companies and governments that demonstrate attractive investment attributes and are deemed to be sustainable. However, a positive return is not guaranteed and a capital loss may occur.

#### **GENERAL INFORMATION**

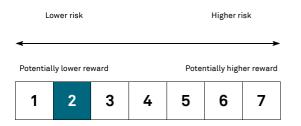
| Total net assets (mill | ion) € 326.55                                     |
|------------------------|---|
| Performance Benchn     | nark Cash (1mth EURIBOR) + 2%                     |
| Lipper sector          | Lipper Global - Bond Global                       |
| Fund type              | ICVC  |
| Fund domicile          | Ireland   |
| Fund manager           | Ella Hoxha, Martin Chambers, Trevor Holder & Carl |
|                        | Shepherd  |
| Alternate              | Scott Freedman                                    |
| Base currency          | EUR   |
| Currencies available   | EUR, USD, CHF, GBP                                |
| Fund launch            | 25 Feb 2019                                       |
|                        |   |

| EUR W (ACC.) SHARE CL   | ASS DETAILS   |
|-------------------------|---|
| Inception date          | 25 Feb 2019   |
| Min. initial investment | € 15,000,000  |
| Max. initial charge     | 5.00%   |
| Annual mgmt charge      | 0.50%   |
| ISIN                    | IE00BF5B2C87  |
| Registered for sale in: | AT, BE, CH, DE, DK, ES, FI, FR, GB, GG, IE, IT, JE, |
|                         | LU, NL, NO, PT, SF, SG                              |

#### DEALING

09:00 to 17:00 each business day Valuation point: 12:00 Dublin time Costs incurred when purchasing, holding, converting or selling any investment, will impact returns. Costs may increase or decrease as a result of currency and exchange rate fluctuations. For more details please read the KID document.

#### **RISK AND REWARD PROFILE - EUR W (ACC.)**



The summary risk indicator is a guide to the level of risk of this product compared to other products. It shows how likely it is that the product will lose money because of movements in the markets or because we are not able to pay you. We have classified this product as 2 out of 7, which is a low risk class. This rates the potential losses from

We have classified this product as 2 out of 7, which is a low risk class. This rates the potential losses from future performance at a low level, and poor market conditions are very unlikely to impact the capacity of BNY Mellon Fund Management (Luxembourg) S.A. to pay you.

Source: BNY Mellon Investment Management EMEA Limited

Any views and opinions are those of the investment manager, unless otherwise noted.

#### **IMPORTANT INFORMATION**

For Professional Clients and, in Switzerland, for Qualified Investors only. Investment Managers are appointed by BNY Mellon Investment Management EMEA Limited (BNYMIM EMEA), BNY Mellon Fund Managers Limited (BNYMFM), BNY Mellon Fund Management (Luxembourg) S.A. (BNY MFML) or affiliated fund operating companies to undertake portfolio management activities in relation to contracts for products and services entered into by clients with BNYMIM EMEA, BNY MFML or the BNY Mellon funds. Portfolio holdings are subject to change, for information only and are not investment recommendations. Calls may be recorded. For more information visit our Privacy Policy www.bnymellonim.com. BNY Mellon is the corporate brand of The Bank of New York Mellon Corporation and its subsidiaries. The fund is a sub-fund of BNY Mellon Global Funds, plc, an open-ended investment company with variable capital (ICVC), with segregated liability between sub-funds.

Incorporated with limited liability under the laws of Ireland and authorised by the Central Bank of Ireland as a UCITS Fund. The Management Company is BNY Mellon Fund Management (Luxembourg) S.A. (BNY MFML), regulated by the Commission de Surveillance du Secteur Financier (CSSF). Registered address: 2-4 Rue Eugène Ruppert L-2453 Luxembourg. Information on investor rights including the complaints handling policy and investor redress mechanisms is available at www.bnymellonim.com. The Manager may terminate the arrangements made for the marketing of one or more sub-funds of BNYMGF in one or more EU Member States and shareholders will receive prior notification in this event. In **Austria**, the current Prospectus and the Key Investor Information Document are available free of charge from Raiffeisen Zentralbank Österreich Aktiengesellschaft, Am Stadtpark 9, A-1030 Vienna. In **Belgium**, the KIID, Prospectus, articles of association and latest annual report are freely available upon request to from the paying agent : JP Morgan Chase Bank, 1 Boulevard du Roi Albert II, B-1210 Bruxelles, Belgium. The Prospectus, KIIDs, articles of association, annual and half-yearly financial reports are available in French. In France, the KIID, Prospectus, articles and latest annual report are freely available upon request to the centralising agent: BNP Paribas Securities Services, 3 rue d'Antin, 75002 Paris, tél: 00 33 1 42 98 10 00. In Germany, the prospectus is available from BNY Mellon Fund Management (Luxembourg) S.A. (BNY MFML), German branch, MesseTurm Friedrich-Ebert-Anlage 49, 60308 Frankfurt am Main, Germany. In Spain, BNY Mellon Global Funds is registered with the CNMV, Registration No. 267. In Switzerland, the Company is established as an open-ended umbrella type investment company under Irish law and the Sub-funds are authorised by FINMA for distribution to non-qualified investors in or from Switzerland. The Swiss representative is Carnegie Fund Services S.A., 11, rue du Général-Dufour, 1204 Geneva. The Swiss paying agent is Banque Cantonale de Genève, 17, quai de l'Ile, 1204 Geneva. Investors in Switzerland can obtain the documents of the Company, such as the Prospectus, the KIIDs, the Memorandum and Articles of Association, the semi-annual and annual reports, each in their latest version as approved by FINMA, in German, and further information free of charge from the Swiss representative. Issued in the UK by BNY Mellon Investment Management EMEA Limited, BNY Mellon Centre, 160 Queen Victoria Street, London EC4V 4LA. Registered in England No. 1118580. Authorised and regulated by the Financial Conduct Authority. Issued in Europe (ex-Switzerland) by BNY Mellon Fund Management (Luxembourg) S.A. (BNY MFML), a public limited company (société anonyme) incorporated and existing under Luxembourg law under registration number B28166 and having its registered address at 2-4 Rue Eugène Ruppert L-2453 Luxembourg. BNY MFML is regulated by the Commission de Surveillance du Secteur Financier (CSSF). Issued in **Switzerland** by BNY Mellon Investments Switzerland GmbH, Bärengasse 29, CH-8001 Zürich, Switzerland. In the Middle East the Bank of New York Mellon, DIFC Branch (the "Authorised Firm") is communicating these materials on behalf of The Bank of New York Mellon, Investment Management EMEA Limited ("BNYMIM EMEA"). BNYMIM EMEA is a wholly owned subsidiary of The Bank of New York Mellon Corporation. This material is intended for Professional Clients only and no other person should act upon it. The Authorised Firm is regulated by the Dubai Financial Services Authority and is located at Dubai International Financial Centre, Gate Precinct Building 5 North, Level 6, Room 601, P.O. Box 506723, Dubai, UAE. MIS0066-300624

65afa7210004e3c4291831bf0d4503f3 Issued on 19/04/2024