GAM Star Fund p.l.c. GAM Star European Equity Ordinary Hdg USD Acc

Marketing Material - Data as of 31.03.2024

NAV per share USD 16.6081

Fund description

Investment objective and overview

The investment objective of the Fund is to achieve capital appreciation. The Fund seeks to achieve this objective by investing primarily in quoted equity securities (e.g. shares) issued by companies with principal offices in the EU, Iceland, Norway, Russia, Switzerland and Turkey.

Opportunities

The Fund invests in a broadly diversified equity universe and seeks opportunities for returns wherever they exist

The objective is to identify the potential investments that, in the Investment manager's opinion, are attractive and could generate positive opportunities for investors. A highly qualified and experienced management team actively manages the Fund on the basis of a fundamental valuation approach.

Risk factors

Capital at Risk: all financial investments involve an element of risk. Therefore, the value of the investment and the income from it will vary and the initial investment amount cannot be guaranteed.

Currency Risk - Non Base Currency Share Class: non-base currency share classes may or may not be hedged to the base currency of the Fund. Changes in exchange rates will have an impact on the value of shares in the Fund which are not denominated in the base currency. Where hedging strategies are employed, they may not be fully effective.

Equity: investments in equities (directly or indirectly via derivatives) may be subject to significant fluctuations in value

List Not Exhaustive: This list of risk factors is not exhaustive. Please refer to the relevant Fund's Prospectus.

Dec 22

Fund performance

Fund performance											
Performance in %		Cumulative							Annualised		
	YTD	1M	3M	1Y	3Y	5Y	Since launch	3Y	5Y	Since launch	
Fund	9.56	4.69	9.56	21.51	35.55	n.a.	66.08	10.69	n.a.	13.03	
Benchmark	5.23	3.74	5.23	14.11	19.74	n.a.	31.33	6.20	n.a.	6.80	
Rolling performance											
Mar - Mar (%)		2019 - 2	020	2020 - 2	021	2021 - 2	022	2022 - 2023	:	2023 - 2024	
Fund			n.a.	50	6.04	6	5.72	4.52		21.51	
Benchmark			n.a.	44	4.95	3	3.51	1.38		14.11	
Performance - % Grov	wth				Fu	nd statisti	cs*				
^{80%} 1					Sta	tistic			Fund	Benchmark	
60% -					Anr	ualised stan	dard deviation	on (%)	15.31	18.22	
40% -	\sim		~	\sim	Bet	а		. ,	0.75	n.a.	
20% -				\sim /	- Cor	Correlation			0.89	n.a.	
	/- **	~~	<u> </u>	\sim \vee	Sha	arpe ratio**			0.48	0.17	
0%		~	\checkmark		Tra	cking error (%)		8.24	n.a.	
-20% -					* Co	omputed ove	r 3 years				

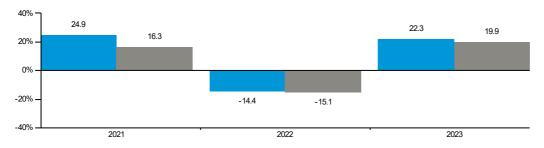
**Risk free rate is Average USD 1 Month Deposit Rate

Calendar year performance in %

Dec 20

Dec 21

-40% -



Dec 23

GAM Investments

Risk profile



Fund facts

Fund management company: GAM Fund Management Limited Investment management company: GAM International Management Limited Fund managed by: Niall Gallagher, Christopher Sellers, Chris Legg Legal structure: PLC (IE) Domicile: Ireland Benchmark: MSCI Europe in USD Net Total Return Benchmark 2: Average USD 1 Month Deposit Rate Return IA Sector: Europe Including UK Inception date of the fund: 01.02.1990 Inception date of the class: 06.02.2020 Total fund assets: USD 600.41 m Base currency of the class: USD Currency hedging: hedged against base currency Min investment of the class: USD 10,000 Dealing day: Daily Subscriptions (Cut off): Daily (12:00 GMT) Redemptions (Cut off): Daily (12:00 GMT) Investment manager and sponsor fees: 1.25% Please see the current fund prospectus for further details on fees and charges. Ongoing charge: 1.48%, 31.12.2023 ISIN: IE00BKPHW325 Bloomberg: GASEOUH ID SEDOL: BKPHW32 Valoren: 51640582 WKN: A2PY34 Data sources: RIMES

Contact details

GAM Fund Management Limited Dockline, Mayor Street, IFSC, Dublin, Ireland Freephone: 0800 919 927 (UK only) Tel: +353 (0) 1 60193927 Fax: +353 (0) 1 6117941

For updates on this fund see www.gam.com. Access may be subject to certain restrictions.

Key to charts and tables:

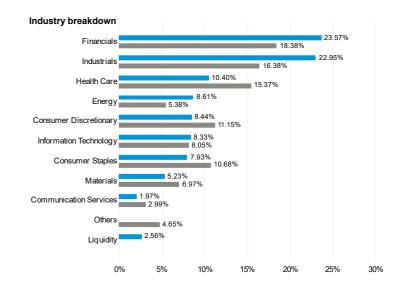
Fund: GAM Star European Equity Ordinary Hdg USD Acc Benchmark: MSCI Europe in USD Net Total Return Benchmark 2: Average USD 1 Month Deposit Rate Return

Past performance is not an indicator of future performance and current or future trends. The performance values refer to the net asset value and are calculated without the commission and costs incurred on issue, redemption or swapping (e.g. transaction and custody costs of the investor). The fund does not include the security of capital which is characteristic of a deposit with a bank or building society. The indications are based on figures denominated in USD. If this currency is different from the currency of the country in which the investor is resident, the return may increase or decrease as a result of currency fluctuations. Indices cannot be purchased directly.

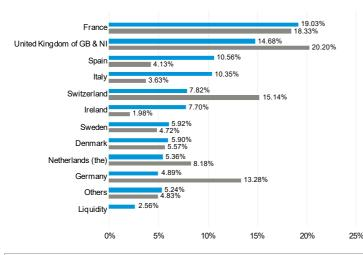
Before subscribing, please read the prospectus and the KIID which are available at www.gam.com or from your distributor.

Asset allocation

Top 10 holdings				
Name	% of Fund			
Novo Nordisk A/S	5.90			
UniCredit SpA	4.39			
Industria de Diseno Textil SA	4.33			
LVMH Moet Hennessy Louis Vuitton SE	4.11			
CaixaBank SA	3.99			
London Stock Exchange Group PLC	3.51			
Linde PLC	3.49			
Atlas Copco AB	3.46			
TotalEnergies SE	3.30			
Shell PLC	3.18			
Total	39.66			



Geographic breakdown



Key to charts and tables:

Fund: GAM Star European Equity Ordinary Hdg USD Acc Benchmark: MSCI Europe in USD Net Total Return

Allocations and holdings are subject to change. Geographic breakdown is classified using country of domicile. Past performance is not an indicator of future performance and current or future trends.

Glossary

Ongoing charge: the ongoing charge is a measure of the annual expenses incurred by a fund and is expressed as a percentage. It allows an accurate comparison of the costs of funds from different companies to be made.

companies to be indue. **Risk rating:** The summary risk indicator is a combination of a market risk measure and credit risk measure. The market risk measure is based on an annualized volatility measure , calculated over the last 5 years of history if available. Where 5 years' performance history is not available the data is supplemented by proxy fund, benchmark data or a simulated historical series as appropriate. This profile is determined using historical data, as such may not be a reliable indication for the future risk profile. The credit risk measure is assessing credit and concentration risk within the portfolio. The indicators are not guaranteed and may shift over time. The lowest category does not mean 'risk free'.

Important legal information

Sources: GAM, unless otherwise stated, (Where applicable and, unless otherwise noted, performance is shown net of fees, on a NAV to NAV basis) GAM has not independently verified the information form other sources and GAM gives no assurance, expressed or implied, as to whether such information is accurate, true or complete. This document is not infined for distribution to or use by persons or entering the information is accurate, true or complete. This document is not infined for distribution to be solely relied on in making an investment or other decision. This document thus is solely with the intermediary. Nothing contained therein constitutes investment, legal, tax or other advice, nor is it to be solely relied on in making as well as up and the price will depend on fluctuations in financial markets outside GAM's control. As a result an investor may not get back the amount invested. Past performance is not indicative of future performance and reference to a security is not a recommendation to buy or sell that security. Allocations and holdings are subject to change. The price of shares may go down as well as up deconsulting an independent finance and tax specials. The legal document prospectus, well as after consulting an independent finance and tax specials. The legal document is can infrained in Ard copy and free of charge from the addresses indicated below. Some of the sub-funds may not be registered on for the upstered under the US Securities Act of 1933, as amended (the "Securities Act)" and the funds avera to using an independent finance with early for the advise. The security is not a recommendation, certain GAM products are closed to all US investing. However, and a shares or units is a uppendent finance with the Discover 2009/86/EC. Management Company Act of 1940, as amended (the "Company Act"). Accordingly, such shares may not be effect, sold or distributed in the distributed in the integrate dunder the US fources. This material/presentation mentions on erestrate under the securities and thas or the

GAM Investments

Exchange AB, Linnégatan 9-11, SE-114 47 Stockholm or on the internet at www.gam.com. UK: As far as UCITS domiciled in Ireland described herein are recognised schemes under section 264 of the Financial Services and Markets Act 2000: Copies of the legal documents can be obtained in English, free of charge, from the Facilities Agent GAM Sterling Management Limited, 8 Finsbury Circus, London EC2M 7GB (authorised and regulated by the FCA) or on the internet at www.gam.com. Investments in the funds are not protected by the Financial Services Compensation Scheme. ITALY: This document is destined exclusively for internal use by intermediaries appointed by GAM and/or institutional or qualified investors and shall not be passed on to third parties. Particularly, this document shall not be used as advertising material for public distribution or any other kind of public offering of the funds, their sub-funds or share categories. The Prospectus, the Key Investor Information Document - KIID, the annual, the semi-annual reports as well as the subscription form and the Italian distribution partners'list of each subfund are not included in the above mentioned restriction. The English version of the prospectus and the Italian version of the KIDC can be obtained, free of charge, on the internet at www.gam.com. ASIA PACIFIC: In other countries in Asia Pacific, this material should only be distributed in accordance with the applicable laws in the relevant jurisdiction. HONG KONG: In Hong Kong, this material is restricted to professional investors (as defined in the Securities and Futures Ordinance (Cap 571)) only. JAPAN: In Japan, the funds in the elevant public/publicy pursuant to the Einancial Instruments and Exchange Law (the FIEL). Therefore, none of the Shares of the funds mentioned herein may be solicited in Japan or to residents in Japan about the funds mentioned herein. SINGAPORE: In Singapore, this material is limited to institutional investors (as defined in the Securities and Futures Act (Cap.289)) ('SFA') only and does