AZ BOND GLOBAL MACRO BOND



LU2085665474

SHARE CLASS: BAZ FUND (DIS) Unless otherwise stated, all data as of the end of April 2024

FUND OVERVIEW

The Fund aims to achieve yield income and capital appreciation by investing mainly in Fund Category floating- and fixed-rate debt securities and debt obligations of government, Fund Sub-Category government-related and corporate issuers including subordinated bonds and corporate hybrids, mainly issued by issuers headquartered in OECD member countries, Share Class Launch Date adopting a multi-strategy, absolute return approach via directional, relative value and Fund Base Currency hedging positions. The Fund will use a top down framework to invest in debt securities as Share Class Currency well as long and short strategies in FX, rates and credit. Derivatives, ETFs and UCIs may Management Style be used for both tactical reasons and hedging purposes. The Fund's base currency is Domicile EUR. The currency exposure is not systematically hedged.

KEY FACTS

Fixed Income **Thematic** 2020 2020 FUR **EUR** Active Luxembourg Fund Type **UCITS** LU2085665474 ISIN Bloomberg Ticker AZGMBBA LX Equity Investor Type Retail **NAV Frequency** Daily EUR 610 mln AUM

GROWTH OF HYPOTHETICAL 1,000



Performances are displayed in the reference currency of the unit class, and is calculated on the basis of the Net Asset Value (NAV). The NAV is net of all fees, excluding only the commissions and costs incurred on the issue and redemption of units, or any taxes that may be levied. Past performance is not an indicator of current or future results.

HISTORICAL PERFORMANCE

2019	2020	2021	2021 2022		YTD				
	9.81%	0.66%	-5.53%	6.83%	0.16%				

The figures shown relate to past performance. Past performance is not a reliable indicator of current or future results and should not be the sole factor of consideration when selecting a product or strategy.

PORTFOLIO MANAGERS & ADVISORS

INTESA SANPAOLO 5.017% 14-26/06/2024

Giovanni Matteucci (Lugano)

TOP TEN HOLDINGS	
NEW MILLENNIUM AUG CORP BD-I	2.2%
ICCREA BANCA SPA 19-28/11/2029 FRN	1.9%
ISHARES JPM USD EM BND EUR-H	1.9%
NEW MILLENNIUM AUG HIGH QU-I	1.5%
ISHARES USD CORP BOND USD A	1.5%
BANCA POP SONDRI 23-26/09/2028 FRN	1.4%
BAYER AG 23-25/09/2083 FRN	1.4%
EURO BK RECON&DV 5% 21-27/01/2025	1.4%
AIR FRANCE-KLM 1.875% 20-16/01/2025	1.3%

ESG OVERVIEW

Overall ESG Rating



1 1%

FFES AND CHARGES

I LES AND CHARGES	
Max Entry Fees	0%
Management Fees	1.20%
Max Exit Fees	2.50%
Performance Fees	No

FIXED INCOME METRICS

Portfolio Yield To Maturity (EUR)	4.75%
Portfolio Duration	3.30
Average Credit Rating	BBB-

ROLLING PERIOD PERFORMANCE

1M	3M	6M	1Y	3Y	5Y
-0.91%	-0.42%	5.02%	5.19%	0.13%	

Share Class performance is calculated on the Net Asset Value (NAV) basis, with income reinvested, net of fees.

KEY RISKS

Currency Risk: Risks associated with with fluctuations in exchange rates having an impact on the value of the investment when the fund invests in other currencies.

Mortgage Risk: Risks associated with investing in mortgage-backed securities (MBS) - or in asset-backed securities (ABS). Some borrowers may fail to meet their mortgage obligations, or the collateral underlying the financing of MBS may collapse. Enforcement of existing rights against underlying or collateral assets can be difficult. An investing fund may face extension risk and prepayment risk which are types of interest-rate risk.

Valuation Risk: Risks that the Fund administrator produces an incorrect appraisal of the investments in the Fund and its total net asset value.

For full disclosures on all key risks, please refer to the Key Investor Information Document (KID).

SYNTHETIC RISK & REWARD INDICATOR

Synthetic risk and reward indicator based on the volatility of the share class of the previous 5 years.

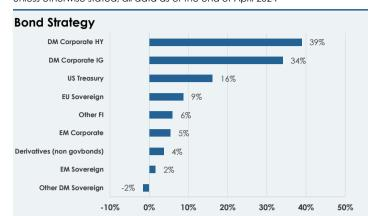
1 2 3 4 5 6 7
For more details, please refer to the Key Investor Information Document (KID).

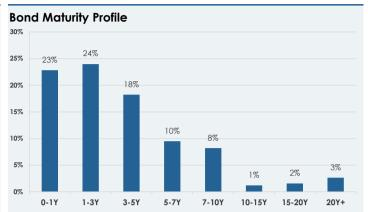
AZ BOND GLOBAL MACRO BOND

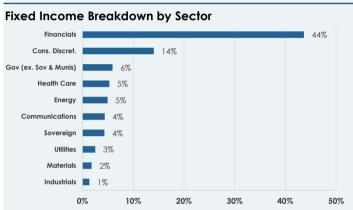


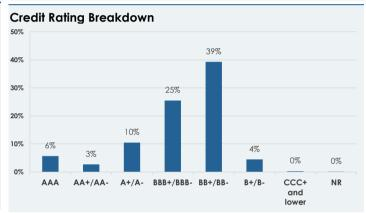
LU2085665474

SHARE CLASS: BAZ FUND (DIS) Unless otherwise stated, all data as of the end of April 2024









AVAILABLE SHARE CLASSES

ISIN	Class	Curr	Share	Max Entry Fees	Ongoing Charges	Max Exit Fees	Min Inv	Launch Date	Inv Type	Hedged
LU2081249430	ACC	EUR	AINSTITUTIONAL EURO	2.00%	1.55%	0%	250,000	17/02/2020	Institutional	No
LU2081249513	DIS	EUR	AINSTITUTIONAL EURO	2.00%	1.50%	0%	250,000		Institutional	No
LU2081249604	ACC	USD	AINSTITUTIONAL USD	2.00%	1.50%	0%	250,000	21/10/2021	Institutional	Yes
LU2081249786	DIS	USD	AINSTITUTIONAL USD	2.00%	1.50%	0%	250,000		Institutional	Yes
LU2085663008	ACC	EUR	AAZ FUND (ACC)	2.00%	2.75%	0%	10,000	17/02/2020	Retail	No
LU2085663859	ACC	EUR	BAZ FUND (ACC)	0%	2.74%	2.50%	10,000	03/04/2020	Retail	No
LU2085664584	DIS	EUR	AAZ FUND (DIS)	2.00%	2.75%	0%	10,000	03/04/2020	Retail	No
LU2085665474	DIS	EUR	BAZ FUND (DIS)	0%	2.74%	2.50%	10,000	03/04/2020	Retail	No
LU2085666282	ACC	USD	AAZ FUND USD (ACC)	2.00%	2.04%	0%	10,000	18/07/2023	Retail	Yes
LU2085666795	DIS	USD	AAZ FUND USD (DIS)	2.00%	2.05%	0%	10,000		Retail	Yes
LU2582523499	ACC	USD	P USD (ACC)	2.00%	0.79%	0%	10,000	03/05/2023	Institutional	Yes

Disclosure

This fund does not promote environmental and/or social characteristics within the meaning of Article 8(1) or 9(1) of the SFDR Regulation. The ESG rating of the fund is reported for informative purposes only. Legend: 4 green leaves = AAA; 3 green leaves = AA; 2 green leaves = AA; 1 green leave = BBB; 1 grey leave = BB, B, CCC or rating not available.

The value of investment interests can fall as well as rise. Any capital invested may be at risk and you may not get back some or all of your original capital. The value of investments and any income is not guaranteed and can go down as well as up and may be affected by exchange rate fluctuations. This means that an investor may not get back the amount invested.

The source of sectoral classification used in Breakdown by Sector chart is the Bloomberg Industry Classification Systems (BICS)

The label "Derivatives (non govbonds)" includes all the derivatives other than those with government bonds as underlying and those used for currency hedging purposes.

Notices
This is a marketing document intended for informational and/or marketing purposes only, and is only intended for persons residing in jurisdictions where the relevant funds are authorised for distribution or where no such authorisation is required. This document is confidential and is only intended for use by the person(s) to whom it was delivered. This document may not be reproduced (in whole or in part) nor may it be delivered, provided, sent, or in any other way made accessible to any other person without the prior written approval of Azimut Investments S.A. Unless the subscribe to, or sell any currency, funds, products or financial instruments, is made any investment or to particular trading strategy in any jurisdiction where such on offer or a solicitation now person to whom it would be unlowful to make such an offer or invitation. Azimut Investments S.A. assumes no responsibility for the correctness of the data, information and opinions contained in this document, and be authorised, or to any inaccuracies or possible errors. The data and information inside in this document and or for the correctness of the data, information and opinions contained in this document, and Azimut Investments S.A. as to date and unlocated in this document and a Azimut Investments S.A. as to desire or the made of the data and information. Therefore, while Azimut Investments S.A. has token every reasonable measure to ensure that this information meets the requirements of reliability, correctness, accuracy and relevance, the updates and/or corrections applied. This document may refer to the past performance of investments, Past performance is not an indicator of current or future results. The value of your investment on decrease or year application of your original capital. In addition, any performance is not an indicator of current or future results. The value of your investment on decrease or year application of your original capital. In addition, any performance is not an indicator of current or future results. The value