AZ EQUITY GLOBAL INFRASTRUCTURE



LU1621768206

SHARE CLASS: AAZ FUND USD (ACC)

Unless otherwise stated, all data as of the end of April 2024

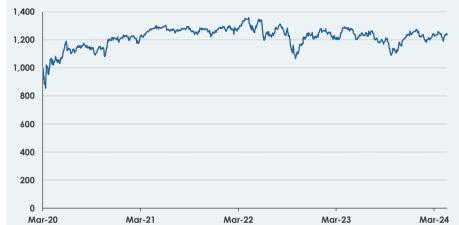
FUND OVERVIEW

The Fund aims to achieve capital appreciation through an active management of Fund Category equity and equity-related securities of companies of any capitalization having their Fund Sub-Category main business activity in the infrastructure sector, with no geographic restrictions. Fund Launch Date Derivatives may be used for tactical asset allocation. The Fund's base currency is EUR. Share Class Launch Date The currency exposure is not systematically hedged.

KEY FACTS

Equity **Thematic** 2017 2017 Fund Base Currency FUR Share Class Currency USD Management Style Active Domicile Luxembourg Fund Type **UCITS** LU1621768206 ISIN Bloomberg Ticker AZGIAAU LX Equity Investor Type Retail **NAV Frequency** Daily USD 239 mln AUM

GROWTH OF HYPOTHETICAL 1,000



Performances are displayed in the reference currency of the unit class, and is calculated on the basis of the Net Asset Value (NAV). The NAV is net of all fees, excluding only the commissions and costs incurred on the issue and redemption of units, or any taxes that may be levied. Past performance is not an indicator of current or future results.

HISTORICAL PERFORMANCE

2019	2020	2021	2022	2023	YTD			
	21.62%	5.51%	-5.19%	3.33%	-1.79%			

The figures shown relate to past performance. Past performance is not a reliable indicator of current or future results and should not be the sole factor of consideration when selecting a product or strategy.

ROLLING PERIOD PERFORMANCE

1M	3M	6M	1Y	3Y	5Y
-1.84%	0.11%	8.58%	-3.97%	-3.64%	

Share Class performance is calculated on the Net Asset Value (NAV) basis, with income reinvested, net of fees.

KEY RISKS

Systematic Market Risk: Risk of circumstances such as an economic shock or political instability on the market in which the Fund invests causing a loss of value for all investments in the Fund.

ESG Strategy Risk: Risks associated with investment policies that take an ESG approach. The use of ESG criteria can affect the performance of a Sub-fund, which may, therefore, differ from that of other Sub-funds with similar investment policies but which do not take ESG criteria into account.

Derivative Risk: Risk associated with derivatives which may be subject to unexpected movements or expose the Sub-fund to losses significantly greater than the cost of the derivative.

For full disclosures on all key risks, please refer to the Key Investor Information Document (KID).

PORTFOLIO MANAGERS & ADVISORS

Matteo Facchi (Luxembourg)

TOP TEN HOLDINGS	
VERIZON COMMUNICATIONS INC	5.1%
NEXTERA ENERGY INC	4.8%
ENBRIDGE INC	4.5%
AT&T INC	4.0%
T-MOBILE US INC	3.2%
NATIONAL GRID PLC	2.9%
SEMPRA	2.8%
DUKE ENERGY CORP	2.5%
DEUTSCHE TELEKOM AG-REG	2.4%
ENEL SPA	2.3%

ESG OVERVIEW

Document (KID).

Overall ESG Rating

- N		*
	D	
\sim	_	\neg

FEES AND CHARGES

Max Entry Fees	2.00%
Management Fees	1.65%
Max Exit Fees	0%
Performance Fees	Yes

SYNTHETIC RISK & REWARD INDICATOR

Synthetic risk and reward indicator based on the volatility of the share class of the previous 5

yours.									
1 2		3	4	5	6	7			
For more details, please refer to the Key Investor Information									

+ 352 26 63 81 1 www.azimutinvestments.com info@azimutinvestments.com

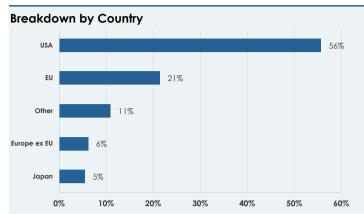
AZ EQUITY GLOBAL INFRASTRUCTURE

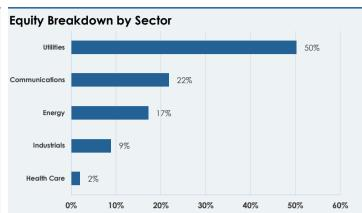


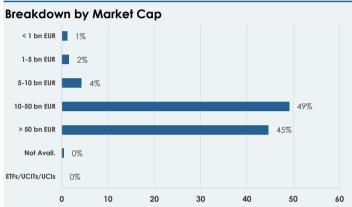
LU1621768206

SHARE CLASS: AAZ FUND USD (ACC)

Unless otherwise stated, all data as of the end of April 2024









AVAILABLE SHARE CLASSES

7 TO THE COLUMN THE CO										
ISIN	Class	Curr	Share	Max Entry Fees	Ongoing Charges	Max Exit Fees	Min Inv	Launch Date	Inv Type	Hedged
LU1621767737	ACC	EUR	AAZ FUND (ACC)	2.00%	3.74%	0%	1,500	25/09/2017	Retail	No
LU1621767810	DIS	EUR	AAZ FUND (DIS)	2.00%	3.74%	0%	1,500	25/09/2017	Retail	No
LU1621767901	ACC	EUR	BAZ FUND (ACC)	0%	3.74%	2.50%	1,500	25/09/2017	Retail	No
LU1621768115	DIS	EUR	BAZ FUND (DIS)	0%	3.74%	2.50%	1,500	26/09/2017	Retail	No
LU1621768206	ACC	USD	AAZ FUND USD (ACC)	2.00%	3.10%	0%	1,500	13/03/2020	Retail	No
LU1621768388	DIS	USD	AAZ FUND USD (DIS)	2.00%	3.08%	0%	1,500		Retail	No
LU1621768545	ACC	EUR	AAZ FUND TW (ACC)	5.00%	3.08%	0%	1,500		Retail	No
LU1621768891	ACC	EUR	BAZ FUND TW (ACC)	0%	3.08%	4.00%	1,500		Retail	No
LU1621768974	ACC	USD	AAZ FUND TW USD	5.00%	3.08%	0%	1,500		Retail	No
LU1621769352	ACC	USD	BAZ FUND TW USD	0%	3.08%	4.00%	1,500		Retail	No
LU2384288077	ACC	EUR	AINSTITUTIONAL EURO	2.00%	2.02%	0%	250,000	10/06/2022	Institutional	No

Disclosure

This fund promotes environmental and/or social characteristics within the meaning of Article 8(1) of the SFDR Regulation, and is required to maintain an overall ESG rating of at least BBB at portfolio level. The ESG rating is based on MSCI ESG Research data and methodology, Legend: 4 green leaves = AAA; 3 green leaves = AA; 2 green leaves = A; 1 green leave = BBB; 1 grey leave = BB, B, CCC or rating not available.

The value of investment interests can fall as well as rise. Any capital invested may be at risk and you may not get back some or all of your original capital. The value of investments and any income is not guaranteed and can go down as well as up and may be affected by exchange rate fluctuations. This means that an investor may not get back the amount invested.

The source of sectoral classification used in Breakdown by Sector chart is the Bloomberg Industry Classification Systems (BICS).

Notices
This is a marketing document intended for informational and/or marketing purposes only, and is only intended for persons residing in jurisdictions where the relevant funds are authorised for distribution or where no such authorisation is required. This document is confidential and is only intended for use by the person(s) to whom it was delivered. This document may not be reproduced (in whole or in part) nor may it be delivered, provided, sent, or in any other way made accessible to any other person without the prior written approval of Azimut Investments S.A. Unless the subscribe to, or sell any currency, funds, products or financial instruments, is made any investment or to particular trading strategy in any jurisdiction where such on offer or solicitation would be unlowful to make such an offer or invitation. Azimut Investments S.A. assumes no responsibility for the correctness of the data, information and opinions contained in this document, and be authorised, or to any inaccuracies or possible errors. The data and information edit in this document and opinions contained in this document, and Azimut Investments S.A. as to the expert reasonable measure to ensure that this information made is the requirements of reliability for any inaccuracies in the content of such information. Therefore, while Azimut Investments S.A. has token every reasonable measure to ensure that this information meets the requirements of reliability, correctness, accuracy and relevance, the updates and/or corrections applied. This document may refer to the past performance of investments, Past performance is not an indicator of current or future results. The value of your investment on decrease or increase. Any capital investment is any to apply any only expert and a proposed prop