# AZ EQUITY BRAZIL TREND



LU2097822782

### SHARE CLASS: AAZ FUND USD (ACC)

Unless otherwise stated, all data as of the end of March 2024

#### **FUND OVERVIEW**

The Fund aims to achieve capital appreciation by investing mainly in equity and equity- Fund Category related securities of companies of any market capitalization incorporated or having Fund Sub-Category their principal business activities in Brazil. The Fund's base currency is USD. The currency Fund Launch Date exposure is not systematically hedged.

#### **KEY FACTS**

Equity **Emerging Markets** 2020 Share Class Launch Date 2020 Fund Base Currency USD Share Class Currency USD Management Style Active Domicile Luxembourg Fund Type **UCITS** LU2097822782 ISIN Bloomberg Ticker AZEBTAA LX Equity Investor Type Retail **NAV Frequency** Daily USD 46 mln AUM

#### **GROWTH OF HYPOTHETICAL 1,000**



Performances are displayed in the reference currency of the unit class, and is calculated on the basis of the Net Asset Value (NAV). The NAV is net of all fees, excluding only the commissions and costs incurred on the issue and redemption of units, or any taxes that may be levied. Past performance is not an indicator of current or future results.

#### HISTORICAL PERFORMANCE

	2019	2020	2021	2022	2023	YTD				
		39.77%	-22.63%	-1.88%	21.00%	-3.34%				

The figures shown relate to past performance. Past performance is not a reliable indicator of current or future results and should not be the sole factor of consideration when selecting a product or strategy.

#### **ROLLING PERIOD PERFORMANCE**

1M	3M	6M	1Y	3Y	5Y
-0.42%	-3.34%	9.98%	25.05%	0.91%	

Share Class performance is calculated on the Net Asset Value (NAV) basis, with income reinvested, net of fees.

#### **KEY RISKS**

**Concentration Risk:** Risks when the Sub-fund invests heavily in a company, sector or country that is significantly affected by an adverse event, its unit price may fall.

**Emerging Market Risk:** Risks associated with investing in emerging markets. Due to their political instability, the volatility of the exchange rate of their currencies, and the limited number of investment opportunities, the risk of these markets is greater than in countries considered as developed.

**Systematic Market Risk:** Risk of circumstances such as an economic shock or political instability on the market in which the Fund invests causing a loss of value for all investments in the Fund

For full disclosures on all key risks, please refer to the Key Investor Information Document (KID).

#### **PORTFOLIO MANAGERS & ADVISORS**

Joao Mamede (Sao Paolo)

TOP TEN HOLDINGS	
CIA SANEAMENTO BASICO DE SP	6.3%
BANCO DO BRASIL S.A.	6.2%
BANCO BTG PACTUAL SA-UNIT	5.6%
AZ QUEST BAYES SIS ACOES FIA	5.1%
CIELO SA	4.6%
GPS PARTICIPACOES E EMPREEND	4.2%
CENTRAIS ELETRICAS BRASILIER	4.0%
NU HOLDINGS LTD/CAYMAN ISL-A	3.8%
SMARTFIT - ORDINARY	3.4%
VIBRA ENERGIA SA	3.3%

#### **ESG OVERVIEW**

Document (KID).

Overall ESG Rating



Management Fees 2.00%

Max Exit Fees 0%

Performance Fees Yes

#### SYNTHETIC RISK & REWARD INDICATOR

Synthetic risk and reward indicator based on the volatility of the share class of the previous 5

yours.								
1	2	3	4	5	6	7		
For more details, please refer to the Key Investor Information								

+ 352 26 63 81 1 www.azimutinvestments.com info@azimutinvestments.com

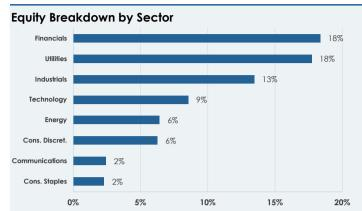
## **AZ EQUITY BRAZIL TREND**



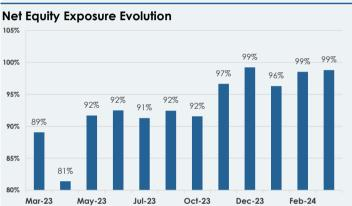
LU2097822782

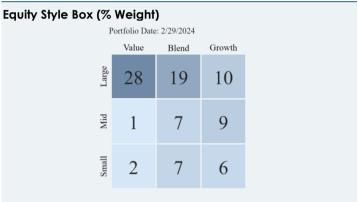
#### SHARE CLASS: AAZ FUND USD (ACC)

Unless otherwise stated, all data as of the end of March 2024









#### **AVAILABLE SHARE CLASSES**

TOTAL OF COLUMN TO THE COLUMN										
ISIN	Class	Curr	Share	Max Entry Fees	Ongoing Charges	Max Exit Fees	Min Inv	Launch Date	Inv Type	Hedged
LU2097822436	ACC	EUR	AAZ FUND (ACC)	2.00%	3.81%	0%	1,500	07/05/2020	Retail	No
LU2097822519	ACC	EUR	BAZ FUND (ACC)	0%	3.81%	2.50%	1,500	13/05/2020	Retail	No
LU2097822600	ACC	EUR	A PLATFORMS (EURO)	2.00%	3.49%	0%	1,500	16/10/2020	Retail	No
LU2097822782	ACC	USD	AAZ FUND USD (ACC)	2.00%	3.13%	0%	1,500	16/03/2020	Retail	No
LU2097822865	ACC	USD	A PLATFORMS (USD)	2.00%	5.32%	0%	1,500	16/10/2020	Retail	No
LU2097822949	ACC	EUR	AINSTITUTIONAL EURO	2.00%	2.01%	0%	250,000	16/10/2020	Institutional	No
LU2097823087	ACC	USD	A INSTITUTIONAL USD	2.00%	1.85%	0%	250,000	17/02/2020	Institutional	No

#### Disclosure

This fund does not promote environmental and/or social characteristics within the meaning of Article 8(1) or 9(1) of the SFDR Regulation. The ESG rating of the fund is reported for informative purposes only, Legend: 4 green leaves = AAA; 3 green leaves = AA; 2 green leaves = A; 1 green leave = BBB; 1 grey leave = BB, B, CCC or rating not available.

The value of investment interests can fall as well as rise. Any capital invested may be at risk and you may not get back some or all of your original capital. The value of investments and any income is not guaranteed and can go down as well as up and may be affected by exchange rate fluctuations. This means that an investor may not get back the amount invested.

The source of sectoral classification used in Breakdown by Sector chart is the Bloomberg Industry Classification Systems (BICS)

Notices

This is a marketing document intended for informational and/or marketing purposes only, and is only intended for persons residing in jurisdictions where the relevant funds are authorised for distribution or where no such authorisation is required. This document is confidential and is only intended for use by the person(s) to whom it was delivered. This document and in the produced (in whole or in part) nor may it be delivered, provided, sent, or in any other way made accessible to any other person without the prior written approval of Azimut Investments S.A. as of the date of issue. This document adventures stated, this document reflects the opinion of Azimut Investments S.A. as of the date of issue. This document and one of the date of issue. This document of the or a solicitation to purchase, subscribe to, or sell any currency, funds, products or financial instruments, to make any investment, or to participate in any particular trading strategy in any jurisdiction where such an offer or solicitation. Azimut Investments S.A. as one offer or invitation. Azimut Investments S.A. as the eld isable for any omissions, inaccuracies or possible errors. The data and information contained in this document may come from third-party sources, either in whole or in part, and Azimut Investments S.A. as shall consequently bear no liability for any inaccuracies in the content of such information. Therefore, while Azimut Investments S.A. has the every reasonable measure to ensure that this information meets the requirements of reliability, correctness, accuracy and relevance, the information itself is provided without any guarantee of any kind. Azimut Investments S.A. has the injet to madify the contents of this document at any time and at its sole discretion, without, however, assuming any obligations or guarantees for the information itself is provided without any guarantee of any kind. Azimut Investments S.A. has the fight to madify the contents of this document and visit in advance and expenses charged upon the iso