AZ EQUITY CHINA



LU2097828714

SHARE CLASS: BAZ FUND (ACC)

Unless otherwise stated, all data as of the end of March 2024

FUND OVERVIEW

The Fund aims to achieve capital appreciation by investing a minimum of 80% of its Fund Category assets in equity and equity-related securities of companies of any market capitalization Fund Sub-Category incorporated or having their principal business activities in the Greater China region Fund Launch Date (China, Hong Kong, Macau, Taiwan). Derivatives may be used for tactical asset Share Class Launch Date allocation. The Fund's base currency is USD. The currency exposure is not hedged.

KEY FACTS

Equity **Emerging Markets** 2020 2020 Fund Base Currency USD Share Class Currency **EUR** Management Style Active Domicile Luxembourg Fund Type **UCITS** LU2097828714 ISIN Bloomberg Ticker AZAECBA LX Equity Investor Type Retail **NAV Frequency** Daily EUR 458 mln AUM

PORTFOLIO MANAGERS & ADVISORS

Yong Li Shan (Singapore) Stefano Chao (Hong Kong)

| TOP TEN HOLDINGS | |
|------------------------------|------|
| TENCENT HOLDINGS LTD | 4.5% |
| MEITUAN-CLASS B | 3.6% |
| ALIBABA GROUP HOLDING LTD | 3.4% |
| HAIER SMART HOME CO LTD-A | 2.7% |
| CHINA MERCHANTS BANK-A | 2.6% |
| XIAOMI CORP-CLASS B | 2.5% |
| ZIJIN MINING GROUP CO LTD-H | 2.3% |
| PETROCHINA CO LTD-H | 2.1% |
| BANK OF CHINA LTD-H | 2.0% |
| CHINA PETROLEUM & CHEMICAL-H | 1.9% |

ESG OVERVIEW

Overall ESG Rating



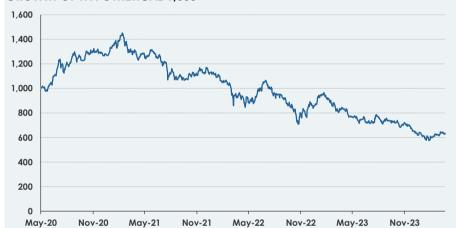
FEES AND CHARGES Max Entry Fees Management Fees 1 80% Max Exit Fees 2.50% Performance Fees Yes

SYNTHETIC RISK & REWARD INDICATOR

Synthetic risk and reward indicator based on the volatility of the share class of the previous 5 years.

For more details, please refer to the Key Investor Information Document (KID).

GROWTH OF HYPOTHETICAL 1,000



Performances are displayed in the reference currency of the unit class, and is calculated on the basis of the Net Asset Value (NAV). The NAV is net of all fees, excluding only the commissions and costs incurred on the issue and redemption of units, or any taxes that may be levied. Past performance is not an indicator of current or future results.

HISTORICAL PERFORMANCE

| 2019 | 2020 | 2021 | 2022 | 2023 | YTD |
|------|--------|---------|---------|---------|--------|
| | 27.35% | -12.04% | -22.26% | -26.26% | -1.09% |

The figures shown relate to past performance. Past performance is not a reliable indicator of current or future results and should not be the sole factor of consideration when selecting a product or

ROLLING PERIOD PERFORMANCE

| 1M | 3M | 6M | 1Y | 3Y | 5Y |
|-------|--------|---------|---------|---------|----|
| 1.90% | -1.09% | -12.93% | -24.78% | -50.84% | |

Share Class performance is calculated on the Net Asset Value (NAV) basis, with income reinvested, net of fees

Concentration Risk: Risks when the Sub-fund invests heavily in a company, sector or country that is significantly affected by an adverse event, its unit price may fall.

Currency Risk: Risks associated with with fluctuations in exchange rates having an impact on the value of the investment when the fund invests in other currencies.

Systematic Market Risk: Risk of circumstances such as an economic shock or political instability on the market in which the Fund invests causing a loss of value for all investments in the Fund.

For full disclosures on all key risks, please refer to the Key Investor Information Document (KID).

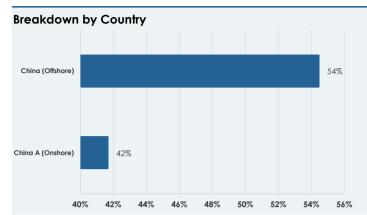
AZ EQUITY CHINA

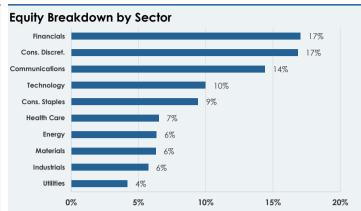


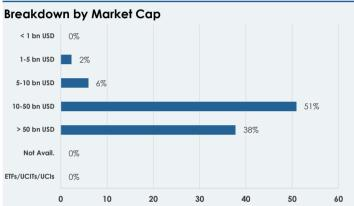
LU2097828714

SHARE CLASS: BAZ FUND (ACC)

Unless otherwise stated, all data as of the end of March 2024









AVAILABLE SHARE CLASSES

| ISIN | Class | Curr | Share | Max Entry Fees | Ongoing Charges | Max Exit Fees | Min Inv | Launch Date | Inv Type | Hedged |
|--------------|-------|------|---------------------|----------------|-----------------|---------------|---------|-------------|---------------|--------|
| LU2097828474 | ACC | EUR | AINSTITUTIONAL EURO | 2.00% | 2.04% | 0% | 250,000 | 15/12/2020 | Institutional | No |
| LU2097828557 | ACC | USD | AINSTITUTIONAL USD | 2.00% | 2.04% | 0% | 250,000 | 17/02/2020 | Institutional | No |
| LU2097828631 | ACC | EUR | AAZ FUND (ACC) | 2.00% | 4.01% | 0% | 1,500 | 07/05/2020 | Retail | No |
| LU2097828714 | ACC | EUR | BAZ FUND (ACC) | 0% | 4.01% | 2.50% | 1,500 | 07/05/2020 | Retail | No |
| LU2097828805 | ACC | USD | AAZ FUND USD (ACC) | 2.00% | 3.37% | 0% | 1,500 | 25/03/2020 | Retail | No |

Disclosure

This fund does not promote environmental and/or social characteristics within the meaning of Article 8(1) or 9(1) of the SFDR Regulation. The ESG rating of the fund is reported for informative purposes only. Legend: 4 green leaves = AAA; 3 green leaves = AA; 2 green leaves = A; 1 green leave = BBB; 1 grey leave = BB, B, CCC or rating not available

The value of investment interests can fall as well as rise. Any capital invested may be at risk and you may not get back some or all of your original capital. The value of investments and any income is not guaranteed and can go down as well as up and may be affected by exchange rate fluctuations. This means that an investor may not get back the amount invested

The source of sectoral classification used in Breakdown by Sector chart is the Bloomberg Industry Classification Systems (BICS).

Notices

This is a marketing document intended for informational and/or marketing purposes only, and is only intended for persons residing in jurisdictions where the relevant funds are authorised for distribution or where no such authorisation is required. This document may not be reproduced [in whole or in part] nor may it be delivered, provided, sent, or in any other way made accessible to any other person without the prior written approval of Azimut Investments S.A. Unless otherwise stated, this document reflects the opinion of Azimut Investments S.A. as of the date of issue. This document does not constitute an offer nor a solicitation to purchase, subscribe to, or sell any currency, funds, products or financial instruments, to make any investment or to participate in any particular trading strategy in any jurisdiction where such an offer or solicitation would not be authorised, or to any person to whom it would be unlawful to make such an offer or invitation. Azimut Investments S.A. assumes no responsibility for the correctness of the data, information and opinions contained in this document may come from third-party sources, either in whole or in part, and Azimut Investments S.A. shall consequently bear on a liability for any correctness or possible errors. The data and information contained in this document may come from third-party sources, either in whole or in part, and Azimut Investments S.A. shall consequently bear on a liability for any correctness, occuracy and relevance, the information itself is provided without any guarantee of any kind. Azimut Investments S.A. has the right to make use the variety of the correctness, occuracy and relevance, the information itself is provided without any guarantee of any kind. Azimut Investments S.A. has the right to make the information itself is provided without any guarantee of any kind. Azimut Investments S.A. has the right to make the information itself is provided without any guarantee of any kind. Azimut Investments S.A. has the right to make the informa