AZ EQUITY BORLETTI GLOBAL LIFESTYLE



LU2097828987

SHARE CLASS: AINST EURO (ACC)

Unless otherwise stated, all data as of the end of April 2024

FUND OVERVIEW

The Fund aims to achieve capital appreciation by investing mainly in equity and equity-Fund Category related securities of global companies of any market capitalization having their Fund Sub-Category principal activities in consumer and consumer-related sectors with an active stock Fund Launch Date picking driven by investment factors such as growth, quality and profitability. The Fund Share Class Launch Date has no geographical restrictions. Derivatives may be used for tactical asset allocation. Fund Base Currency The Fund's base currency is EUR. The currency exposure is not hedged.

KEY FACTS

Equity **Thematic** 2020 2020 FUR Share Class Currency **EUR** Management Style Active Domicile Luxembourg Fund Type **UCITS** LU2097828987 ISIN Bloomberg Ticker AZBGAIE LX Equity Investor Type Institutional **NAV Frequency** Daily EUR 199 mln AUM

GROWTH OF HYPOTHETICAL 1,000



Performances are displayed in the reference currency of the unit class, and is calculated on the basis of the Net Asset Value (NAV). The NAV is net of all fees, excluding only the commissions and costs incurred on the issue and redemption of units, or any taxes that may be levied. Past performance is not an indicator of current or future results.

HISTORICAL PERFORMANCE

| | | _ | | | |
|-----------|--------|--------|---------|--------|-------|
| 2019 2020 | | 2021 | 2022 | 2023 | YTD |
| | 18.40% | 15.93% | -21.26% | 15.82% | 8.55% |

The figures shown relate to past performance. Past performance is not a reliable indicator of current or future results and should not be the sole factor of consideration when selecting a product or strategy.

ROLLING PERIOD PERFORMANCE

| 1M | 3M | 6M | 1Y | 3Y | 5Y | |
|--------|-------|--------|-------|-------|----|--|
| -1.88% | 5.78% | 15.92% | 5.78% | 7.21% | | |

Share Class performance is calculated on the Net Asset Value (NAV) basis, with income reinvested, net of fees.

KEY RISKS

Systematic Market Risk: Risk of circumstances such as an economic shock or political instability on the market in which the Fund invests causing a loss of value for all investments in the Fund.

ESG Strategy Risk: Risks associated with investment policies that take an ESG approach. The use of ESG criteria can affect the performance of a Sub-fund, which may, therefore, differ from that of other Sub-funds with similar investment policies but which do not take ESG criteria into account.

Concentration Risk: Risks when the Sub-fund invests heavily in a company, sector or country that is significantly affected by an adverse event, its unit price may fall.

For full disclosures on all key risks, please refer to the Key Investor Information Document (KID).

PORTFOLIO MANAGERS & ADVISORS

Giuseppe Pastorelli (Milan) Borletti Management Ltd (London)

| TOP TEN HOLDINGS | |
|------------------------------|------|
| AMAZON.COM INC | 6.8% |
| NESTLE SA-REG | 5.7% |
| HEINEKEN NV | 5.3% |
| LVMH MOET HENNESSY LOUIS VUI | 4.9% |
| ALPHABET INC-CL A | 4.6% |
| PROCTER & GAMBLE CO/THE | 4.2% |
| VISA INC-CLASS A SHARES | 4.0% |
| ACCOR SA | 3.9% |
| COMPASS GROUP PLC | 3.9% |
| META PLATFORMS INC-CLASS A | 3.5% |

ESG OVERVIEW

Overall ESG Rating

| P, P |
|------|
| |

FEES AND CHARGES

| Max Entry Fees | 2.00% |
|------------------|-------|
| Management Fees | 1.00% |
| Max Exit Fees | 0% |
| Performance Fees | Yes |
| | |

SYNTHETIC RISK & REWARD INDICATOR

Synthetic risk and reward indicator based on the volatility of the share class of the previous 5 years.

For more details, please refer to the Key Investor Information Document (KID).

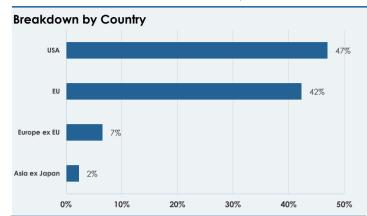
AZ EQUITY BORLETTI GLOBAL LIFESTYLE

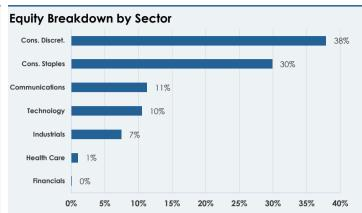


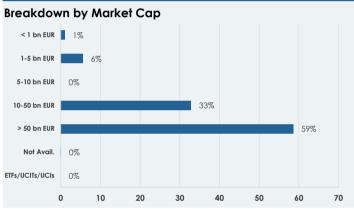
LU2097828987

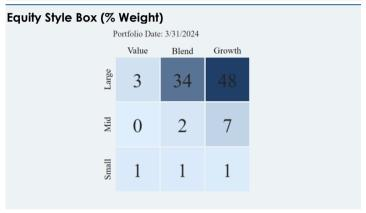
SHARE CLASS: AINST EURO (ACC)

Unless otherwise stated, all data as of the end of April 2024









AVAILABLE CHARE CLACCEC

| AVAILABLE SHARE CLASSES | | | | | | | | | | | |
|-------------------------|--------------|-------|------|---------------------|----------------|-----------------|---------------|---------|-------------|---------------|--------|
| | ISIN | Class | Curr | Share | Max Entry Fees | Ongoing Charges | Max Exit Fees | Min Inv | Launch Date | Inv Type | Hedged |
| | LU2097828987 | ACC | EUR | AINSTITUTIONAL EURO | 2.00% | 2.01% | 0% | 250,000 | 17/02/2020 | Institutional | No |
| | LU2097829019 | ACC | USD | AINSTITUTIONAL USD | 2.00% | 2.01% | 0% | 250,000 | 06/08/2020 | Institutional | No |
| | LU2097829100 | ACC | EUR | AAZ FUND (ACC) | 2.00% | 4.30% | 0% | 1,500 | 07/05/2020 | Retail | No |
| | LU2097829282 | ACC | EUR | BAZ FUND (ACC) | 0% | 4.30% | 2.50% | 1,500 | 12/05/2020 | Retail | No |
| | LU2097829365 | ACC | USD | AAZ FUND USD (ACC) | 2.00% | 3.66% | 0% | 1,500 | 12/04/2023 | Retail | No |
| | LU2582523655 | ACC | USD | P USD (ACC) | 2.00% | 0.69% | 0% | 1,500 | 03/05/2023 | Institutional | No |

This fund promotes environmental and/or social characteristics within the meaning of Article 8(1) of the SFDR Regulation, and is required to maintain an overall ESG rating of at least BBB at portfolio level. The ESG rating is based on MSCI ESG Research data and methodology. Legend: 4 green leaves = AAA; 3 green leaves = AA; 2 green leaves = A; 1 green leave = BBB; 1 grey leave = BB, B, CCC or rating not available

The value of investment interests can fall as well as rise. Any capital invested may be at risk and you may not get back some or all of your original capital. The value of investments and any income is not guaranteed and can go down as well as up and may be affected by exchange rate fluctuations. This means that an investor may not get back the amount invested.

The source of sectoral classification used in Breakdown by Sector chart is the Bloomberg Industry Classification Systems (BICS).

Notices
This is a marketing document intended for informational and/or marketing purposes only, and is only intended for persons residing in jurisdictions where the relevant funds are authorised for distribution or where no such authorisation is required. This document is confidential and is only intended for use by the person(s) to whom it was delivered. This document may not be reproduced (in whole or in part) nor may it be delivered, provided, sent, or in any other way made accessible to any other person without the prior written approval of Azimut Investments S.A. Unless otherwise stated, this document reflects the opinion of Azimut Investments S.A. as of the date of issue. This document does not constitute an offer or a solicitation now of the or solicitation would not be authorised, or to any person to whom it would be unlowful to make such an offer or invitation. Azimut Investments S.A. assumes no responsibility for the correctness of the data, information and opinions contained in this document, and harderfore may not be held liable for any ornisations. Inaccuracies or possible errors. The data and information inclined in this document may come from thirtid-party sources, sether in whole or in part, and Azimut Investments S.A. Ashall consequently bear no inality for any inaccuracies in the content of such information. Therefore, while Azimut Investments S.A. has taken every reasonable measure to ensure that this information meets the requirements of reliability, correctness, accuracy and relevance, the information itself is provided without any guarantee of any kind. Azimut Investments S.A. has taken every reasonable measure to ensure that this information meets the requirements of reliability, correctness, accuracy and relevance, the information itself is provided without any guarantee of any kind. Azimut Investments S.A. has taken every reasonable measure to ensure that this information meets the requirements of reliability, correctness, accuracy and relevance, the information intended without any gua