

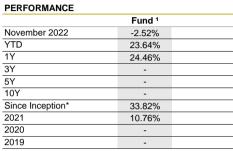
U ACCESS (IRL) CAMPBELL ABSOLUTE RETURN UCITS

Monthly Institutional Factsheet | 30.11.2022

Marketing communication for Professional Investors in Switzerland or Professional Investors as defined by the relevant laws, The classification of the fund(s) as per the Sustainable Finance Disclosure Regulation (SFDR) is available on ubp.com or in the latest prospectus.

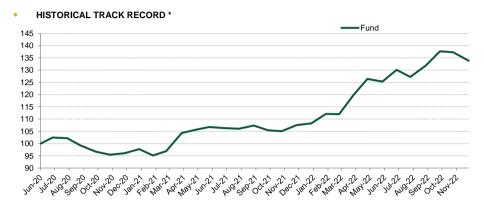
PERFORMANCE & KEY METRICS

ISIN: IE00BKYBHH48 (B - Share USD) NAV: 133.82 USD



*Inception date: 05.06.2020

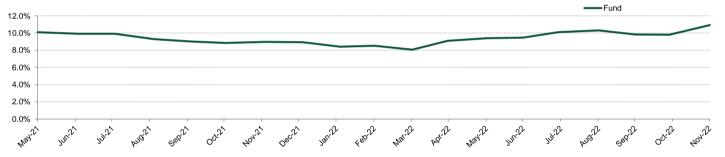
Past performance is not a guide to current or future results. See the disclaimer at the end of this document.



* rebased at 100

Source: UBP; data as at 30.11.2022

1 YEAR-ROLLING VOLATILITY



KEY METRICS

	Fund ¹
Annualised Volatility* %	9.74
Sharpe Ratio*	1.20
Max Drawdown* %	-7.12
² Beta Equities*	-0.20
² Correlation with Equities*	-0.33
Size, in M USD	184.8

^{*}minimum 12 months

Source: Campbell & Company Investment Adviser, LLC and UBP; data as at 30.11.2022

PERFORMANCE CONTRIBUTION

BY STYLE

	MTD	YTD
Systematic Macro	-1.38%	13.07%
Short-term	0.71%	7.64%
Trend Following	-1.44%	8.27%
Quantitative Equities	-1.56%	-0.93%
Total	-3.67%	28.04%

Source: Campbell & Company Investment Adviser, LLC; data as at 30.11.2022

Past performance is not a guide to current or future results. See the disclaimer at the end of this document

Performance contribution figures are shown gross of fees.

Source: UBP; data as at 30.11.2022

Fixed income -1.39% 11.86% Foreign exchange -2.70% 13.94% Credit 0.28% -0.58% Equity indices 1.71% 3.75%

MTD

YTD

BY SECTOR

 Credit
 0.28%
 -0.58%

 Equity indices
 1.71%
 3.75%

 Cash equities
 -1.56%
 -0.93%

 Total
 -3.67%
 28.04%

¹ Based on B-Share class net of fees, USD, ISIN:IE00BKYBHH48

² Compared to the MSCI World NR (local)

Top 5 Long Positions

Investment name	Asset Class	Dollar risk*
Mini S&P 500 Index	Equity	0.3%
Euro	Currency	0.3%
DJ Euro Stoxx 50	Equity	0.2%
S&P Canada 60 Index	Equity	0.1%
South African Rand	Currency	0.1%
Total		1.0%

Source: Campbell & Company Investment Adviser, LLC; data as at 30.11.2022

*Volatility-normalized measure showing positions in terms of risk per unit of capital.

Top 5 Short Positions

Investment name	Asset Class	% NAV
Norwegian Krone	Currency	-0.6%
Euro-Bund	Fixed income	-0.3%
10 Year Treasury Notes	Fixed income	-0.2%
Canadian Dollar	Currency	-0.2%
Eurodollar	Currency	-0.2%
Total		-1.5%

Source: Campbell & Company Investment Adviser, LLC; data as at 30.11.2022

TOP 5 CONTRIBUTORS / DETRACTORS

MALAIN	CONTR	IBUTORS
WAIN	CUNIK	IBUIURS

Name	Asset Class	MTD Contribution*
Euro	Currency	1.0%
Euro Stoxx 500	Equity	0.5%
Polish Zloty	Currency	0.4%
Mexican Peso	Currency	0.3%
British Pound	Currency	0.3%

Name	Asset Class	YTD Contribution*
Japanese Yen	Currency	5.1%
Euro	Currency	4.6%
US 10 Year Notes	Fixed income	4.5%
Swedish Krona	Currency	3.8%
2 Year Treasury Note	Fixed income	3.1%

MAIN DETRACTORS

Asset Class	MTD Contribution*
Currency	-1.3%
Currency	-1.0%
Currency	-0.6%
Currency	-0.5%
Currency	-0.5%
	Currency Currency Currency Currency

Name	Asset Class	YTD Contribution*
Euro-Bund	Fixed income	-3.7%
Canadian Dollar	Currency	-1.8%
British Pound	Currency	-1.6%
Osaka Nikkei	Equity	-1.2%
Czech Koruna	Currency	-0.8%

Source: Campbell & Company Investment Adviser, LLC; data as at 30.11.2022

Past performance is not a guide to current or future results. See the disclaimer at the end of this document

PORTFOLIO EXPOSURE

BY ASSET CLASS (NET)

risk* 30.8%	VaR**
30.8%	
30.070	0.6%
54.6%	0.8%
-2.3%	0.0%
1.2%	0.3%
15.7%	0.4%
00.00/	2.2%
	100.0%

Source: Campbell & Company Investment Adviser, LLC; data as at 30.11.2022

^{*}Volatility-normalized measure showing positions in terms of risk per unit of capital.

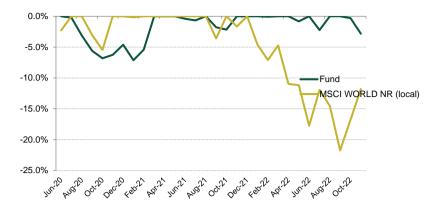
^{*}Performance contribution figures are shown gross of fees.

^{*} Component Risk is a calculation that partitions the variance of a portfolio into components that sum to unity.

^{**}Expressed in terms of component VaR which is the contribution of each sub-group to the total VaR of the portfolio. Sum of component VaR will equal the total portfolio VaR.

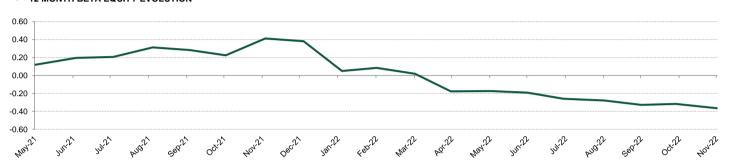
DRAWDOWN ANALYSIS

Peak	Trough	Drawdown	Recovery Time	Recovery Date
30.06.2020	29.01.2021	-7.12%	2	31.03.2021
30.09.2022	30.11.2022	-2.82%	≥ 0	
30.06.2022	29.07.2022	-2.23%	1	31.08.2022
31.08.2021	29.10.2021	-2.17%	1	30.11.2021
29.04.2022	31.05.2022	-0.83%	1	30.06.2022
28.05.2021	30.07.2021	-0.67%	1	31.08.2021
31.01.2022	28.02.2022	-0.08%	1	31.03.2022



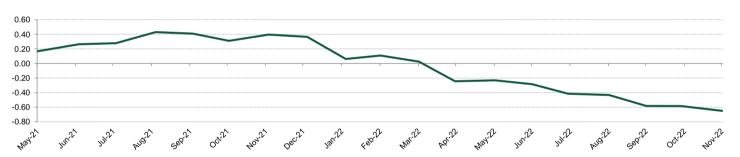
Source: UBP; data as at 30.11.2022

12 MONTH BETA EQUITY EVOLUTION



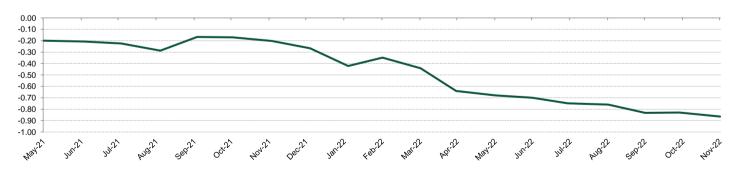
12 MONTH CORRELATION EQUITY EVOLUTION

Source: UBP; data as at 30.11.2022



• 12 MONTH CORRELATION BOND EVOLUTION

Source: UBP; data as at 30.11.2022



Source: UBP; data as at 30.11.2022

GENERAL INFORMATION

00BKYBHL83 00BKYBHM90
ARUBGB ID ARUBSE ID
ser, LLC
Limited
imited
nd) Designated
vii

^{*}Inception date corresponds to when the fund was launched.

SG

BE, CH, DE, ES, FI, FR, IE, IT, LU, NL, SE, UK,

DISCIAIMER

Registered Countries³

This is a marketing document and is intended for informational and/or marketing purposes only. It is intended to be used only by the person(s) to whom it was delivered. It may not be reproduced (in whole or in part) or delivered, given, sent or in any other way made accessible, to any other person without the prior written approval of Union Bancaire Privée, UBP SA or any entity of the UBP Group (UBP). This document reflects the opinion of UBP as of the date of issue. This document is for distribution only to persons who are Professional clients in Switzerland or Professional clients in Switzerland or Professional clients in Switzerland or Professional clients on a "Relevant Persons"). This document is a designed by the relevant laws (all such persons together being referred to as "Relevant Persons"). This document is directed only at Relevant Persons and must not be acted on or relied on by persons who are not Relevant Persons. It is not limited to the value of the intended for distribution, publication, or use, in whole or in part, in any jurisdiction where such distribution in the United States of America). This document has not been unlawful, nor it is directed at any person entity of the value of the control of this document in any control or information and data obtained from reliable sources. However, UBP has not verified the information from thirds sources in this document or to correct any intended and ada obtained from reliable sources. However, UBP has not verified the information from thirds sources in this document or to correct any intended and ada obtained from reliable sources. However, UBP has not verified the information from thirds sources in this document and reliable sources are parent. This document may not be reliable to the original capital. Any performance, provided in a such as a capital professional condition or the correct any intended from the reliable sources are all as well as size, Any capital invested or in the parent provided in this document are to the original capital. Any per

Pursuant to Regulation (EU) 2019/2088 of the European Parliament and of the Council of 27 November 2019 on sustainability-related disclosures in the financial services sector (the "Disclosures Regulation" or "SFDR"), funds are required to make certain disclosures. Funds falling under the scope of Article 6 of the SFDR are those which have been deemed not to pursue an investment approach that explicitly promotes environmental or social characteristics or has sustainable investment as their objective. The investments underlying this financial product do not take into account of certain for environmentally sustainable encoming calcivities. Notwithstanding life is dissification, the Investment Managers may take account of certainability risks at life three described in the fund's prospectus. Funds falling under the scope of Articles 8 or 5 of the SFDR are those subject to account of the SFDR are described in the prospectus. In addition, unless otherwise specified, all funds apply the UBP Responsible Investment policy, which is available on https://www.ubp.com/en/investment-expertise/responsible-investment

UBP relies on information and data collected from ESG third party data providers which may prove to be incorrect or incomplete. Although UBP applies a proven selection process of such third-party providers, its processes and proprietary ESG methodology may not necessarily capture appropriately the ESG risks. Indeed, data related to sustainability risks or PAI are today either not available or not yet systematically and fully disclosed by issuers, may be incomplete and may follow various methodologies. Most of the ESG factors information is based on historical data that they may not reflect the future ESG performance or risks of the investments

ESG information providers: Although Union Bancaire Privée, UBP SA, ESG information providers (the "ESG Parties") obtain information from sources they consider reliable, none of the ESG Parties warrants or guarantees the originality, accuracy and/or completeness of any data herein. None of the ESG Parties warrants or guarantees the originality, accuracy and/or completeness of any data herein. None of the ESG Parties have any liability for any errors or omissions in connection with any data herein. Further, without limiting any of the foregoing, in no event shall any of the ESG Parties have any liability for any direct, indirect, special, punitive, consequential or any other damages (including lost profits) even if notified of the possibility of such damages.

Any subscriptions not based on the funds' latest prospectus, KIIDs, annual or semi-annual reports or other relevant legal documents (the "Funds' Legal Documents") shall not be acceptable. The Swiss representative is 1741 Fund Solutions AG, Burggraben 16, 9000 St. Gallen, Switzerland. The English version of the prospectus of the Funds satisfactor of the Funds satisfacto

This content is being made available in the following countries:

Switzerland: UBP is authorised and regulated in Switzerland by the Swiss Financial Market Supervisory Authority (FINMA). The head office is Union Bancaire Privée, UBP SA, 96-98 rue du Rhône, P.O. Box 1320, 1211 Geneva 1, Switzerland.

ubp@ubp.com | www.ubp.com

United Kingdom: UBP is authorised in the United Kingdom by the Prudential Regulation Authority (PRA) and is subject to regulation by the Financial Conduct Authority (FCA) and limited regulation by the PRA.

France: Sales and distribution are carried out by Union Bancaire Gestion Institutionnelle (France) SAS, a management company licensed by the French Autorité des Marchés Financiers, - licence n° AMF GP98041; 116, av. des Champs Elysées I 75008 Paris, France T +33 1 75 77 80 80 Fax +33 1 44 50 16 19 www.ubpamfrance.com

Luxembourg: through UBP Asset Management (Europe) S.A., a Management Company authorised under Chapter 15 of the Law of 17 December 2010 relating to undertakings for collective investment (the "2010 Law") and an Alternative Investment Fund Manager authorised under the Law of 12 July 2013 (the "AIFM Law"), which manages undertakings for collective investment subject to Part I of the 2010 law and other types of funds which qualify as alternative investment funds. 287-289, route d'Arlon P.O. Box 79 1150 Luxembourg T +352 228 007-1F +352 228 007 221.

Hong Kong: UBP Asset Management Asia Limited (CE No.: AOB278) is licensed with the Securities and Futures Commission to carry on Type 1 – Dealing in Securities, Type 4 – Advising on Securities and Type 9 – Asset Management regulated activities. The document is intended only for Institutional or Corporate Professional Investor and not for public distribution. The contents of this document is not indicative of tuture performance. Investor and not for public distribution. The contents of this document is intended only for Institutional Professional. The contents of this document and any attachments links contained in this document in intended only for Institutional Professional intended only for Institutional Professional and any attachments links contained in this document in intended only for Institutional Professional and vice intended only for Institutional Professional Activities and Institution Institution Institutional Professional Activities and Institution Institution Institutional Professional Acti

The contents of this document and any attachments/links contained in this document have been prepared in good faith. UBP Asset Management Asia Limited (UBP AM Asia) and all of its affiliates accept no liability for any errors or omissions. Please note that the information may also have become outdated since its publication. UBP AM Asia makes no representation that such information is accurate, reliable or complete. In particular, any information sourced from third parties is not necessarily endorsed by UBP AM Asia, and UBP AM Asia has not checked the accuracy or completeness of such third-party information.

Information.

Singapore: This document is intended only for accredited investors and institutional investors as defined under the Securities and Futures Act (Cap. 289 of Singapore) ("SFA"). Persons other than accredited investors or institutional investors (as defined in the SFA) are not the intended recipients of this document and must not act upon or rely upon any of the information in this document. The financial products or services to which this material relates will only be made available to clients who are accredited investors or institutional investors under the SFA. This document has not been registered as a prospectus with the MAS. Accordingly, this document and any other document or material in connection with the offer or sale, or invitation for subscription or purchase, of this product may not be circulated or distributed, nor may the product be offered or solid, or be made the subject of an invitation for subscription or purchase, whether directly to indirectly, to persons in Singapore ("SFA"), (or any person purchase, whether than (it) to institutional investors under than accordance with the conditions of, any other applicable provision of the SFA. This advertisement has not been reviewed by the Monetary Authority of Singapore.

¹ Includes the Portfolio Manager Fee and the Investment Manager Fee.

³We remind you that depending on the country, certain share classes may or may not be registered. Please inform yourself about them before any subscription.

Subscriptions to shares of the Fund can only be made on the basis of the current Key Investor Information Document (KIID), the full prospectus of the Fund, accompanied by the latest available audited annual report and

⁴ Other share classes are available