# AZ ALLOCATION DYNAMIC FOF



LU2194914334

SHARE CLASS: AINST EURO (ACC)

Unless otherwise stated, all data as of the end of April 2024

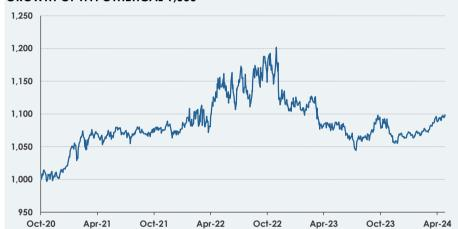
#### **FUND OVERVIEW**

The Fund of Funds aims to achieve capital appreciation with asymmetric beta against Fund Category global equity indices like the MSCI world through an active asset allocation using third Fund Sub-Category party managers investing mainly in equity and equity-related securities of companies of Fund Launch Date any market capitalization with no geographic or sector restrictions. Derivatives and ETFs Share Class Launch Date may be used for tactical asset allocation in terms of net equity exposure and countries Fund Base Currency exposure. The Fund's base currency is EUR. The currency exposure is not hedged.

#### **KEY FACTS**

Allocation Flexible 2006 2006 FUR Share Class Currency **EUR** Management Style Active Domicile Luxembourg Fund Type **UCITS** LU2194914334 ISIN Bloomberg Ticker AZADAIE LX Equity Investor Type Institutional **NAV Frequency** Daily EUR 902 mln AUM

#### **GROWTH OF HYPOTHETICAL 1,000**



Performances are displayed in the reference currency of the unit class, and is calculated on the basis of the Net Asset Value (NAV). The NAV is net of all fees, excluding only the commissions and costs incurred on the issue and redemption of units, or any taxes that may be levied. Past performance is not an indicator of current or future results.

#### HISTORICAL PERFORMANCE

2019	2020	2021	2022	2023	YTD	YTD		
	2.26%	5.32%	3.33%	-4.04%	2.90%			

The figures shown relate to past performance. Past performance is not a reliable indicator of current or future results and should not be the sole factor of consideration when selecting a product or strategy.

#### **ROLLING PERIOD PERFORMANCE**

1M	1M 3M		1Y	3Y	5Y
0.61%	2.38%	1.70%	2.06%	3.20%	

Share Class performance is calculated on the Net Asset Value (NAV) basis, with income reinvested, net of fees.

#### **KEY RISKS**

**Emerging Market Risk:** Risks associated with investing in emerging markets. Due to their political instability, the volatility of the exchange rate of their currencies, and the limited number of investment opportunities, the risk of these markets is greater than in countries considered as developed.

**Credit Risk:** Risks associated with issuers of debt securities, even those with a very high rating, may not be able to make payments to investors, or the fear associated with this risk may result in a decrease in the value of their debt securities.

**Leverage Risk:** Risks associated with the use of leverage. The Sub-fund may achieve some leverage by using derivative financial instruments to implement its investment strategy. The use of leverage creates particular risks and may significantly increase the Sub-fund's investment risk.

For full disclosures on all key risks, please refer to the Key Investor Information Document (KID).

#### **PORTFOLIO MANAGERS & ADVISORS**

Ramon Spano (Luxembourg)

TOP TEN HOLDINGS	
ITALY BTPS 1.75% 19-01/07/2024	7.2%
ITALY BTPS 1.75% 22-30/05/2024	6.6%
ITALY BTPS 0% 21-15/12/2024	6.5%
ROBECO BP GLOBAL PREM EQ-IEU	4.9%
AB SICAV I-L/VOL E-IEUR	4.6%
DODGE COX-GLOBAL STOCK FD-AE	4.5%
ISHARES MSCI WORLD MIN VOL	4.4%
JPM CARBON TR GLEQ CTB UC UA	4.2%
MFS MER-PRUDENT CAP-I1EUR	3.8%
ROBECO US LARGE CAP EQ-I EUR	3.4%

### **ESG OVERVIEW**

Overall ESG Rating

<b>QQ</b>

#### **FEES AND CHARGES**

Max Entry Fees	2.00%
Management Fees	1.00%
Max Exit Fees	0%
Performance Fees	Yes

#### SYNTHETIC RISK & REWARD INDICATOR

Synthetic risk and reward indicator based on the volatility of the share class of the previous 5

yeurs.						
1	2	3	4	5	6	7

For more details, please refer to the Key Investor Information Document (KID).

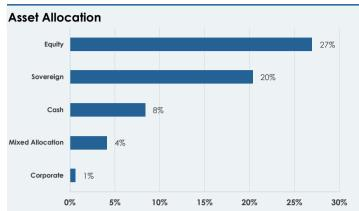
## AZ ALLOCATION **DYNAMIC FOF**

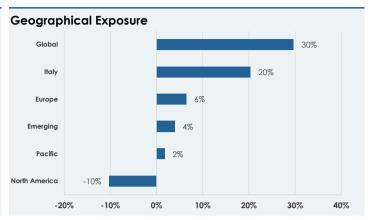


LU2194914334

SHARE CLASS: AINST EURO (ACC)

Unless otherwise stated, all data as of the end of April 2024







## **AVAILABLE SHARE CLASSES**

ISIN	Class	Curr	Share	Max Entry Fees	Ongoing Charges	Max Exit Fees	Min Inv	Launch Date	Inv Type	Hedged
LU0262753261	ACC	EUR	AAZ FUND (ACC)	3.00%	4.67%	0%	1,500	01/09/2006	Retail	No
LU0262753428	ACC	EUR	BAZ FUND (ACC)	1.00%	4.67%	2.50%	1,500	01/09/2006	Retail	No
LU2149212784	ACC	USD	AAZ FUND USD (ACC)	3.00%	4.03%	0%	1,500	14/10/2020	Retail	No
LU2194914334	ACC	EUR	AINSTITUTIONAL EURO	2.00%	2.73%	0%	250,000	05/10/2020	Institutional	No
LU2194914417	ACC	USD	AINSTITUTIONAL USD	2.00%	2.73%	0%	250,000	05/10/2020	Institutional	No
LU2194914508	ACC	USD	AINSTITUTIONAL USD	2.00%	2.73%	0%	250,000	05/10/2020	Institutional	Yes

This fund does not promote environmental and/or social characteristics within the meaning of Article 8(1) or 9(1) of the SFDR Regulation. The ESG rating of the fund is reported for informative purposes only. Legend: 4 green leaves = AAA; 3 green leaves = AA; 2 green leaves = AA; 1 green leaves = BBB; 1 grey leave = BB, B, CCC or rating not available.

The value of investment interests can fall as well as rise. Any capital invested may be at risk and you may not get back some or all of your original capital. The value of investments and any income is not guaranteed and can go down as well as up and may be affected by exchange rate fluctuations. This means that an investor may not get back the amount invested.

Notices
This is a marketing document intended for informational and/or marketing purposes only, and is only intended for persons residing in jurisdictions where the relevant funds are authorised for distribution or where no such authorisation is required. This document is confidential and is only intended for use by the person(s) to whom it was delivered. This document may not be reproduced (in whole or in part) nor may it be delivered, provided, sent, or in any other way made accessible to any other person without the prior written approval of Azimut Investments S.A. under one of the residual products or financial instruments. In or a solicitation to purchase, subscribe to, or sell any currency, funds, products or financial instruments, in the material products or financial instruments, in make any investments or a solicitation would not be authorised, or to any person to whom it would be unlowful to make such an offer or invitation. Azimut Investments S.A. assumes no responsibility for the correctness of the data, information and opinions contained in this document, and Azimut Investments S.A. shall consequently bear on lobality for any inaccuracies or possible errors. The data and information inclined in this document and product without any guarantee of any kind. Azimut Investments S.A. has token every reasonable measure to ensure that this information meets the requirements of reliability, correctness, and relevance, the updates and/or corrections applied. This document may refer to the past performance of investments, Past performance is not an indicator of current or future results. The value of your investment on decrease or increase, Any capital investments of the securities, and you may not get back some or all of your original capital. In addition, any performance is not an indicator of current or future results. The value of your investment can decrease or increase, Any capital investments in the future. Changes in exchange rates may cause increases or decreases in your returns. Each investor must m