

CS (Lux) China RMB Credit Bond Fund AP CNH

Fund information		
1'745'528 Fund total net assets in CNH		
Share class TNA, CNH	Share class NAV, CNH	Management fee p.a. ¹
51'285'343	936.70	0.60%
MTD (net) return	OTD (net) return	YTD (net) return
1.22%	1.22%	1.22%
Bench. 0.66%	Bench. 0.66%	Bench. 0.66%

Fund details

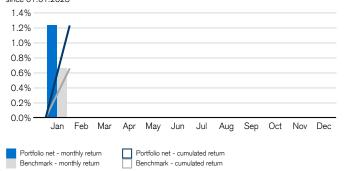
Investment Manager	Peijiao Yu, Stephen Zhu
Fund launch date	16.08.2017
Share class launch date	28.08.2020
Share class	AP
Share class currency	CNH
Distribution policy	Distributing
Fund domicile	Luxembourg
ISIN	LU2217535934
Benchmark	ChinaBond New Composite Index (TR)

Investment Policy

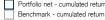
The Fund invests primarily in Onshore Renminbi denominated debt securities issued by corporate, government and quasi-government institutions having their head office, or conducting a significant part of their business, in the PRC and which are traded on the on the China interbank bond market. In addition, the Fund may, to a lesser extent, invest in government, policy banks, local governments and other Asian related on- and offshore markets. The Fund features broad diversification across sectors and a focus on high-quality bonds with alpha generation from active management of duration, sector exposure and bottom-up issuer selection

Past performance does not predict future returns. Neither simulated nor historical performance is a reliable indicator for current or future performance.

Performance overview - monthly & cumulated since 01.01.2023



Performance overview - cumulated since 01.09.2020 12% 10% 8% 6% 4% 2% 0% -2% 10.2020 04.2021 10.2021 04.2022 10.2022 Portfolio net - cumulated return



Performance overview - monthly & YTD

	since	01.01	.2023,	in	%
--	-------	-------	--------	----	---

	Jan	Feb	Mar	Apr	May	Jun	Jul	Aug	Sep	Oct	Nov	Dec	YTD
Portfolio net	1.22			•									1.22
Benchmark	0.66												0.66
Relative net	0.56												0.56

Performance overview

since 01.09.2020, in %	
------------------------	--

0.100 0 110012020, 11 /0							01100 0110012020, 111 /0	
Rolling Returns				Annualized	Returns	S		
	1 months	3 months	1 year	3 years	5 years	ITD		1
Portfolio net	1.22	2.82	-1.91	n/a	n/a	0.97	Portfolio volatility	
Benchmark	0.66	-0.85	2.30	n/a	n/a	4.14	Benchmark volatility	
Relative net	0.56	3.67	-4.20	n/a	n/a	-3.18	Tracking error	

Risk overview - ex post

since 01.09.2020, in %

			Annualized	l risk, in %
	1 year	3 years	5 years	ITD
Portfolio volatility	3.61	n/a	n/a	2.80
Benchmark volatility	2.91	n/a	n/a	2.30
Tracking error	4.20	n/a	n/a	3.07

Performance overview - yearly

since 01.09.2020, in %

	2020	2021	2022	2023
Portfolio net	0.86	3.38	-3.03	1.22
Benchmark	0.78	5.54	3.03	0.66
Relative net	0.08	-2.16	-6.06	0.56

Key risk figures

Portfolio
4.08
4.74%
4.61%
3.71

	Portfolio
Linear weighted average credit rating	A-
Number of securities	140

Risk profile²

Potential Risks

The Fund's risk and reward profile does not reflect the risk inherent in future circumstances that differ from what the Fund has experienced in the recent past. This includes the following events which are rare but can have a large impact.

- Credit risk: Issuers of assets held by the Fund may not pay income or repay capital when due. The Fund's investments have considerable credit risk.
- Liquidity risk: Assets cannot necessarily be sold at limited cost in an adequately short timeframe. The Fund's investments may be
 prone to limited liquidity. The Fund will endeavor to mitigate this risk by various measures.
- Counterparty risk: Bankruptcy or insolvency of the Fund's derivative counterparties may lead to payment or delivery default.
 Event risk: In the case a trigger event occurs contingent capital is converted into equity or written down and thus may loose substantially in value.
- Operational risk: Deficient processes, technical failures or catastrophic events may cause losses.
- Political and Legal risks: Investments are exposed to changes of rules and standards applied by a specific country. This includes restrictions on currency convertibility, the imposing of taxes or controls on transactions, the limitations of property rights or other legal risks. Investments in less developed financial markets may expose the Fund to increased operational, legal and political risk.
 Sustainability risks: Sustainability risks are environmental, social or governance events or conditions that can have a material

negative effect on the return, depending on the relevant sector, industry and company exposure. The product's investment objectives, risks, charges and expenses, as well as more complete information about the product, are provided in the prospectus (or relevant offering document), which should be read carefully before investing.

The full offering documentation including complete information on risks may be obtained free of charge from a Credit Suisse client advisor, representative, or, where applicable, via Fundsearch (credit-suisse.com/fundsearch). The investment promoted in this marketing material concerns the acquisition of units or shares in a fund and not of any underlying assets. The underlying assets are owned by the fund only.

Asset breakdown by risk currency

In % of total economic exposure

	in %	Portfolio
CNH	95.87	
USD	3.95	
Others	0.18	

Asset breakdown by risk country

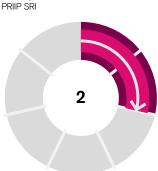
In % of total economic exposure

	in %	Portfolio
China	91.21	
Hong Kong	4.33	
Korea (South), Republic of	0.77	
Singapore	0.69	
Germany	0.58	
Virgin Islands, British	0.56	
Switzerland	0.55	
Cash	0.43	
Macau	0.28	
Philippines	0.26	
Japan	0.20	
Others	0.14	

Asset breakdown by WAL bucket

In % of total economic exposu	ire	
	in %	Portfolio
< 1yr	14.12	
1-3 yrs	37.64	
3-5 yrs 5-7 yrs	18.11	
	24.18	
7-10 yrs	4.57	
>15 yrs	1.38	
Others	0.00	

² The actual risk can vary significantly if you redeem at an early stage and you may get back less. The Summary Risk Indicator is a guide to the level of risk of this Product compared to other products. It shows how likely it is that the Product will lose money because of movements in the markets. Be aware of currency risk if your reference currency differs from the currency of the Product. You may receive payments in a different currency, so the final return you will get depends on the exchange rate between the two currencies. Investors shall note that the Product may be exposed to further risks such as operational, counterparty, political, sustainability and legal risks that are not included in the Summary Risk Indicator. This Product does not include any protection from future market performance so you could lose some or all of your investment.



Asset breakdown by rating bucket

In % of total economic exposure

0.41 72.66 18.87 4.99 1.80	
18.87 4.99	
4.99	
1.80	
0.43	
0.55	
0.58	
-0.28	
	0.55 0.58

Asset breakdown by JPM sector

In % of total economic exposure

	in %	Portfolio
Financials	26.57	
Quasi-Sovereign	22.10	
Sovereign	10.54	
Infrastructure	9.49	
Real Estate	7.35	
Consumer	6.50	
Industrial	4.54	
Utilities	3.28	
Metals & Mining	2.93	
Others	6.70	

Top 10 positions

In	%	of	total	economic	exposure	
----	---	----	-------	----------	----------	--

11 % of total economic exposure				
Instrument Name	ISIN	Coupon p.a.	Maturity date	Weight
EXPORT-IMPORT BANK OF CHINA	CND100029N10	3.86%	20.05.2029	3.69%
EXPORT-IMPORT BANK OF CHINA	CND10002LS67	3.26%	24.02.2027	3.58%
AGRICULTURAL DEVELOPMENT BANK OF C	CND10001X8C7	3.75%	25.01.2029	2.97%
BANK OF EAST ASIA CHINA LTD	CND100027JW5	4.94%	25.04.2029	2.97%
CHINA PEOPLES REPUBLIC OF (GOVERNM	CND10002HV84	3.13%	21.11.2029	2.94%
CHINA DEVELOPMENT BANK	CND10000L7C4	4.88%	09.02.2028	2.60%
CHINA PEOPLES REPUBLIC OF (GOVERNM	CND100047752	3.01%	13.05.2028	2.37%
AGRICULTURAL DEVELOPMENT BANK OF C	CND10004KQZ3	3.19%	12.08.2028	2.34%
CHINA DEVELOPMENT BANK	CND100011220	4.04%	06.07.2028	1.85%
CHINA CONSTRUCTION BANK CORP	CND10003NQC8	4.20%	14.09.2030	1.77%

Top 10	issuers
--------	---------

In % of total economic exposure	
Issuer name	Weight
CHINA PEOPLES REPUBLIC OF (GOVERNMENT)	10.54
EXPORT-IMPORT BK OF CHINA	7.92
AGRICULTURAL DEVELOPMENT BANK OF CHINA	7.70
CHINA DEVELOPMENT BANK	6.26
BANK OF CHINA LTD	2.97
BANK OF EAST ASIA CHINA LTD	2.97
ABC	2.94
CHINA CONSTRUCTION BANK CORP	2.93
INDUSTRIAL AND COMMERCIAL BANK OF CHINA LTD	2.33
GLP CHINA HOLDINGS LTD	1.65

Market Review

The performance of the China onshore bonds market was flattish in January, with higher government bond yields (i.e. five-year China government bond yield edged higher by about 7 basis points from 2.62% in December 2022 to 2.69% in January 2023) on the back of China's reopening. Over the same period, spreads of high-quality AAA-rated credit bonds tightened slightly by about 3 basis points.

Performance review

The fund had a positive month of January and outperformed its benchmark. In terms of segment, the fund's underweight in central government bonds and overweight in credit bonds contributed positively, while the underweight in local government bonds and overweight in policy bank bonds detracted.

Key identifiers

Instrument Name	Credit Suisse (Lux) China RMB Credit Bond Fund AP CNH
Bloomberg ticker	CSRBAPC LX
ISIN	LU2217535934
Valor no.	56534957
Benchmark	ChinaBond New Composite Index (TR)
Benchmark Bloomberg ticker	CTNTTRID

Key facts

Eurod monopological company	Credit Suisse Fund Management S.A.
Fund management company	
UCITS	Yes
SFDR Classification	Article 6
Accounting year end	31. December
Securities lending	No
Ongoing charges ³	0.91%
Subscription notice period	daily
Subscription Settlement Period	T + 4
Redemption notice period	daily
Redemption Settlement Period	T + 4
Distribution frequency	Quarterly
Last distribution	08.11.2022
Distribution value	9.69
Distribution currency	CNH
Cut-off time	15:00 CET
Swinging single pricing (SSP*)	partial swing NAV

Glossary ITD Inception-to-date Ongoing Charges The calculation of the ongoing charge is based on the Committee of European Securities Regulators/10-674 Directive. For a maximum of 12 months from December 2021, the ongoing charges figure is based on estimated expenses. From December 2021, the ongoing charges figure is based on last year's expenses for the year ending December 2021. It excludes performance fees and portfolio transaction costs, except in the case of an entry/exit charge paid by the Fund when buying or selling shares/units in another collective investment undertaking

Warning statements

Swinging Single Pricing	For more details, please refer to the relevant chapter "Net Asset Value" of the fund's prospectus
Performance start date	Performance calculation and presentation start with the first full month of an invested strategy. This can lead to a difference in launch and performance start dates.
PRIIP SRI	The Summary Risk Indicator is a guide to the level of risk of this Product compared to other products. It shows how likely it is that the Product will lose money because of movements in the markets.
Yield to maturity/Yield to worst	The shown yield to maturity/yield to worst is calculated as of 31.01.2023 and does not take into account costs, changes in the portfolio, market fluctuations and potential defaults. The yield to maturity / yield to worst is an indication only and is subject to change.

Want to learn more?

Visit: https://credit-suisse.com/fundsearch



Important information

Source: Credit Suisse, unless otherwise specified

This material constitutes marketing material of Credit Suisse Group AG and/or its affiliates (hereafter "CS").

This material does not constitute or form part of an offer or invitation to issue or sell, or of a solicitation of an offer to subscribe or buy, any securities or other financial instruments, or enter into any other financial transaction, nor does it constitute an inducement or incitement to participate in any product, offering or investment.

This marketing material is not a contractually binding document or an information document required by any legislative provision.

Nothing in this material constitutes investment research or investment advice and may not be relied upon. It is not tailored to your individual circumstances, or otherwise constitutes a personal recommendation, and is not sufficient to take an investment decision.

The information and views expressed herein are those of CS at the time of writing and are subject to change at any time without notice. They are derived from sources believed to be reliable. CS provides no guarantee with regard to the content and completeness of the information and where legally possible does not accept any liability for losses that might arise from making use of the

information. If nothing is indicated to the contrary, all figures are unaudited. The information provided herein is for the exclusive use of the recipient. The information provided in this material may change after the date of this material without notice and CS has no obligation to update the information

This material may contain information that is licensed and/or protected under intellectual property rights of the licensors and property right holders. Nothing in this material shall be construed to impose any liability on the licensors or property right holders. Unauthorised copying of the information of the licensors or property right holders is strictly prohibited. The full offering documentation including, the prospectus or offering memorandum, the Key Investor Information Document (KID), the Key Information Document (KID), the fund rules, as well as

The full offering documentation including, the prospectus or offering memorandum, the Key Investor Information Document (KID), the Key Information Document (KID), the fund rules, as well as the annual and bi-annual reports ("Full offering documentation"), as the case may be, may be obtained free of charge in one of the languages listed below from the legal entity/entities indicated below and where available via FundSearch (credit-suisse.com/fundsearch).

Information on your local distributors, representatives, information agent, paying agent, if any, and your local contacts in respect of the investment product(s) can be found below.

The only legally binding terms of any investment product described in this material, including risk considerations, objectives, charges and expenses are set forth in the prospectus, offering memorandum, subscription documents, fund contract and/or any other fund governing documents. For a full description of the features of the products mentioned in this material as well as a full description of the opportunities, risks, and costs associated with the respective products, please refer

to the relevant underlying securities prospectuses, sales prospectuses, or other additional product documents, which we will be pleased to provide to you at any time upon request. The investment promoted in this marketing material concerns the acquisition of units or shares in a fund and not of any underlying assets. The underlying assets are owned by the fund only.

This material may not be forwarded or distributed to any other person and may not be reproduced. Any forwarding, distribution or reproduction is unauthorized and may result in a violation of the U.S. Securities Act of 1933, as amended (the "Securities Act"). The securities referred to herein have not been, and will not be, registered under the Securities Act, or the securities laws of any states of the United States and, subject to certain exceptions, the securities may not be offered, pledged, sold or otherwise transferred within the United States or to, or for the benefit or account of, U.S. persons.

In addition, there may be conflicts of interest with regard to the investment.

In connection with the provision of services, Credit Šuisse AG and/or its affiliates may pay third parties or receive from third parties, as part of their fee or otherwise, a one-time or recurring fee (e.g., issuing commissions, placement commissions or trailer fees).

Prospective investors should independently and carefully assess (with their tax, legal and financial advisers) the specific risks described in available materials, and applicable legal, regulatory, credit, tax and accounting consequences prior to making any investment decision.

The alternative investment fund manager or the (UCITS) management company, as applicable, may decide to terminate local arrangements for the marketing of the shares/units of a fund, including terminating registrations or notifications with the local supervisory authority.

A summary of investor rights for investing into European Economic Area domiciled investment funds managed or sponsored by Credit Suisse Asset Management can be obtained in English via www.credit-suisse.com/am/regulatory-information, local laws relating to investor rights may apply.

Spain

Regulator / Supervisor legal entity: Comisión Nacional del Mercado de Valores ("CNMV"), Edison, 4, 28006 Madrid Spain, Tel: 34 91 585 15 00, Website: www.cnmv.es Distributor: Credit Suisse AG, Sucursal en España*, Calle Ayala 42, 28001 Madrid, España

* Legal entity, from which the full offering documentation, the key investor information document (KIID), the fund rules, as well as the annual and bi-annual reports, if any, may be obtained free of charge.

Language versions available: English, German, French or Italian

Copyright © 2023 CREDIT SUISSE GROUP AG and/or its affiliates. All rights reserved.