AZ BOND INTERNATIONAL FOF



LU2208933833

SHARE CLASS: AAZ FUND H (ACC)

Unless otherwise stated, all data as of the end of March 2024

FUND OVERVIEW

The Fund of Funds aims to achieve capital appreciation through an active asset Fund Category allocation using third party managers investing mainly in floating- and fixed-rate debt Fund Sub-Category securities and debt obligations of government, government-related issuers and Fund Launch Date supranational entities and corporate issuers (including convertible bonds) with no rating Share Class Launch Date and geographic constraints. The Fund's base currency is EUR. The currency exposure is Fund Base Currency not hedged.

KEY FACTS

Fixed Income Global 2010 2010 **FUR** Share Class Currency **EUR** Management Style Active Domicile Luxembourg Fund Type **UCITS** LU2208933833 ISIN Bloomberg Ticker ABIFAEA LX Equity Investor Type Retail **NAV Frequency** Daily EUR 114 mln AUM

GROWTH OF HYPOTHETICAL 1,000



Performances are displayed in the reference currency of the unit class, and is calculated on the basis of the Net Asset Value (NAV). The NAV is net of all fees, excluding only the commissions and costs incurred on the issue and redemption of units, or any taxes that may be levied. Past performance is not an indicator of current or future results.

HISTORICAL PERFORMANCE

		_					
2019	2020	2021	2022	2023	YTD		
	-2.53%	-5.10%	9.73%	-0.72%	-1.95%		

The figures shown relate to past performance. Past performance is not a reliable indicator of current or future results and should not be the sole factor of consideration when selecting a product or

ROLLING PERIOD PERFORMANCE

1M	3M	6M	1Y	3Y	5Y
0.38%	-1.95%	-0.15%	-1.09%	0.25%	

Share Class performance is calculated on the Net Asset Value (NAV) basis, with income reinvested, net of fees

KEY RISKS

Credit Risk: Risks associated with issuers of debt securities, even those with a very high rating, may not be able to make payments to investors, or the fear associated with this risk may result in a decrease in the value of their debt securities.

Derivative Risk: Risk associated with derivatives which may be subject to unexpected movements or expose the Sub-fund to losses significantly greater than the cost of the derivative.

High Yield Risk: Risks associated with investing in high-yield bonds. Some high-yield bonds, with Bal or BB+ ratings, and with lower ratings from Moody's or Standard and Poor's respectively, are highly speculative and involve greater risks, including price volatility, compared to high-quality bonds. As a result, their payment of capital and interest may be auestionable.

For full disclosures on all key risks, please refer to the Key Investor Information Document (KID).

PORTFOLIO MANAGERS & ADVISORS

Claudio Basso (Luxembourg)

TOP TEN HOLDINGS	
BGF-USD ST DURATION BD-USDD2	10.5%
FLOSSBACH STORCH BD OP-USDIT	9.0%
ITALY BOTS 0% 24-31/07/2024	7.8%
BSF-FIXED INCOME STRAT-D2 US	6.3%
FIDELITY-ASIA HI YD-IACC USD	5.3%
JPM LIQ-USD LIQUIDITY-C	4.4%
FIDELITY CHINA HY-IACCUSD	3.8%
SPDR BBG 10+ US TREASURY	3.6%
ASIAN INFRASTRUC 4.125% 24-18/01/2029	3.6%
CARMGN PTF EM DEBT-FHUSDA	3.6%

ESG OVERVIEW

Overall ESG Ratina

N. 4 N.	ı,
N'I	V.
L L L	٦

FFFS AND CHARGES

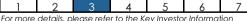
TELO AND CHARCES	
Max Entry Fees	2.00%
Management Fees	1.20%
Max Exit Fees	0%
Performance Fees	No

FIXED INCOME METRICS

Portfolio Yield To Maturity (EUR)	5.30%
Portfolio Duration	6.79
Average Credit Rating	AA-

SYNTHETIC RISK & REWARD INDICATOR

Synthetic risk and reward indicator based on the volatility of the share class of the previous 5 years.



For more details, please refer to the Key Investor Information Document (KID).

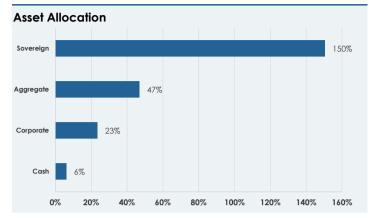
AZ BOND INTERNATIONAL FOF

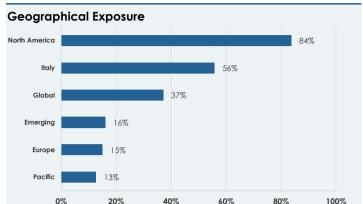


LU2208933833

SHARE CLASS: AAZ FUND H (ACC)

Unless otherwise stated, all data as of the end of March 2024





AVAILABLE SHARE CLASSES

717 (IE) (EII OI) (RE OE) (OII)										
ISIN	Class	Curr	Share	Max Entry Fees	Ongoing Charges	Max Exit Fees	Min Inv	Launch Date	Inv Type	Hedged
LU0538790550	ACC	EUR	AAZ FUND (ACC)	2.00%	3.35%	0%	1,500	22/09/2010	Retail	No
LU0538790980	ACC	EUR	BAZ FUND (ACC)	0%	3.35%	2.50%	1,500	22/09/2010	Retail	No
LU2149214301	ACC	USD	AAZ FUND USD (ACC)	2.00%	2.82%	0%	1,500	05/08/2021	Retail	No
LU2208932942	DIS	EUR	AAZ FUND (DIS)	2.00%	3.36%	0%	1,500	16/10/2020	Retail	No
LU2208933247	DIS	EUR	BAZ FUND (DIS)	0%	3.36%	2.50%	1,500	16/10/2020	Retail	No
LU2208933833	ACC	EUR	AAZ FUND (ACC)	2.00%	3.36%	0%	1,500	16/10/2020	Retail	Yes
LU2208934211	ACC	EUR	BAZ FUND (ACC)	0%	3.36%	2.50%	1,500	16/10/2020	Retail	Yes
LU2208934567	DIS	EUR	AAZ FUND (DIS)	2.00%	3.37%	0%	1,500	16/10/2020	Retail	Yes
LU2208934641	DIS	EUR	BAZ FUND (DIS)	0%	3.32%	2.50%	1,500	16/10/2020	Retail	Yes

Disclosure

This fund does not promote environmental and/or social characteristics within the meaning of Article 8(1) or 9(1) of the SFDR Regulation. The ESG rating of the fund is reported for informative purposes only, Legend: 4 green leaves = AAA; 3 green leaves = AA; 2 green leaves = A; 1 green leave = BBB; 1 green leave = BB, B, CCC or rating not available.

The value of investment interests can fall as well as rise. Any capital invested may be at risk and you may not get back some or all of your original capital. The value of investments and any income is not guaranteed and can go down as well as up and may be affected by exchange rate fluctuations. This means that an investor may not get back the amount invested.

Notices
This is a marketing document intended for informational and/or marketing purposes only, and is only intended for persons residing in jurisdictions where the relevant funds are authorised for distribution or where no such authorisation is required. This document is confidential and is only intended for use by the person(s) to whom it was delivered. This document may not be reproduced (in whole or in part) nor may it be delivered, provided, sent, or in any other way made accessible to any other person without the prior written approval of Azimut Investments S.A. uses of the date of issue. This document does not constitute an offer or a solicitation by purchase, subscribe to, or sell any currency, funds, products of financial instruments, in make any investment, or to particular trading strategy in any jurisdiction where such on offer or solicitation would be unlowful to make such an offer or invitation. Azimut Investments S.A. assumes no responsibility for the correctness of the data, information and opinions contained in this document, and be authorised, or to any inaccuracies or possible errors. The data and informationied in this document and or in part, and Azimut Investments S.A. as to determine the content of such information. Therefore, while Azimut Investments S.A. has token every reasonable measure to ensure that this information meets the requirements of reliability, correctness, accuracy and relevance, the updates and/or corrections applied. This document may refer to the past performance of investments, Past performance is not an indicator of current or future results. The value of your investment on decrease or increase, Any capital investments of the social consensual relationship of your original capital. In addition, any performance is not an indicator of current or future results. The value of your investment can decrease or increase, Any capital investments and your performance is not an indicator of current or future results. The value of your investment can decrease or increase, Any ca Luxembourg