GAM Asia Focus Equity C EUR Acc

Marketing Material - Data as of 31.03.2024 NAV per share EUR 93.40

Fund description

Investment objective and overview

The fund seeks to achieve long-term capital growth by investing in a concentrated portfolio across Asia ex Japan. The fund focuses on sectors and companies that are deemed important to the local economic activity and which tend to be under-represented in stock market indices. The fund is suitable for long-term oriented investors who wish to participate in an active, unconstrained investment strategy.

The Fund invests in a broadly diversified equity universe and seeks opportunities for returns wherever they exist

The Fund gives investors easy access to the emerging markets. Many of these countries may offer attractive potential returns in various asset

The objective is to identify the potential investments that, in the Investment manager's opinion, are attractive and could generate positive

A highly qualified and experienced management team actively manages the Fund on the basis of a fundamental valuation approach

Capital at Risk: all financial investments involve an element of risk. Therefore, the value of the investment and the income from it will vary and the initial investment amount cannot be guaranteed.

Credit Risk / Structured Products: Should the counterparty to a structured note default, the value of those structured notes may be nil.

Currency Risk: the value of investments in assets that are denominated in currencies other than the base currency will be affected by changes in the relevant exchange rates which may cause a decline.

Currency Risk - Non Base Currency Share Class: non-base currency share classes may or may not be hedged to the base currency of the Fund. Changes in exchange rates will have an impact on the value of shares in the Fund which are not denominated in the base currency. Where hedging strategies are employed, they may not be fully effective. **Equity:** investments in equities (directly or indirectly via derivatives) may be subject to significant fluctuations in value

Liquidity Risk: some investments can be difficult to sell quickly which may affect the value of the Fund and, in extreme market conditions, its ability

Market Risk / Emerging Markets: emerging markets will generally be subject to greater political, market, counterparty and operational risks. Onshore Renminbi Currency Risk: Currency control decisions made by the Chinese government could affect the value of the fund's investments and could cause the fund to defer or suspend redemptions of its shares.

and could cause the fund to deter or suspend redemptions of its shares.

Shanghai-Hong Kong Stock Connect / Shenzhen Connect Risk: The Fund may be investing in China A Shares via the Shanghai - Hong Kong Stock Connect or Shenzhen Connect which may entail additional clearing and settlement, regulatory, operational and counterparty risks.

Special Country Risk / China: changes in China's political, social or economic policies may significantly affect the value of the Fund's investments. China's tax law is also applied under policies that may change without notice and with retrospective effect.

List Not Exhaustive: This list of risk factors is not exhaustive. Please refer to the relevant Fund's Prospectus

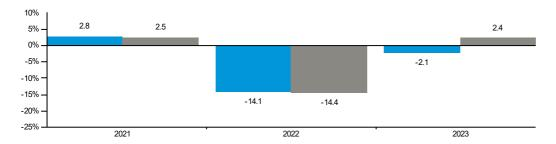
Fund performance

Performance in %		Cumulative				Annualised				
	YTD	1M	3M	1Y	3Y	5Y	Since launch	3Y	5Y	Since launch
Fund	3.79	1.99	3.79	1.42	-19.84	n.a.	-6.60	-7.12	n.a.	-2.01
Benchmark	4.38	2.42	4.38	4.28	-12.28	n.a.	-3.10	-4.28	n.a.	-0.93
Rolling performance										
Mar - Mar (%)		2019 - 2	020	2020 - 2	2021	2021 - 20	22	2022 - 2023	20	23 - 2024
Fund			n.a.		n.a.	-14	.59	-7.47		1.42
Benchmark			n.a.		n.a.	-9.	.83	-6.71		4.28
Performance - % Grov	wth				Fur	nd statistic	s*			
20% 7					Statistic			Fund Benchmark		



Statistic	Fund	Benchmark
Annualised standard deviation (%)	16.11	15.25
Beta	0.99	n.a.
Correlation	0.94	n.a.
Sharpe ratio**	-0.54	-0.37
Tracking error (%)	5.45	n.a.
* Computed over 3 years		
**Risk free rate is Average EUR 1 Month Deposit Rate		

	Fullu	Delicilliark	
andard deviation (%)	16.11	15.25	
	0.99	n.a.	
	0.94	n.a.	
	-0.54	-0.37	
(%)	5.45	n.a.	
vor 3 voore			



Key to charts and tables:

Calendar year performance in %

Fund: GAM Asia Focus Equity C EUR Acc Benchmark: MSCI AC Asia ex Japan in EUR Net Total Return

Past performance is not an indicator of future performance and current or future trends. The performance values refer to the net asset value and are calculated without the commission and costs incurred on issue, redemption or swapping (e.g. transaction and custody costs of the investor). The fund does not include the security of capital which is characteristic of a deposit with a bank or building society. The indications are based on figures denominated in EUR. If this currency is different from the currency of the country in which the investor is resident, the return may increase or decrease as a result of currency fluctuations. Indices cannot be purchased directly

Before subscribing, please read the prospectus and the KIID which are available at www.gam.com or from your distributor.



Risk profile

Lower risk		Higher risk			
Typically lower rewards		Typically	/ higher	rewards	
1 2 3	4	5	6	7	

Fund facts

Fund management company: GAM (Luxembourg)

Investment management company: GAM International Management Limited, GAM Investment Management (Switzerland) AG

Fund managed by: Jian Shi Cortesi Legal structure: SICAV (LU) - Partie I

Domicile: Luxembourg
Benchmark: MSCI AC Asia ex Japan in EUR Net

Total Return

IA Sector: Asia Pacific Excluding Japan Inception date of the fund: 30.09.2010 Inception date of the class: 16.11.2020 Total fund assets: EUR 80.35 m Base currency of the class: EUR Currency hedging: not hedged against base

currency Min investment of the class: EUR 500,000

Dealing day: Daily

Subscriptions (Cut off): Daily (Notice 1 BD 15:00

Redemptions (Cut off): Daily (Notice 1 BD 15:00

Management fee: 0.65%

Please see the current fund prospectus for further details on fees and charge Ongoing charge: 1.19%, 31.12.2023 ISIN: LU2257365705

Bloomberg: GAMAFCE LX SEDOL: BKPRZW2 Valoren: 58213200 WKN: A2QG28 Data sources: RIMES

Contact details

GAM (Luxembourg) S.A Grand-Rue 25 1661 Luxemboi Tel: +352 26 48 44 01

For updates on this fund see www.gam.com. Access may be subject to certain restrictions.

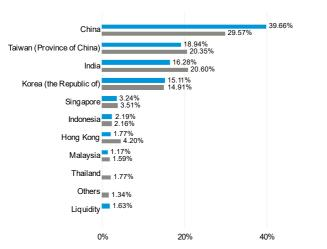


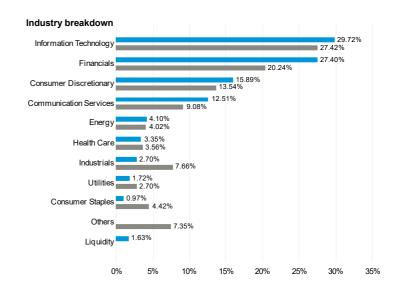
Asset allocation

Top 10 holdings

Name	% of Fund
Taiwan Semiconductor Manufacturing Co Ltd	9.78
Samsung Electronics Co Ltd	5.27
Reliance Industries Ltd (GDR)	4.10
Tencent Holdings Ltd	4.01
Infosys Ltd (ADR)	3.09
Yuanta Financial Holding Co Ltd	2.83
New Oriental Education & Technology Group Inc	2.75
PICC Property & Casualty Co Ltd	2.72
Wipro Ltd (ADR)	2.51
HDFC Bank Ltd (ADR)	2.44
Total	39.50

Geographic breakdown





Key to charts and tables:

Fund: GAM Asia Focus Equity C EUR Acc Benchmark: MSCI AC Asia ex Japan in EUR Net Total Return

Allocations and holdings are subject to change. Geographic breakdown is classified using country of risk. Past performance is not an indicator of future performance and current or future frends

60%

Glossary

Ongoing charge: the ongoing charge is a measure of the annual expenses incurred by a fund and is expressed as a percentage. It allows an accurate comparison of the costs of funds from different companies to be made.

companies to be made.

Risk rating: The summary risk indicator is a combination of a market risk measure and credit risk measure. The market risk measure is based on an annualized volatility measure, calculated over the last 5 years of history if available. Where 5 years' performance history is not available the data is supplemented by proxy fund, benchmark data or a simulated historical series as appropriate. This profile is determined using historical data, as such may not be a reliable indication for the future risk profile. The credit risk measure is assessing credit and concentration risk within the portfolio. The indicators are not guaranteed and may shift over time. The lowest category does not mean 'risk free'.

Important legal information

Source: GAM, unless otherwise stated. (Where applicable and, unless otherwise noted, performance is shown net of fees, on a NAV to NAV basis). GAM has not independently verified the information from other sources and GAM gives no assurance, expressed or implied, as to whether such information is accurate, true or complete. This material is confidential and intended so solely for the use of the person, persons or entities with nationality of or respectively with their residence, domicile or regulations, and may not be reproduced, copied or given, in whole or in part, to any other person. It is aimed at sophisticated, professional, eligible, institutional and/or qualified investors/ intermediaries appointed by GAM who have the knowledge and financial sophistication to understand and bear the risks associated with the investments described. Nothing contained herein constitutes investment, legal, tax or other advice, nor is it to be solely relied on in making an investment or other decision. This document qualifies as marketing material. The views expressed herein are those of the manager at the time and are subject to change. The price of shares may go down as well as up and the price will depend on financial markets outside GAM's control. As a result an investor may not get back the amount invested. Past performance is not indicative of future performance and reference to a security is not a recommendation to buy or sell that security. Allocations and holdings are subject to change. This document is a mere advertisement and not an invitation to invest in any GAM product or stategy. Investments should only be made after a thorough reading of the current prospectus, the collective investment agreement (contractual funds), the articles of association/investment regulations/company agreement (corporate funds), the Key Investor information Document (KID). Bit or similarly and the current annual and semi-annual reports (the legal documents), as well as after consulting in independent finance and tax specialist. The leg



charge, on the internet at www.gam.com.LATVIA. The English version of the prospectus and the Latvian version of the KIID can be obtained free of charge from the authorized representative: Swedbank AS, Balasta dambis 1a, LV-1048 Riga or at www.gam.com.LIECHTENSTEIN: The legal documents in English and the KIID in German, can be obtained free of charge from the paying agent Liechtenstein LGT Bank AG, Herrengasse 12, FL-9490 Vaduz or on the internet at www.gam.com.LITHUANIA. The English version of the prospectus and the Lithuanian version of the KIID can be obtained free of charge from the authorized representative: Swedbank AB, Konstitucijos pr. 20A, LT - 03502 Vilnius or at www.gam.com.LUXEMBOURG: The legal documents in English can be obtained free of charge, from GAM (Luxembourg) SA or on the internet at www.gam.com.SPAID. The English version of the prospectus and the Dutk version of the KIID can be obtained free of charge, on the internet at www.gam.com.PORTUGAL: The English version of the prospectus and the Portuguese version of the KIID can be obtained, free of charge, on the internet at www.gam.com.PORTUGAL: The English version of the prospectus and the Portuguese version of the KIID can be obtained free of charge, on the internet at www.gam.com.PORTUGAL: The English version of the KIID can be obtained free of charge, on the internet at www.gam.com. SWEDEN: The English version of the KIID can be obtained free of charge, on the internet at www.gam.com. SWEDEN: The English version of the KIID can be obtained free of charge, on the HIID can be obtained free of charge from the Paying Agent in Spain, ATL 12 Capital Inversiones A.V., S.A., Montalban 9, 28014 Madrid or on the internet at www.gam.com. SWEDEN: The English version of the prospectus and the Swedish version of the KIID can be obtained free of charge, from the Paying Agent in Swedish version of the KIID can be obtained free of charge for the Paying Agent in Swedish version of the KIID can be obtained free of charge for the Village and Capital Swedish ver