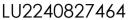
AZ EQUITY FOOD & AGRICULTURE



SHARE CLASS: AAZ FUND (ACC)

Unless otherwise stated, all data as of the end of March 2024

FUND OVERVIEW

The Fund aims to achieve capital appreciation by investing in a diversified portfolio of Fund Category equity and equity-related securities issued by companies mainly based in developed Fund Sub-Category markets, involved in the production or sale of products and services linked to the food Fund Launch Date and agriculture sector. Derivatives, ETFs and other UCIs might be used for tactical Share Class Launch Date reasons and hedging purposes. The Fund's base currency is EUR. The currency exposure Fund Base Currency is not systematically hedged.

GROWTH OF HYPOTHETICAL 1,000



basis of the Net Asset Value (NAV). The NAV is net of all fees, excluding only the commissions and costs incurred on the issue and redemption of units, or any taxes that may be levied. Past performance is not an indicator of current or future results.

HISTORICAL PERFORMANCE

2019	2020	2021	2022	2023	YTD
		14.53%	-9.41%	-7.30%	4.04%
 		 _	-		

The figures shown relate to past performance. Past performance is not a reliable indicator of current or future results and should not be the sole factor of consideration when selecting a product or strateav.

ROLLING PERIOD PERFORMANCE

1M	3M	6M	1Y	3Y	5Y
3.38%	4.04%	2.62%	-4.19%	-3.39%	

Share Class performance is calculated on the Net Asset Value (NAV) basis, with income reinvested, net of fees.

KEY RISKS

Emerging Market Risk: Risks associated with investing in emerging markets. Due to their political instability, the volatility of the exchange rate of their currencies, and the limited number of investment opportunities, the risk of these markets is greater than in countries considered as developed.


ESG Strategy Risk: Risks associated with investment policies that take an ESG approach. The use of ESG criteria can affect the performance of a Sub-fund, which may, therefore, differ from that of other Sub-funds with similar investment policies but which do not take ESG criteria into account.

Systematic Market Risk: Risk of circumstances such as an economic shock or political instability on the market in which the Fund invests causing a loss of value for all investments in the Fund.

For full disclosures on all key risks, please refer to the Key Investor Information Document (KID).



March 2024



PORTFOLIO MANAGERS & ADVISORS

Matteo Pagella (Luxembourg)

INTL FLAVORS & FRAGRANCES

CANADIAN PACIFIC KANSAS CITY

SYNTHETIC RISK & REWARD INDICATOR

3

Synthetic risk and reward indicator based on the

volatility of the share class of the previous 5

For more details, please refer to the Key Investor Information

5

6

TOP TEN HOLDINGS

COMPASS GROUP PLC

DSM-FIRMENICH AG

GEA GROUP AG

STARBUCKS CORP

ESG OVERVIEW

Max Entry Fees

Max Exit Fees

vears.

Document (KID).

Overall ESG Rating

Management Fees

Performance Fees

FEES AND CHARGES

SYMRISE AG

NESTLE SA-REG

WALMART INC

DANONE

ISIN

AUM

Bloomberg Ticker

NAV Frequency

Investor Type



AZEFAAE LX Equity

Retail

Dailv EUR 104 mln

6.3%

4.5%

4.4%

3.3%

3.1%

3.0%

3.0%

2.9%

2.9%

2.6%

2.00%

1 80%

0%

No

AZ EQUITY FOOD & AGRICULTURE

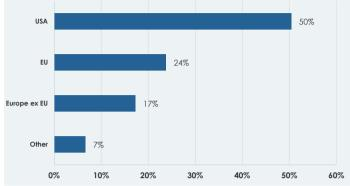


LU2240827464

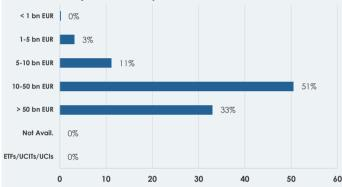
SHARE CLASS: AAZ FUND (ACC)

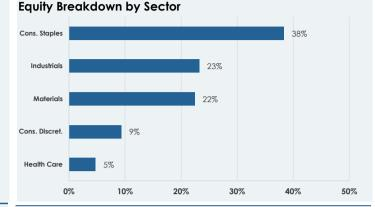
Unless otherwise stated, all data as of the end of March 2024

Breakdown by Country



Breakdown by Market Cap





Equity Style Box (% Weight)

box (/o weigin)							
Portfolio Date: 2/29/2024							
	Value	Blend	Growth				
Large	3	34	18				
Mid	7	24	6				
Small	0	5	1				

AVAILABLE SHARE CLASSES

ISIN	Class	Curr	Share	Max Entry Fees	Ongoing Charges	Max Exit Fees	Min Inv	Launch Date	Inv Type	Hedged
LU2240827464	ACC	EUR	AAZ FUND (ACC)	2.00%	3.98%	0%	1,500	02/02/2021	Retail	No
LU2240827548	ACC	EUR	BAZ FUND (ACC)	0%	3.97%	2.50%	1,500	02/02/2021	Retail	No
LU2240827621	ACC	USD	AAZ FUND USD (ACC)	2.00%	3.25%	0%	1,500	18/07/2023	Retail	No
LU2240827894	ACC	EUR	AINSTITUTIONAL EURO	2.00%	2.00%	0%	250,000	30/11/2020	Institutional	No
LU2240827977	ACC	USD	AINSTITUTIONAL USD	2.00%	1.98%	0%	250,000	17/07/2023	Institutional	No

Disclosure

This fund promotes environmental and/or social characteristics within the meaning of Article 8(1) of the SFDR Regulation, and is required to maintain an overall ESG rating of at least BBB at portfolio level. The ESG rating is based on MSCI ESG Research data and methodology. Legend: 4 green leaves = AAA; 3 green leaves = AA; 2 green leaves = A; 1 green leave = BBB; 1 grey leave = BB, B, CCC or rating not available.

The value of investment interests can fall as well as rise. Any capital invested may be at risk and you may not get back some or all of your original capital. The value of investments and any income is not guaranteed and can go down as well as up and may be affected by exchange rate fluctuations. This means that an investor may not get back the amount invested.

The source of sectoral classification used in Breakdown by Sector chart is the Bloomberg Industry Classification Systems (BICS).

This is a marketing document intended for informational and/or marketing purposes only, and is only intended for persons residing in jurisdictions where the relevant funds are authorised for distribution or where no such authorisation is required. This document is confidential and is only intended for use by the person(s) to whom it was delivered. This document regraduced (in whole or in part) nor may it be delivered, provided, sent, or in any other way made accessible to any other person without the prior written approval of Azimul Investments SA. As to bulkes otherwise stated, this document reflects the opinion of Azimul Investments SA. as to the date of issue. This document does not notify the requirements is a subject to a self were duration. Azimul Investments SA, as to subject to a self any currency, funds, products or financial instruments, to make any investment or to participate in any particular trading strategy in any jurisdiction where such an offer or solicitation would not be authorised, or to any ornit would be unlowful to make such an offer or invitation. Azimul Investments SA, as to such as no responsibility for the carcine soft the data, information made such and information. Contained in this document may come from third-party sources, either in whole or in part, and Azimul Investments, accuracy, and relevance, the information itself is provided without any guarantee of any kind. Azimul Investments SA, has toke never reasonable measure to ensure that this information meets the requirements or cellosate, accuracy and relevance, the information inset is provided without any guarantee of any kind. Azimul Investments SA has toke never reasonable measure to results. The value of you investment can decrease or increases. Any capital invested and you may not get back some ar all of your original capital. In addition, any performance of investments is and the indicator or current or future results. The value of you investment can decrease or increases or the case. Any capital invested any towes that