# **AZ BOND** RENMINBI FIXED INCOME



LU2238328228

SHARE CLASS: AINST EURO H (ACC)

Unless otherwise stated, all data as of the end of April 2024

#### **FUND OVERVIEW**

The Fund's investment objective is to achieve capital appreciation by mainly investing Fund Category in debt securities and money market instruments issued by the government, Fund Sub-Category supranational institutions and/or governmental authorities of China, and/or Chinese Fund Launch Date companies, with no restrictions on ratings or maturities, and denominated in offshore Share Class Launch Date Renminbi (CNH) or other currencies. The Fund's base currency is USD. The currency Fund Base Currency exposure is not hedged.

#### **KEY FACTS**

Fixed Income **Emerging Markets** 2020 2020 USD Share Class Currency **EUR** Management Style Active Domicile Luxembourg Fund Type **UCITS** LU2238328228 ISIN Bloomberg Ticker AZRFAEH LX Equity Investor Type Institutional **NAV Frequency** Daily EUR 27 mln AUM

# **PORTFOLIO MANAGERS & ADVISORS**

Kuan Weng Pang (Singapore) Massimo Guiati (Hong Kong)

TOP TEN HOLDINGS	
HONG KONG 3% 21-30/11/2026	9.0%
FORTUNE STAR 5.95% 20-19/10/2025	6.2%
CMB INTERNATIONA 1.75% 21-16/09/2026	6.2%
HAIDILAO INTERNA 2.15% 21-14/01/2026	6.1%
HONG KONG 2.8% 21-30/11/2024	5.7%
MEITUAN 2.125% 20-28/10/2025	5.5%
HSBC HOLDINGS PLC 3.4% 29/06/2027	4.7%
AGRICUL DEV BANK 2.85% 20-11/08/2025	4.7%
VANKE REAL ESTAT 3.45% 21-25/05/2024	4.5%
TCCL FINANCE LTD 3.4% 21-12/11/2024	3.3%

## **ESG OVERVIEW**

Overall ESG Rating



### FEES AND CHARGES

Max Entry Fees	2.00%
Management Fees	1.00%
Max Exit Fees	0%
Performance Fees	Yes

Document (KID).

Portfolio Yield To Maturity (USD)	6.18%
Portfolio Duration	1.95
Average Credit Rating	A-

# SYNTHETIC RISK & REWARD INDICATOR

Synthetic risk and reward indicator based on the volatility of the share class of the previous 5 years.

1	2	3	4	5	6	7	
For more details, please refer to the Key Investor Information							

### **GROWTH OF HYPOTHETICAL 1,000**



Performances are displayed in the reference currency of the unit class, and is calculated on the basis of the Net Asset Value (NAV). The NAV is net of all fees, excluding only the commissions and costs incurred on the issue and redemption of units, or any taxes that may be levied. Past performance is not an indicator of current or future results.

#### HISTORICAL PERFORMANCE

2019	2020	2021	2022	2023	YTD
	0.80%	3.32%	-13.76%	-4.00%	-1.17%

The figures shown relate to past performance. Past performance is not a reliable indicator of current FIXED INCOME METRICS or future results and should not be the sole factor of consideration when selecting a product or

### **ROLLING PERIOD PERFORMANCE**

	1M	3M	6M	1Y	3Y	5Y
-0	.67% -	-1.51%	4.15%	4.64% -	16.46%	

Share Class performance is calculated on the Net Asset Value (NAV) basis, with income reinvested, net of fees.

Currency Risk: Risks associated with with fluctuations in exchange rates having an impact on the value of the investment when the fund invests in other currencies.

CNH Risk: Risks associated with investing in debt instruments denominated in offshore renminbi. Investing in securities denominated in offshore renminbi (CNH) exposes the Subfund to a higher level of currency risk and liquidity risk, given that the external renminbi bond market is still in the development stage.

Credit Risk: Risks associated with issuers of debt securities, even those with a very high rating, may not be able to make payments to investors, or the fear associated with this risk may result in a decrease in the value of their debt securities.

For full disclosures on all key risks, please refer to the Key Investor Information Document (KID)

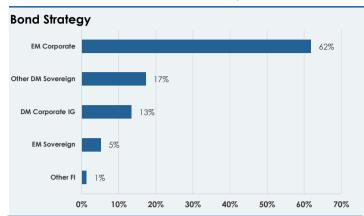
# **AZ BOND** RENMINBI FIXED INCOME

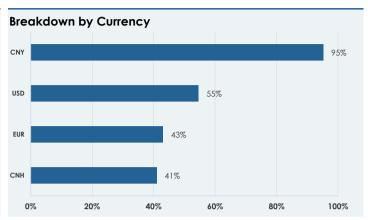


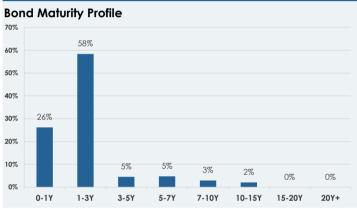
LU2238328228

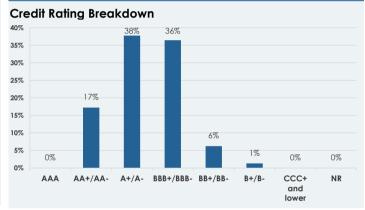
SHARE CLASS: AINST EURO H (ACC)

Unless otherwise stated, all data as of the end of April 2024









## AVAILABLE SHADE CLASSES

AVAILABLE SHARE CLASSES											
	ISIN	Class	Curr	Share	Max Entry Fees	Ongoing Charges	Max Exit Fees	Min Inv	Launch Date	Inv Type	Hedged
	LU2238327766	ACC	EUR	AAZ FUND (Euro	2.00%	2.92%	0%	1,500	11/12/2020	Retail	Yes
	LU2238327840	ACC	EUR	BAZ FUND (Euro	0%	2.92%	2.50%	1,500	11/12/2020	Retail	Yes
	LU2238327923	ACC	EUR	AAZ FUND (Euro	2.00%	2.91%	0%	1,500	11/12/2020	Retail	No
	LU2238328061	ACC	EUR	BAZ FUND (Euro	0%	2.92%	2.50%	1,500	11/12/2020	Retail	No
	LU2238328145	ACC	USD	AAZ FUND USD (ACC)	2.00%	2.28%	0%	1,500	19/07/2023	Retail	No
	LU2238328228	ACC	EUR	AINSTITUTIONAL EURO	2.00%	1.94%	0%	250,000	11/12/2020	Institutional	Yes
	LU2238328491	ACC	EUR	AINSTITUTIONAL EURO	2.00%	1.94%	0%	250,000	11/12/2020	Institutional	No
	LU2238328574	ACC	USD	AINSTITUTIONAL USD	2.00%	1.94%	0%	250,000	11/12/2020	Institutional	No

#### Disclosure

This fund does not promote environmental and/or social characteristics within the meaning of Article 8(1) or 9(1) of the SFDR Regulation. The ESG rating of the fund is reported for informative purposes only. Legend: 4 green leaves = AAA; 3 green leaves = AA; 2 green leaves = A; 1 green leave = BBB; 1 grey leave = BB, B, CCC or rating not available

The value of investment interests can fall as well as rise. Any capital invested may be at risk and you may not get back some or all of your original capital. The value of investments and any income is not guaranteed and can go down as well as up and may be affected by exchange rate fluctuations. This means that an investor may not get back the amount invested.

The label "Derivatives (non govbonds)" includes all the derivatives other than those with government bonds as underlying and those used for currency hedging purposes.

Notices

This is a marketing document intended for informational and/or marketing purposes only, and is only intended for persons residing in jurisdictions where the relevant funds are authorised for distribution or where no such authorisation is required. This document is confidential and is only intended for use by the person(s) to whom it was delivered. This document may not be reproduced (in whole or in part) nor may it be delivered, provided, sent, or in any other way made accessible to any other person without the prior written approval of Azimut Investments S.A. Unless otherwise stated, this document reflects the opinion of Azimut Investments S.A. as of the date of issue. This document does not constitute on offer or a solicitation would not be purhase, subscribe to, or sell any currency, funds, products or financial instruments, in to make any investment, or to particular trading strategy in any jurisdiction where such an offer or invitation. Azimut Investments S.A. assumes no responsibility for the correctness of the data, information and opinions contained in this document, and better or any onisconciacies or possible errors. The data and information and intended and information contained in this document may come from third-party sources, either in whole or in part, and Azimut Investments S.A. as to the enteron of the data and information. Therefore, while Azimut Investments S.A. has token every reasonable measure to ensure that this information meets the requirements of reliability, correctness, and relevance, the updates and/or corrections applied. This document may refer to the past performance of investments, Past performance is not an indicator of current or future results. The value of your investment on decrease or any experience of the securities, nor any toxes that may be levied. The tax freatment of any investment in the fund depends on your individual circumstances and may be subject to change in the future. Changes in exchange rates may cause increases or decreases in your return. Each in Luxembourg