AZ ALTERNATIVE COMMODITY

LU2238330398

SHARE CLASS: BAZ FUND H (ACC)

Unless otherwise stated, all data as of the end of March 2024

FUND OVERVIEW

The Fund's investment objective is to provide capital appreciation by investing mainly in financial derivatives on commodity indices. The residual component will be invested in debt securities and money market instruments issued by governments, supranational institutions or governmental authorities and/or companies mainly of developed countries. Derivatives, ETFs and UCIs are used for tactical and hedging purposes. The Fund's base currency is USD. The currency exposure is not hedged.

GROWTH OF HYPOTHETICAL 1,000 1,400



basis of the Net Asset Value (NAV). The NAV is net of all fees, excluding only the commissions and costs incurred on the issue and redemption of units, or any taxes that may be levied. Past performance is not an indicator of current or future results.

HISTORICAL PERFORMANCE

20	19	2020	2021	2022		2023	YTD
			13.91%	-3.22%	-	12.25%	-2.63%
 TI (*							

The figures shown relate to past performance. Past performance is not a reliable indicator of current or future results and should not be the sole factor of consideration when selecting a product or strateav.

ROLLING PERIOD PERFORMANCE

4.16% -2.63% -4.19% -8.81% -5.73%	1M	3M	6M	1Y	3Y	5Y
	4.16%	-2.63%	-4.19%	-8.81%	-5.73%	

Share Class performance is calculated on the Net Asset Value (NAV) basis, with income reinvested, net of fees

KEY RISKS

TRS Risk: Risks related to total return swaps (TRS). When the Fund enters into TRS on a net basis, both payment flows are offset and the Fund will only receive or pay, as the case may be, the net amount of the two payments. If the other party to a TRS defaults, in normal circumstances, the risk of loss is the net amount of the total return of the payments that the Fund is contractually entitled to receive.

Credit Risk: Risks associated with issuers of debt securities, even those with a very high rating, may not be able to make payments to investors, or the fear associated with this risk may result in a decrease in the value of their debt securities.

Commodity Risk: Risks associated with commodity prices being more volatile than those of other asset classes.

For full disclosures on all key risks, please refer to the Key Investor Information Document (KID).



KEY FACTS

Fund Category	Alternative
0,	
Fund Sub-Category	Commodity
Fund Launch Date	2020
Share Class Launch Date	2020
Fund Base Currency	USD
Share Class Currency	EUR
Management Style	Active
Domicile	Luxembourg
Fund Type	UCITS
ISIN	LU2238330398
Bloomberg Ticker	AZAACBF LX Equity
Investor Type	Retail
NAV Frequency	Daily
AUM	EUR 27 mln

PORTFOLIO MANAGERS & ADVISORS

Andrea Ciaccio (Singapore) Massimo Guiati (Hong Kong)

TOP TEN HOLDINGS

US TREASURY N/B 2.25% 19-30/04/2024	12.9%
US TREASURY N/B 3% 22-31/07/2024	12.1%
US TREASURY N/B 1.875% 22-28/02/2029	11.0%
ITALY BTPS 1.45% 18-15/05/2025	6.6%
ITALY BTPS 1.5% 15-01/06/2025	5.5%
BK OF CHN/MACAU 3.5% 17-20/04/2027	4.7%
AZ FD 1 ALTERNATIVE COMMODITY ALPHA AUC	4.4%
SPROTT PHYSICAL URANIUM TRUS	4.0%
GOLD BULLION SECURITIES LTD	3.5%
COSL SG CAPITAL 4.5% 15-30/07/2025	3.4%

Overall ESG Rating

DD

FEES AND CHARGES	
Max Entry Fees	1.00%
Management Fees	1.80%
Max Exit Fees	2.50%
Performance Fees	No

SYNTHETIC RISK & REWARD INDICATOR

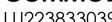
Synthetic risk and reward indicator based on the volatility of the share class of the previous 5 years.

1 2 3 4 5 6 7											
For more details, please refer to the Key Investor Information Document (KID),											

+ 352 26 63 81 1

March 2024

AZ ALTERNATIVE COMMODITY

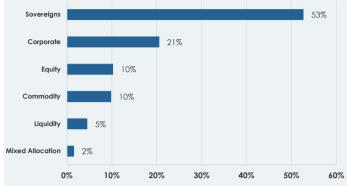


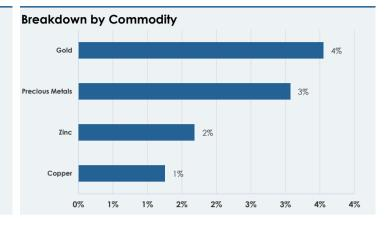
LU2238330398

SHARE CLASS: BAZ FUND H (ACC)

Unless otherwise stated, all data as of the end of March 2024

Cash Portfolio Breakdown





AVAILABLE SHARE CLASSES

ISIN	Class	Curr	Share	Max Entry Fees	Ongoing Charges	Max Exit Fees	Min Inv	Launch Date	Inv Type	Hedged
LU2238329978	ACC	EUR	AAZ FUND (ACC)	3.00%	3.99%	0%	1,500	11/12/2020	Retail	No
LU2238330042	ACC	EUR	BAZ FUND (ACC)	1.00%	3.99%	2.50%	1,500	11/12/2020	Retail	No
LU2238330125	ACC	EUR	AAZ FUND (ACC)	3.00%	3.99%	0%	1,500	15/12/2020	Retail	Yes
LU2238330398	ACC	EUR	BAZ FUND (ACC)	1.00%	4.01%	2.50%	1,500	25/01/2021	Retail	Yes
LU2238330471	ACC	USD	AAZ FUND USD (ACC)	3.00%	3.41%	0%	1,500	05/08/2021	Retail	No
LU2238330554	ACC	EUR	AINSTITUTIONAL EURO	2.00%	2.07%	0%	250,000	11/12/2020	Institutional	No
LU2238330638	ACC	EUR	AINSTITUTIONAL EURO	2.00%	2.12%	0%	250,000		Institutional	Yes
LU2238330711	ACC	USD	AINSTITUTIONAL USD	2.00%	2.12%	0%	250,000		Institutional	No

Disclosure

Notice

This fund does not promote environmental and/or social characteristics within the meaning of Article 8(1) or 9(1) of the SFDR Regulation. The ESG rating of the fund is reported for informative purposes only. Legend: 4 green leaves = AAA; 3 green leaves = AA; 2 green leaves = A; 1 green leave = BBB; 1 grey leave = BB, B, CCC or rating not available.

The value of investment interests can fall as well as rise. Any capital invested may be at risk and you may not get back some or all of your original capital. The value of investments and any income is not guaranteed and can go down as well as up and may be affected by exchange rate fluctuations. This means that an investor may not get back the amount invested

Notices This is a marketing document intended for informational and/or marketing purposes only, and is only intended for persons residing in jurisdictions where the relevant funds are authorised for distribution or where no such authorisation is required. This document is confidential and is only intended for use by the person(s) to whom it was delivered. This document may not be reproduced (in whole or in part) nor may it be delivered, provided, sent, or in any other way made accessible to any other person without the prior written approval of Azimut Investments S.A. Unless otherwise stated, this document relevant threating strategy in any jurisdiction where such an offer or constitute an offer nor a solicitation to person to whom it would be unlawful to make such an offer or invitation. Azimut Investments S.A. assumes no responsibility for the correctness of the data, information and opinions contained in this document, and therefore may not be held liable for any omissions, inaccuracies or possible errors. The data and information contained in this document may come from finit-party sources, either in whele or in part, and Azimut Investments S.A. has take nevely reasonable measure to ensure that this information meets the requirements of reliability, correctness, accuracy and relevance, the information itself is provided without any guarantee of any kind. Azimut Investments S.A. has take nevely reasonable measure to be ensure that this information must of reliability. Correctness, any carapital invested may be at risk, and you may not get back some or all of your original capital. In addition, any performance of investment any performance is not an indicator or current of future equiversments or excharged upon the issuance and regretaries in your return. Each investor must make his/her own independent decision regarding any securities or nour any toxics that one applied. This document may returned the fuel dependent or any trimsetiment in the fund depends on your individual currunt noces and may be subject t

