

# Union Bancaire Privée

ISIN: LU2051741416 (IC - Share USD)

# UBAM - GLOBAL HIGH YIELD SOLUTION EXTENDED DURATION

### Monthly Institutional Factsheet | 30.11.2022

Marketing communication for Professional Investors in Switzerland or Professional Investors as defined by the relevant laws, Fund classification under the Sustainable Financial Disclosure Regulation (SFDR): Article 8

## PERFORMANCE & KEY METRICS

PERFORMANCE

Fund

November 2022 6.07%

YTD -8.96%

1Y -7.36%

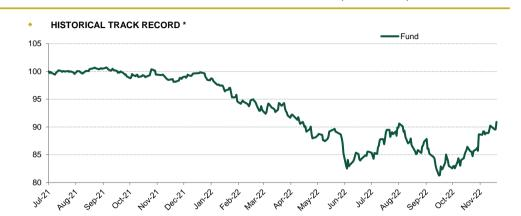
3Y 
5Y 
10Y 
Since inception\* -9.10%

2021 
2020 
2019 -

\*Inception date : 12.07.2021

IC-Share class (LU2051741416, UGSEICU LX), net of fees

Past performance is not a guide to current or future results. See the disclaimer at the end of this document.



\* rebased at 100 Source: UBP; data as at 30.11.2022

Source: UBP; data as at 30.11.2022

Fund

AAA

BB-

1.4

5.6

31

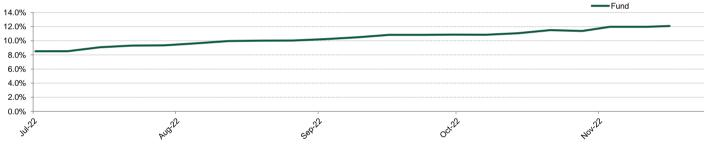
48.9

175.0

6.6

NAV: 90.90 USD

## 1 YEAR-ROLLING VOLATILITY



# **KEY METRICS**

	Fund
Modified duration, in years	4.4
Yield, in %*	10.0
High yield exposure, in %	111.4
US HY exposure, in %	72.3
Euro HY exposure, in %	39.0
Credit spread, in bps	455
Size, in M USD	135
Volatility (260 days), in %	12.3

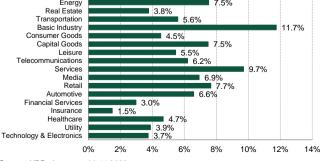
Spread	+	12-mor	nth expecte	ed roll-a	lown -	+ //	nte	res	t rate	yield.	

Source: Bloomberg, UBP; data as at 30.11.2022

The CDS exposure neutral point: 100% high yield spread exposure with 67% US high yield CDS Index and 33% European high yield CDS Index.

## PORTFOLIO BREAKDOWN

#### 



# REGION BREAKDOWN OF THE CDS INDICES \*

Average rating (bond portfolio)

Time to maturity (bond portfolio), in years

Time to maturity (CDS index), in years

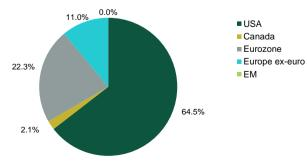
Number of HY constituents (CDS index)

Number of holdings (bond portfolio)

Top 10 holdings (bond portfolio), %

Average rating (CDS index)

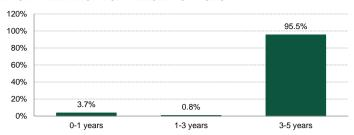
Average coupon, in %



Source: UBP; data as at 30.11.2022

<sup>\*</sup>The CDS exposure neutral point: 100% high yield spread exposure with 67% US high yield CDS Index and 33% European high yield CDS Index.

# MATURITY BREAKDOWN OF THE BOND PORTFOLIO



Source: UBP; data as at 30.11.2022

# TOP 10 HOLDINGS OF THE BOND PORTFOLIO\*

Name	Weight	Coupon	Currency	Maturity
UNITED STATES TREASURY	5.34%	0.38%	USD	30/09/2027
UNITED STATES TREASURY	5.26%	1.50%	USD	31/01/2027
UNITED STATES TREASURY	5.16%	0.50%	USD	30/06/2027
UNITED STATES TREASURY	5.07%	0.50%	USD	31/08/2027
UNITED STATES TREASURY	5.05%	0.38%	USD	31/07/2027
UNITED STATES TREASURY	4.81%	2.00%	USD	15/11/2026
UNITED STATES TREASURY	4.65%	1.13%	USD	31/10/2026
UNITED STATES TREASURY	4.63%	1.13%	USD	28/02/2027
UNITED STATES TREASURY	4.53%	2.25%	USD	15/02/2027
UNITED STATES TREASURY	4.41%	0.50%	USD	31/10/2027

48.9%

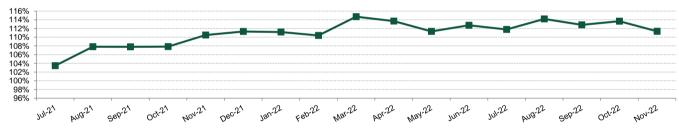
\*Only bonds, not including High Yield CDS indices Source: UBP; data as at 30.11.2022

# HISTORICAL ANALYSIS

PORTFOLIO DATA							
	Nov-22	Oct-22	Sep-22	Aug-22	Jul-22	Jun-22	May-22
Yield	10.0%	11.7%	12.5%	11.1%	9.3%	11.1%	9.2%
Modified Duration	4.4	4.0	3.9	4.0	4.0	4.1	4.4

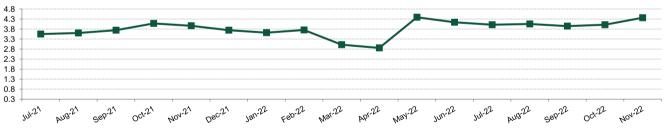
# • CREDIT EXPOSURE

Total



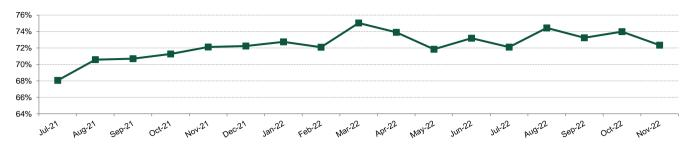
Source: UBP; data as at 30.11.2022

# INTEREST RATE EXPOSURE



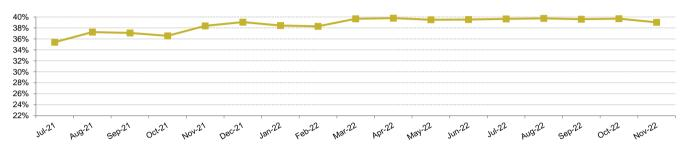
Source: UBP; data as at 30.11.2022

## US HIGH YIELD EXPOSURE



Source: UBP; data as at 30.11.2022

## • EUROPE HIGH YIELD EXPOSURE



Source: UBP; data as at 30.11.2022

# **ESG SECTION**

	Fund	
ESG Quality Score	6.1	
Environmental	6.0	
Social	7.8	
Governance	5.9	
ESG Rating	Α	

Source: @2022 MSCI ESG Research LLC – Reproduced by permission; data as at 30.11.2022 ESG Quality Score /10

	Fund	
Weight Average Carbon Intensity*	2.0	
Weighted Average Carbon Intensity Coverage	10.2%	
Weight Average GHG Intensity**	271.0	
Weighted Average GHG Intensity Coverage	86.8%	

Source: @2022 MSCI ESG Research LLC - Reproduced by permission; data as at 30.11.2022

\*(tons CO2e/\$M Sales) - Corporate issuers

\*\*(tons CO2e/\$M GDP) - Sovereign issuers

Source: @2022 MSCI ESG Research LLC – Reproduced by permission; data as at 30.11.2022

Although UBP SA's information providers, including without limitation, MSCI ESG Research LLC and its affiliates (the "ESG Parties"), obtain information from sources they consider reliable, none of the ESG Parties warrants or guarantees the originality, accuracy and/or completeness of any data herein. None of the ESG Parties makes any express or implied warranties of any kind, and the ESG Parties hereby expressly disclaim all warranties of merchantability and fitness for a particular purpose, with respect to any data herein. None of the ESG Parties shall have any liability for any errors or omissions in connection with any data herein. Further, without limiting any of the foregoing, in no event shall any of the ESG Parties have any liability for any direct, indirect, special, punitive, consequential or any other damages (including lost profits) even if notified of the possibility of such damages.

## ESG Rating

The ESG Rating is derived from ESG Quality Score. The score is mapped to a seven-letter scale: best (AAA) to worst (CCC). The ESG Quality Score is mapped to a Letter Rating as follows: [8.6,10] -> AAA; [7.1, 8.6] -> AAA; [5.7, 7.1] -> A; [4.3, 5.7] -> BBB; [2.9, 4.3] -> BB; [1.4, 2.9] -> B, [0; 1.4] -> CCC.

#### ESG Quality Score

The ESG Quality Score represents either the ESG Ratings Final Industry-Adjusted Score or Government Adjusted ESG Score of the issuer. ESG Ratings indicate how well an issuer manages its most material ESG risks relative to sector peers. Government Ratings indicates overall environmental, social, and governance (ESG) performance of a region. While the three underlying scores (Environmental, Social, Governance) are absolute scores, the ESG Quality Score is relative to industry/regional peers and thus cannot be easily deducted from the three underlying scores. The net exposure of ESG rating positive trend, ESG rating negative trend and ESG tail risk (specifically holdings with CCC and B ESG Ratings) are applied as a multiplier to the weighted average score to calculate the ESG Quality Score.

## • Environmental Score

The ESG Environmental Score represents either the Intangible Value Assessment (IVA) Environmental Pillar Score or Government Rating Environmental Pillar Score of the issuer. The score indicates how well an issuer manages its environmental issues. Score ranges from 0-10. The Environmental Pillar Score represents the weighted average of all Key Issues that fall under the Environment Pillar.

#### Social Score

The ESG Social Score represents either the Intangible Value Assessment (IVA) Social Pillar Score or Government Rating Social Pillar Score of the issuer. The score indicates how well an issuer manages its social issues. Score ranges from 0-10. The Social Pillar Score represents the weighted average of all Key Issues that fall under the Social Pillar.

## Governance Score

The ESG Governance Score represents either the Intangible Value Assessment (IVA) Governance Pillar Score or Government Rating Governance Pillar Score of the issuer. The score indicates how well an issuer manages its governance issues. Score ranges from 0-10. The Governance Pillar Score represents the weighted average of all Key Issues that fall under the Governance Pillar.

#### GENERAL INFORMATION

Name	UBAM - Global High Yield Solution Extended Duration	Applicable Management fee <sup>1</sup>	AC EUR: 0.50% IC EUR: 0.35% UC EUR: 0.35%
Legal form	Sub-fund of UBAM, Luxembourg Domiciled SICAV, UCITS	Registered Countries <sup>2</sup>	AT, CH, DE, DK, ES, FI, FR, IT, LU, NL, NO, PT, SE, UK, SG,
Base Currency	USD	ISIN	AC EUR: LU2051734718 IC EUR: LU2051741416 UC EUR: LU2051746720
Currency Hedged Share Classes	AUD, CHF, CNH, EUR, GBP, HKD, ILS, NOK, SEK, SGD	Bloomberg Ticker	AC EUR: UGSEACU LX IC EUR: UGSEICU LX
Cut-off time	13:00 (LU time)	Investment Manager	Union Bancaire Privée, UBP SA
Inception date	12/07/2021	Depositary Bank	BNP Paribas S.A. Luxembourg Branch
Minimum Investment	None	Administrator	CACEIS Bank, Luxembourg Branch
Liquidity	Daily		

<sup>1</sup> Main share classes mentioned. Other share classes are available. I: Institutional share class. U: RDR compliant share class. C: Capitalisation share class

## DISCLAIMER

This is a marketing document and is intended for informational and/or marketing purposes only. It is intended to be used only by the person(s) to whom it was delivered. It may not be reproduced (in whole or in part) or delivered, given, sent or in any other versors without the prior with the prior without the prior with the p

## This content is being made available in the following countries:

Switzerland: UBP is authorised and regulated in Switzerland by the Swiss Financial Market Supervisory Authority (FINMA). The head office is Union Bancaire Privée, UBP SA, 96-98 rue du Rhône, P.O. Box 1320, 1211 Geneva 1, Switzerland.

United Kingdom: UBP is authorised in the United Kingdom by the Prudential Regulation Authority (PRA) and is subject to regulation by the Financial Conduct Authority (FCA) and limited regulation by the PRA

ce: Sales and distribution are carried out by Union Bancaire Gestion Institutionnelle (France) SAS, a management company licensed by the French Autorité des Marchés Financiers, - licence n° AMF GP98041; 116, av. des Champs Elysées I 75008 Paris, ce T +33 1 75 77 80 80 Fax +33 1 44 50 16 19 <a href="https://www.ubpamfrance.com">www.ubpamfrance.com</a>

Luxembourg: through UBP Asset Management (Europe) S.A., a Management Company authorised under Chapter 15 of the Law of 17 December 2010 relating toundertakings for collective investment (the "2010 Law") and an Alternative Investment Fund Manager authorised under the Law of 12 July 2013 (the "AIFM Law"), which manages undertakings for collective investment subject to Part I of the 2010 law and other types of funds which qualify as alternative investment funds. 287-289, route d'Arlon P.O. Box 79 1150 Luxembourg 1 + 2352 228 007-1 F + 3552 280 007-1 F + 3552 28

Hong Kong: UBP Asset Management Asia Limited (CE No.: AOB278) is licensed with the Securities and Futures Commission to carry on Type 1 – Dealing in Securities, Type 4 – Advising on Securities and Type 9 – Asset Management regulated activities. The document is intended only for Institutional or Corporate Professional Investor and not for public distribution. The contents of this document new not been reviewed by the Securities and Futures Commission in Hong Kong. Investment involves risks, Pat performance is not indicative of future performance. Investors should refer to the fund prospectus for further details, including the product features and risk factors. The document is intended only for Institutional Professional Investor and not for public distribution. The contents of this document and any attachments/links contained in this document are for general information only and are not advice. The information does not take into account your specific investment objectives, financial situation and investment needs and is not designed as a substitute for professional advice. You should seek independent professional advice regarding the suitability of an investment product, taking into account your specific investment objectives, financial situation and investment each before making an investment. The contents of this document and any attachments/links contained in this document have been prepared in good faith. UBP Asset Management Asia Limited (UBP AM Asia) and all of its affiliates accept no liability for any errors or omissions. Please note that the information may also have become outdated since its publication. UBP AM Asia makes no representation that such information is accurate, reliable or complete. In particular, any information sourced from third parties is not necessarily endorsed by UBP AM Asia, and UBP AM Asia has not checked the accuracy or completeness of such third-party information.

Singapore: This document is intended only for accredited investors and institutional investors as defined under the Securities and Futues Act (Cap. 289 of Singapore) ("SFA"). Persons other than accredited investors or institutional investors (as defined in the Singapore: This document is intended only for accreented investions and institutional investors as defined under the Securities and Futures Act (Cap. 289 of Singapore) (SFA). Persons owner man accreented investors or institutional investors as defined in the fixed promoting the intended receipted for the intended receipted for sold accument and must not act upon or rely upon or any of the information in this document. The financial products or services to which this material relates will only be made available to clients who are accredited investors or institutional investors under the SFA. This document has not been registered as a prospectus with the MAS. Accordingly, this document and any other document or material in connection with the offer or sale, or invitation for subscription or purchase, whether directly or indirectly, to persons in Singapore with the offer or sale, or invitation for subscription or purchase, whether directly or indirectly, to persons in Singapore with the original investors under Section 274 or 304 of the Securities and Futures Act (Cap. 289) of Singapore ("SFA,") (iii) or televant persons pursuant to Section 275 (14) or 305(1), or any person pursuant to Section 275 (14) or 305(2) of the SFA, and in accordance with the conditions specified in Section 275 or 305 of the SFA, or (iii) otherwise pursuant to, and in accordance with the conditions of, any other applicable provision of the SFA. This advertisement has not been reviewed by the Monetary Authority of Singapore

Any subscriptions not based on the funds' latest prospectuses, KIIDs, annual or semi-annual reports or other relevant legal documents (the "Funds' Legal Documents") shall not be acceptable. The Funds' Legal Documents may be obtained free of charge from Union Bancaire Privée, UBP SA, 96-98 rue du Rhône, P.O. Box 1320, 1211 Geneva 1, Switzerland (UBP), from UBP Asset Management (Europe) S.A., 287–289 route d'Arlon, 1150 Luxembourg, Grand Duchy of Luxembourg, and from Union Bancaire Gestion Institutionnelle (France) SAS, 116 avenue des Champs-Elysées, 75008 Paris, France. The English version of the prospectus of the Fund as well as a summary of investor rights associated with an investment in the Fund are available on <a href="https://www.ubp.com">www.ubp.com</a>. The funds' management company may decide to terminate or cause to terminate the arrangements made for inarketing of its collect tive investment undertakings in accordance with Article 93a of Directive 2009/65/EC. The Swiss representative and paying ager of the foreign funds mentioned herein is UBP. The Funds' Legal Documents may be obtained free of charge from UBP, as indicated above.

<sup>&</sup>lt;sup>2</sup> We remind you that depending on the country, certain share classes may or may not be registered. Please inform yourself about them before any subscription. Subscriptions to shares of the Fund can only be made on the basis of the current Key Investor Information Document (KIID), the full prospectus of the Fund, accompanied by the latest available audited annual report and the latest semi-annual report, if published thereafter and available from the fund's headquarters, the general distributor (Union Bancaire Privée, UBP SA, Geneva), or from the local representative for their country